YOULDEN CRICKETER'S ALMANAC 2015-16



A STATISTICAL REVIEW OF YOULDEN PARKVILLE C.C. FOR THE SEASON 2015-16

FOREWORD

After the successful 2014-15 season where both the 1st and 2nd X1's made Grand Finals, expectations for the 2015-16 season were high. Some aggressive recruiting helped offset the loss of some key personal from last year's campaign and also allowed the Club to field a 5th X1 for the first time in its history. All senior X1's won at least as many games as they lost with the 3rd X1 finishing top of the ladder before unfortunately bowing out in the semi-final. The 1st and 2nd X1's both finished 2nd on the ladder and were both unfortunately beaten Grand Finalists. Under the leadership of first time captain Matt Perkins, the 4th X1 finished 3rd on the ladder before destroying the opposition in three successive finals to claim the Clubs first senior flag since 2011-12! Four teams in the finals was the most of any club in the MCA. We were the only club to have three grand finalists!

The Powerful Owls program continued to build on their success from the previous year to again feature in the finals. The Club once again fielded 10 junior teams for the season. The Club fielded its first "A" Grade junior team in any Junior age level. That under 12 team were narrowly defeated in the semi-finals. The Under 12D team won the premiership after a dominate season, and the Under 16C team lost on the last ball of the Grand Final after sitting bottom of the ladder at the half way point of the season. The breeding ground for the junior teams, the In2Cricket program for 5 to 8 year olds, moved to Wednesday nights this season and possible as a result of this had a significant drop off in numbers. Overall there were about 130 (down from about 140 last year) juniors involved in the Powerful Owls program, which is a great sign for the future of the Club. The interaction between the Junior and Senior sections of the Club continues to get better and suggests a great future lies ahead!

There were 106 senior players who strutted their stuff for YPs (up from 83 from last season) and all of them are featured in this almanac. We had 35 players who made their YPCC debuts this season, including another 7 more from the junior program (Alex Avraam, James Blay, Henry Grist, Tyler McGregor, Eamon Pizzey, Alex Rusjan and Akshat Sehgal), making it 20 in the last three seasons. We also had 5 visitors from overseas (Charles Jones, Alex Kayser, Jason Matthews, Kyle Mitchell, and Sam Noss) who all contributed greatly to the Club. Some of the new players moved on immediately, however 24 of them played 4 games or more. Hopefully those remaining in Australia come back and build on this next year.

Individual highlights were regular occurrences throughout the course of the season. Ashley Medell completed a unique treble in the 3rd X1 for the season with a hundred in round 2 before taking a 5 wicket haul, which included a hatrick, in round 19! Alex Rusjan also took a hatrick on his way to 6 wickets in the 4th X1 in round 14, before taking another 5 wicket haul in the 3rd X1 in round 17. Waddington Mwayenga returned to the Club and racked up an incredible 48 wickets for the season, including 4 five wicket hauls, two of which were in the finals. Brother of Boom, Kyle Mitchell, had it all over eventual premiers Flemington Colts picking up 5 wicket hauls in both the games he played against them. Jason Matthews, Nicholas Demelis, David Pizzey and Kavithrna Silva all tonned up at different stages of the season while Irfan Azam and Tyler McGregor both took 5 wicket hauls during the season. Finally, after 29 seasons at YPCC, Anthony Steward played his 301st game for the club, which equalled Brian O'Reilly's record for the most games for YPCC. That 301st game also happened to be the 4th X1 Grand Final which gave Fooey his first flag at YPCC! Congratulations Fooey!

Despite some health issues, president Paul Sinclair again led the Committee with aplomb. He was well supported by the Committee as we continue to push to sure-up our future both on and off the field. Unfortunately the experiment with David Alleyne as senior coach did not work out due to a change in family circumstances. Luckily the YPCC is blessed with some great senior players who lead the way at senior training sessions. Particular thanks needs to go to Elliott Miller and Charles Jones who went above and beyond to keep training sessions ticking along nicely.

There are so many more stories to come out of 2015-16, so read on to refresh your memory. - Barney

<u>YOULDEN RISING STAR – Syed Rohail Akhtar</u> <u>The Justin J. O'Connor Memorial Trophy</u>

This is a trophy to uphold youthful exuberance and talent, and at the same time pay our respects to an old friend who was taken from us so young. On the advice of newly appointed Junior Co-ordinator Wayne Schultz, Ray Ray joined the Club at the start of the season after playing the last five seasons on hard wickets at South Morang. The only X1 he didn't play in was the first X1 and he racked up a handy 343 runs at 22.87 and took a very tidy 23 wickets at 12.90. After playing in the 4th X1 pretty much exclusively as a batsman before the finals, Ray Ray toyed with the opposition batsmen in the finals taking 12 wickets across the 3 games. He was awarded the Man of The Match in the winning 4th X1 Grand Final team. Ray Ray continues the fine calibre of young player to win this award. Hopefully a long a successful playing career at YPCC is ahead of him.



<u>BEST CLUBPERSON – Elliott Miller</u> <u>The Tom Harrington Memorial Trophy</u>

After taking out the JOC and the Coaches award last year Elliott Miller has backed it up with another great season at the Club and has taken out this season's Best Clubman Award. When appointed club coach David Alleyne was unable to fulfil his commitments a couple of months into the season, Funky stepped up in a big way to become the de facto coach for the remainder of the season. The energy and structure that he provided at training provided all those that attended a great environment to develop their skills. All his efforts are recognised with this award. Well done Funky, thanks for all your efforts. Well deserved.



<u>CLUB CHAMPION – 590 POINTS</u> <u>The George Moloney Jnr. Trophy</u> <u>Waddington Mwayenga</u>



Returning to YP after a season plying his trade in the subbies, Waddy has taken out his first Club Champion trophy after five top five finishes (including two runners up placings) in his six previous seasons at the club. During the home and away season Waddy racked up 198 runs, took 33 wickets, took 6 catches and affected 2 run outs. Of course he didn't stop there taking a further 15 wickets during the finals series to be the leading wicket taker in MCA A Grade with 48 wickets! His match haul of 9-79 in the semi-final against South Yarra almost single handedly sent the 1st X1 into the Grand Final! Evergreen veteran Andy Skate took out 2nd place 113 points back, whilst second X1 skipper Nicholas Demelis rounded out the top three a solitary point further back. Congratulations Waddy.

BATTING AND BOWLING WINNERS

<u>FIR</u>	<u>ST ELEVEN</u>				
Brian O'Reilly Trophy	Batting	Jason Matthews	34.31		
Max Nicholls Trophy	Bowling	Bowling Waddington Mwayeng			
	C	0 7 0			
SECO	OND ELEVEN	[
Armstrong Biggs & Co. Trophy	Batting	Nicholas Demelis	37.00		
John Wood Memorial Trophy	Bowling	Kyle Mitchell	10.76		
	C C	2			
THI	RD ELEVEN				
Bob Gration Snr. Trophy	Batting	John G. Pearce	16.46		
Ken Spargo Trophy	Bowling	Max Diciero	11.80		
	C				
FOU	RTH ELEVEN	I			
George Moloney Snr. Trophy	Batting	Sam Noss	48.80		
Steven Carroll Trophy	Bowling	Tyler McGregor	11.73		
1.2	C				
FIF	<u> TH ELEVEN</u>				
Gavin Down Snr. Trophy	Batting	David S Pizzey	30.85		
Michael Stringer Trophy	Bowling	Kavirathna Silva	16.72		
	5				

<u>The JOHN T. RACKSTRAW MEDAL</u> <u>Voted by the Players for the Players</u> <u>Waddington Mwayenga – 174 votes</u>

Waddy has once again been awarded the John T. Rackstraw Medal as the Club's most valuable player as voted by his teammates. Whilst Waddy may have won his first Club Champion award this season, he has been very efficient at collecting "Jacks" with this year's award his fourth! Waddy polled in ten of the eleven games he played in where votes were awarded. Waddy won by a 34 votes from Andy Skate and a further 9 from equal club games record holder Anthony Steward. Congratulations Waddy.



CLUB CHAMPIONSHIP STANDINGS - SEASON 2015-16

				Last					Last
Rank	Player	Matches	Points	Season	Rank	Player	Matches	Points	Season
1	Mwayenga, Waddington	12	590	re	54	Bonaddio, Patrick	16	100	43
2	Skate, Andrew N	14	477	12	55	Newing, Shaun	5	95	30
3	Demelis, Nicholas	15	476	16	56	Ross, Angus	14	89	67
4	Matthews, Jason	9	453		57	Perkins, Jack	14	88	73
5	Steward, Anthony J	19	427	47	58	Van Gerrevink, Aden	12	82	53
6	Miller, Elliott	12	403	7	59	Daniell, Wayne	6	80	6
7	Stringer, Michael A	11	402	20	60	Sehgal, Akshat	10	76	
8	Perkins, Matthew J	18	369	48	61	Sadler, John	10	75	52
9	Pearce, John G	17	361	5	62	Chapman, Albert	18	73	62
10	Dewey, Derek J	12	349	28	63	Noss, Sam	8	69	
11	Carey, Beau	8	342		64	Khan, Muneeb	4	64	re
12	Smith, Evan	11	338		65	Dexter, Oliver	5	60	35
13	Silva, Kavirathna D	16	337	29	66	Pizzey, Eamon	11	57	
14	Proud, Blake	16	335	9	67	Pemmaraju, Saicharan	12	55	81
15	Pizzey, David S	19	313	8	68	Vance, Shaun D	2	49	57
16	Mitchell, Kyle	13	295		69	Schultz, Wayne	4	42	
17	Azam, Irfan	12	290	4	70	Anderson, Corey B	3	41	40
18	Kayser, Alex	16	287		71	Thomas, Eugene	5	40	64
19	Akhtar, Syed Rohail	15	278		72	La Fontaine, Luke A	2	38	re
20	Herbert, Stuart G	18	262	23	73	Abbas, Haider	6	34	
21	Phelps, Rohan J	17	260	22	74	Banova, Dean	5	34	
22	Burley, David L	13	258	25	75	Ali, Amsan	1	34	
23	Phillips, Andrew H	14	257	44	76	Magee, Thomas	2	34	
24	Jones, Charles	12	252		77	Markwell, Clinton J	2	34	re
25	Heddle, David	11	242	14	78	Mott, Daniel	2	34	76
26	Watson, Tom R	8	233	0.4	79	Chitale, Varun	2	33	
27	Medell, Ashley	12	229	34	80	Cairnes, Cameron J	4	30	re
28	van Run, Matthew W	14	212	69	81	Haddock, Tahj	3	29	74
29	Kabier, Tabark	13	201	19	82	Avraam, Alex	5	28	
30	Rusjan, Alexander	15	201		83	Obeysekera, Eranga C	5	28	
31 32	Kiran, Jai	17	190	20	84 85	Grist, Peter	3 1	22	re
32	Cairnes, Colin M	15	188	26		Paulett, Andy R	1	17	re
33	Nandury, Subramanyam	15	184	39 49	86 87	Sinclair, Paul G	1	17 14	32
34	Douglas, James	9	178	49	88	Merrigan, Matthew J	•		re 24
35	Ali, Shayan Hanrahan, Daniel	9 14	177 174		89	Dwyer, Rohan M Nanayakkara, Dinusha S	4 2	13 13	24 51
30		14	174	13	90	-	2 7	13	54
38	Leeder, Mark T	5		36	90	Ross, John			
30	Mott, William	5 15	165 161	30	91	Nardino, Benson J	2 1	10 9	re
40	McGregor, Tyler			56	92	Ahsan, Ayeed	•		r0
40	Sagoe-Crentsil, Matthew Williams, Dave	13 9	151 136	56 65	93	Blake, David A Mackay, Chris K	1 2	5 5	re 50
41	Paevere, Jasper	9 15	136	65 59	94	Poyner, Jarryd	2	э 4	50
42	Williams, Lachy	15	134	59 21	95	Holt, Peter T	2	4 4.2	42
43	Cairnes, Akira	12	133	46	90	Mitchell, Liam S	2	4.2 3.2	42 re
44	Corrigan, John R	12	127	re	98	Drysdale, Chris	2 1	3.2 2.4	16
43	Campbell, Finn	6	122	16	99	Banova, Greg	2	2.4 1.8	
40	Diciero, Max	6 13	121	17	100	Barker, Ashley	2 1	0	
47	Watson, Matthew	5	120	17	100	Avraam, Archie	1	0	
40	Diciero, George	5	114	27	101	Jones, Owen B	0	0	68
49 50	Shepherd, Darcy	6	114	72	102	Blay, James	2	0	00
51	Crimmins, Sam B	6	109	re	103	Tucker, Adam	<u>د</u> 1	0	re
52	Yang, Alan	15	109	10	104	Grist, Henry	1	0	10
53	Jackson, David A	11	103	54	105	Ryan, Ziggy	1	0	83
			100	07	107	McCartney, Jessie	1	0	2

The TOP 30 in the JOHN T. RACKSTRAW MEDAL

1 2 3 4 5 6 7 8 9 10	Mwayenga, Waddington Skate, Andrew N Steward, Anthony J Pizzey, David S Demelis, Nicholas Akhtar, Syed Rohail Matthews, Jason Silva, K Herbert, Stuart G Pearce, John G	174 140 131 110 96 87 87 85 83 83 83	16 17 18 19 20 21 22 23 24 25 26	Leeder, Mark T Medell, Ashley McGregor, Tyler Smith, Evan Phelps, Rohan J Ali, Shayan Carey, Beau van Run, Matthew W Mitchell, Kyle Proud, Blake	69 66 63 61 59 58 57 56 56 56
-				, ,	

CRITERIA USED FOR THE CLUB CHAMPION

It's based on a points system as follows:-

- 1. One point for each run scored.
- 2. Fourteen points for an unassisted wicket, eg. Bowled, LBW, Caught and Bowled, Hit wicket.
- 3. Seven points for an assisted wicket, eg. Caught, Stumped, Run Out. In the case of an assisted wicket, seven points each goes to both the bowler and the fielder involved.
- 4. Fourteen points for a direct hit for a run out which is essentially an unassisted wicket.

NB: as the 2nd, 3rd, 4th & 5th XI were scheduled for more matches, a factor of 0.80 was applied to the Seconds and

0.60 was applied to any points (and Ryder votes) earned in the Threes, Fours and Fives.

The Club Champion voting does not include the finals but only up until the end of the home and away games. If all five teams make the finals, then this would be included in the Club Champion voting. In this case it would also depend on whether five sides played in the Grand Finals on whether the votes in that game would be included also.

CLUB BROWNLOWS - RYDER AWARDS

FOR BEST PLAYER IN EACH OF THE FOUR ELEVENS

All players give votes (3, 2 and 1) at the completion of each game (can't vote for themselves). Like the Brownlow Medal, votes are given only for the home and away games.

1ST ELEVEN

2ND ELEVEN

3RD ELEVEN

<u>4TH ELEVEN</u>

5TH ELEVEN

Waddington Mwayenga 230 votes Andrew Skate 176 votes

John Pearce 113 votes Anthony Steward 211 votes David Pizzey 173 votes











RYDER AWARDS – Vote Breakdown

1st X1 Ryder Votes

3rd X1 Ryder Votes

4th X1 Ryder Votes

5th X1 Ryder Votes

Mwayenga, Waddington	230
Matthews, Jason	105
Stringer, Michael A	96
Miller, Elliott	80
Smith, Evan	80
Azam, Irfan	64
Carey, Beau	64
Jones, Charles	35
Mott, William	28
Williams, Lachy	28
Heddle, David	25
Dewey, Derek J	19
Mitchell, Kyle	3

2nd X1 Ryder Votes

Skate, Andrew N	176
Demelis, Nicholas	135
Phillips, Andrew H	100
Mitchell, Kyle	95
Burley, David L	74
Proud, Blake	65
Ali, Shayan	64
Kayser, Alex	54
Watson, Tom	43
Kabier, Tabark	42
Mott, William	30
Campbell, Finn	25
Magee, Thomas	17
Diciero, George	16
Leeder, Mark T	16
Akhtar, Syed Rohail	10
Daniell, Wayne	6
Dexter, Oliver	6
Medell, Ashley	5
Kiran, Jai	4
Cairnes, Akira	3
Diciero, Max	2
Heddle, David	2

Pearce, John G	113
Medell, Ashley	89
Cairnes, Colin M	75
Diciero, Max	69
Rusjan, Alexander	69
Hanrahan, Daniel	55
Watson, Tom	53
Vance, Shaun	41
Akhtar, Syed Rohail	39
Cairnes, Akira	38
Crimmins, Sam	36
Kayser, Alex	36
Phelps, Rohan J	35
Sagoe-Crentsil, Matthew	33
Leeder, Mark T	31
Paevere, Jasper	31
van Run, Matthew W	31
Newing, Shaun	30
Kiran, Jai	24
Kabier, Tabark	20
Mott, Daniel	19
Daniell, Wayne	16
Schultz, Wayne	13
Ali, Shayan	12
Shepherd, Darcy	12
Watson, Matthew	12
Paulett, Andrew	10
Chitale, Varun	9
Bonaddio, Patrick	8
Burley, David L	7
Proud, Blake	5
Merrigan, Matthew	3

Steward, Anthony J
Akhtar, Syed Rohail
Perkins, Matthew J
Herbert, Stuart G
McGregor, Tyler
van Run, Matthew W
Rusjan, Alexander
Noss, Sam
Leeder, Mark T
Douglass, James
Khan, Muneeb
Shepherd, Darcy
Williams, David
Newing, Shaun
Silva, K
Paevere, Jasper
Van Gerrevink, Aden
Perkins, Jack
Ross, Angus
Haddock, Tahj
Thomas, Eugene
Medell, Ashley
Anderson, Corey B
Pizzey, David S
Cairnes, Akira
Phelps, Rohan J
Sadler, John
Bonaddio, Patrick
Cairnes, Colin M
Avraam, Alex
Ross, John

014	Dizzov Dovid C	170
211	Pizzey, David S	173
165	Silva, K	141
122	Nandury, Subramanyam	124
109	Yang, Alan	61 50
105	Phelps, Rohan J	58
80	Williams, David	51
75	Corrigan, John	44
66	Steward, Anthony J	40
51	Watson, Matthew	40
47	Pearce, John G	39
45	Herbert, Stuart G	34
36	Perkins, Jack	34
36	Pizzey, Eamon	34
35	Sadler, John	30
33	Jackson, David	28
27	Ali, Amsan	27
22	La Fontaine, Luke A	24
21	Sagoe-Crentsil, Matthew	23
21	Pemmaraju, Saicharan	21
18	Paevere, Jasper	20
18	Avraam, Alex	19
16	Douglass, James	19
13	Sehgal, Akshat	19
11	Cairnes, Colin M	17
7	Leeder, Mark T	14
5	Grist, Peter	13
5	Nanayakarra, Dinusha	13
4	Van Gerrevink, Aden	10
4	Markwell, Clinton J	9
2	Abbas, Haider	7
2	Chapman, Albert	6
	Perkins, Matthew J	5
	Banova, Dean	3
	Cairnes, Cameron	3
	Crimmins, Sam	3
	Drysdale, Chris	3
	Sinclair, Paul	3
	Dwyer, Rohan M	2
	Nardino, Benson J	2
	Ross, Angus	2



The guys in a quiet moment of reflection after the 4th X1 Premiership and the 1st and 2nd Grand Final loses.

THE "QUACKER" PERFORMANCES FOR 2015-16

2015-16 saw quite a marked increase on last year for the total number of ducks "achieved". In fact it was the most ducks accumulated by the club in its history, which is not overly surprising considering the club introduced a 5th X1 for the first time! 1st X1 recruit Evan Smith, whilst racking up a solid 392 runs for the season, also managed an impressive 5 ducks to see him "win" the duck award for the season! The club as a whole seemed to have some issues starting off an innings with 4 Royal ducks during the course of the season. Fooey had two himself! Gone are the heady days of most of the "nineties" where almost a third the number of ducks were "achieved"! Having said that with two more X1s and the 3rd, 4th and 5th X1s playing exclusively one day games, the Club does play not far off three times as many games as it did back then!

 $\begin{array}{ll} G = Golden \ Duck \ (1^{st} \ ball) & S = Silver \ Duck \ (2^{nd} \ ball) & B = Bronze \ Duck \ (3^{rd} \ ball) & P = A \ Pair \ (2 \ in \ 1 \ match) \\ D = Diamond \ Duck \ (0 \ balls \ faced) & F^* = A \ Fools \ Gold \ Duck & K = A \ Golden \ Pair & R = Royal \ Duck \ (1^{st} \ ball \ of \ innings) \\ * \ a \ fools \ gold \ duck \ is \ one \ in \ which \ the \ batsman \ survives \ their \ first \ ball, \ however \ is \ then \ dismissed \ runout \ without \ facing \ a \ further \ delivery. \ Russ \ Degnan \ was \\ the \ first \ to \ coin \ this \ phrase, \ and \ as \ far \ as \ we \ however \ was \ the \ first \ to \ make \ one \ at \ YPCC \ back \ in \ 2001. \end{array}$

No. of Quacks **Players** 5 Smith, Evan PRSB 4 Pizzey, Eamon GG GSB GB Akhtar, Syed Rohail Pemmaraju, Saicharan Mitchell, Kyle SSS 3 Chapman, Albert RB Stringer, Michael A GGS Leeder, Mark T GG Jones, Charles GS Phillips, Andrew H GB Yang, Alan GB Diciero, George McGregor, Tyler G Bonaddio, Patrick S S Hanrahan, Daniel S Corrigan, John R В Diciero, Max Heddle, David 2 Steward, Anthony J RR Mwayenga, Waddington GG Poyner, Jarryd GG Ali, Shayan GS Phelps, Rohan J GS Azam, Irfan G SB SB Skate, Andrew N G Cairnes, Cameron J Demelis, Nicholas S Kayser, Alex S Noss, Sam Williams, Lachy S Pizzey, David S BB Sadler, John Sagoe-Crentsil, Matthew Sehgal, Akshat Watson, Tom R 1 Khan, Muneeb D Burley, David L G Magee, Thomas G G Schultz, Wayne G Tucker, Adam Van Gerrevink, Aden G van Run. Matthew W S Cairnes. Akira S Carey, Beau S S S S La Fontaine, Luke A Matthews, Jason Nandury, Subramanyam Watson, Matthew S В В Barker, Ashley Cairnes, Colin M В В Dwyer, Rohan M Haddock, Tahj Paevere, Jasper В Ryan, Ziggy В Abbas, Haider Avraam, Alex Grist, Peter Herbert, Stuart G Holt, Peter T Jackson, David A Nanayakkara, Dinusha S Kiran, Jai Nardino, Benson J Pearce, John G Perkins, Jack Perkins, Matthew J Ross, John Rusjan, Alexander

<u>1993-94</u>	<u>1994-95</u>	<u>1995-96</u>	<u>1996-97</u>	<u>1997-98</u>	<u>1998-99</u>	<u>1999-00</u>	<u>2000-01</u>	<u>2001-02</u>	<u>2002-03</u>
53	33	50	44	41	64	65	55	73	66
<u>2003-04</u> 62	<u>2004-05</u> 65	<u>2005-06</u> 76	<u>2006-07</u> 69	<u>2007-08</u> 63	<u>2008-09</u> 90	<u>2009-10</u> 116	<u>2010-11</u> 88	<u>2011-12</u> 107	<u>2012-13</u> 116
<u>2013-14</u> 109	<u>2014-15</u> 87	<u>2015-16</u> 129							

1st XI BATTING PERFORMANCES

	Player	MAT	INN	NO	100s	50s	0s	4s	6s	HS	RUNS	AVE
<u>1</u>	<u>Matthews, Jason</u>	<u>11</u>	<u>14</u>	<u>1</u>	<u>1</u>	<u>2</u>	<u>1</u>	<u>60</u>	<u>0</u>	<u>101*</u>	<u>446</u>	<u>34.31</u>
2	Miller, Elliott	14	17	0	0	3	0	54	0	62	434	25.53
3	Smith, Evan	13	16	1	0	4	5	48	1	88	392	26.13
4	Carey, Beau	10	13	1	0	1	1	41	6	58	324	27.00
5	Dewey, Derek J	13	15	0	0	1	0	31	1	55	260	17.33
6	Jones, Charles	14	16	4	0	0	3	29	0	41	238	19.83
7	Mwayenga, Waddington	14	14	2	0	1	2	28	6	87	231	19.25
8	Heddle, David	11	13	0	0	1	3	13	0	57	190	14.62
9	Stringer, Michael A	13	11	3	0	0	3	13	10	34*	162	20.25
10	Azam, Irfan	14	13	2	0	0	2	16	1	36	151	13.73
11	Mott, William	4	4	0	0	0	0	7	0	28	82	20.50
12	Proud, Blake	3	3	1	0	0	0	1	0	19	22	11.00
13	Mitchell, Kyle	5	4	1	0	0	2	0	0	10*	13	4.33
14	Williams, Lachy	14	10	7	0	0	2	1	0	4*	10	3.33
15	Kayser, Alex	1	1	0	0	0	0	1	0	6	6	6.00

1st XI BOWLING PERFORMANCES

	Player	MAT	0	Μ	R	W	5Wi	10Wm	BBI	AVE.	STR.	ECN.
1	<u>Mwayenga, Waddington</u>	<u>14</u>	<u>214</u>	<u>50</u>	<u>652</u>	<u>48</u>	<u>4</u>	<u>0</u>	<u>6/55</u>	<u>13.58</u>	<u>26.75</u>	<u>3.05</u>
2	Stringer, Michael A	13	157.3	43	423	28	0	0	4/14	15.11	33.75	2.69
<u>3</u>	Azam, Irfan	14	119.5	21	429	25	1	0	6/27	17.16	28.76	3.58
4	Williams, Lachy	14	118.2	19	403	16	0	0	3/25	25.19	44.38	3.41
5	Carey, Beau	10	72	9	295	6	0	0	3/28	49.17	72.00	4.10
6	Dewey, Derek J	13	30	8	92	5	0	0	1/2	18.40	36.00	3.07
7	Jones, Charles	14	22.4	2	117	4	0	0	3/15	29.25	34.00	5.16
8	Mott, William	4	10	2	21	2	0	0	2/8	10.50	30.00	2.10
9	Mitchell, Kyle	5	26	2	111	1	0	0	1/35	111.00	156.00	4.27
10	Miller, Elliott	14	1	0	1	0	0	0	0/1	NA	NA	1.00
11	Heddle, David	11	2	0	9	0	0	0	0/9	NA	NA	4.50



2nd XI BATTING PERFORMANCES

	Player	МАТ	INN	NO	100s	50s	0s	4s	6s	HS	RUNS	AVE
<u>1</u>	<u>Demelis, Nicholas</u>	<u>17</u>	<u>16</u>	<u>2</u>	<u>1</u>	<u>2</u>	<u>2</u>	<u>65</u>	<u>13</u>	<u>126</u>	<u>518</u>	<u>37.00</u>
2	Skate, Andrew N	16	17	1	0	4	2	72	0	83	468	29.25
3	Kayser, Alex	15	17	1	0	1	2	29	0	79	364	22.75
4	Kabier, Tabark	13	15	0	0	0	0	30	3	44	247	16.47
5	Proud, Blake	14	16	2	0	0	0	24	0	40	240	17.14
6	Phillips, Andrew H	16	14	2	0	1	3	34	4	59*	221	18.42
7	Diciero, George	9	12	0	0	1	3	23	0	53	193	16.08
8	Watson, Tom R	5	8	1	0	0	1	22	2	43	162	23.14
9	Mitchell, Kyle	10	11	2	0	0	2	18	0	40	145	16.11
10	Kiran, Jai	7	5	0	0	0	0	12	0	34	89	17.80
11	Campbell, Finn	7	8	3	0	0	0	10	0	16	78	15.60
12	Burley, David L	14	10	5	0	0	1	10	1	28*	70	14.00
13	Ali, Shayan	8	4	0	0	0	2	4	2	37	41	10.25
14	Mott, William	1	1	1	0	0	0	5	1	37*	37	NA
15	Dexter, Oliver	3	3	1	0	0	0	5	0	29	37	18.50
16	Heddle, David	2	2	0	0	0	0	4	0	36	37	18.50
17	Daniell, Wayne	1	1	0	0	0	0	3	1	35	35	35.00
18	Hanrahan, Daniel	5	5	0	0	0	1	3	0	12	29	5.80
19	Medell, Ashley	6	5	2	0	0	0	1	0	6	12	4.00
20	Mitchell, Liam S	2	1	0	0	0	0	1	0	4	4	4.00
21	Paevere, Jasper	1	1	1	0	0	0	0	0	2*	2	NA
22	Dewey, Derek J	1	1	0	0	0	0	0	0	2	2	2.00
23	Diciero, Max	5	4	2	0	0	2	0	0	2*	2	1.00
24	Akhtar, Syed Rohail	3	1	0	0	0	1	0	0	0	0	0.00
25	Leeder, Mark T	1	1	0	0	0	1	0	0	0	0	0.00




2nd XI BOWLING PERFORMANCES

	Player	МАТ	ο	М	R	w	5Wi	10Wm	BBI	AVE.	STR.	ECN.
1	Burley, David L	14	137.3	27	370	28	0	0	4/12	13.21	29.46	2.69
2	Phillips, Andrew H	16	123.3	38	274	23	0	0	4/19	11.91	32.22	2.22
<u>3</u>	<u>Mitchell, Kyle</u>	<u>10</u>	<u>100.5</u>	<u>25</u>	<u>226</u>	<u>21</u>	<u>2</u>	<u>0</u>	<u>5/22</u>	<u>10.76</u>	<u>28.81</u>	<u>2.24</u>
4	Demelis, Nicholas	17	140.4	28	446	19	0	0	3/26	23.47	44.42	3.17
5	Skate, Andrew N	16	50	5	173	10	0	0	3/4	17.30	30.00	3.46
6	Campbell, Finn	7	80.5	18	234	9	0	0	3/20	26.00	53.89	2.89
7	Akhtar, Syed Rohail	3	25.1	2	75	7	0	0	3/19	10.71	21.57	2.98
8	Ali, Shayan	8	54	6	204	7	0	0	3/14	29.14	46.29	3.78
9	Medell, Ashley	6	33	12	71	4	0	0	1/2	17.75	49.50	2.15
10	Dexter, Oliver	3	9	2	18	3	0	0	2/16	6.00	18.00	2.00
11	Leeder, Mark T	1	9	3	28	3	0	0	3/28	9.33	18.00	3.11
12	Magee, Thomas	2	11	3	30	3	0	0	3/24	10.00	22.00	2.73
13	Watson, Tom R	5	5.4	2	9	2	0	0	2/1	4.50	17.00	1.59
14	Diciero, Max	5	38	9	105	2	0	0	1/12	52.50	114.00	2.76
15	Heddle, David	2	4	0	7	1	0	0	1/7	7.00	24.00	1.75
16	Mott, William	1	5	0	15	1	0	0	1/15	15.00	30.00	3.00
17	Mitchell, Liam S	2	2	0	3	0	0	0	0/3	NA	NA	1.50
18	McCartney, Jessie	1	6	2	10	0	0	0	0/10	NA	NA	1.67
19	Paevere, Jasper	1	4	0	24	0	0	0	0/24	NA	NA	6.00
20	Cairnes, Akira	1	9	0	36	0	0	0	0/36	NA	NA	4.00



3rd XI BATTING PERFORMANCES

	Player	МАТ	INN	NO	100s	50s	0s	4s	6s	HS	RUNS	AVE
1	Pearce, John G	16	<u>14</u>		<u>0</u>	<u>1</u>	<u>1</u>	15	<u>1</u>	67	214	16.46
<u>1</u> 2	Crimmins, Sam B	6	7	<u>1</u> 1	0	0	0	21	0	40	160	26.67
3	Sagoe-Crentsil, Matthew	12	11	0	0	0	2	12	4	41	155	14.09
4	Hanrahan, Daniel	10	10	2	0	1	2	18	0	57	142	17.75
5	Watson, Tom R	5	5	1	Ő	2	1	7	Õ	58	132	33.00
6	Medell, Ashley	6	6	Ó	1	0	0 0	15	1	104	131	21.83
7	Phelps, Rohan J	7	5	1	0	0	1	10	1	45	98	24.50
8	Daniell, Wayne	6	6	0	Õ	Ő	0	12	1	25	93	15.50
9	Akhtar, Syed Rohail	5	5	Õ	Õ	1	1	11	0	70	91	18.20
10	Kayser, Alex	2	2	1	Õ	1	0	9	1	69*	81	81.00
11	Shepherd, Darcy	3	3	1	Ő	0	0	6	1	32	76	38.00
12	Kiran, Jai	10	8	1	Ő	Ő	1	5	0	30	56	8.00
13	Kabier, Tabark	2	3	1	0	0	0	8	Ő	45*	55	27.50
14	Vance, Shaun D	2	2	0	Ő	Ő	0	5	3	45	54	27.00
15	Newing, Shaun	2	2	Ő	0	0	0	7	0	40	50	25.00
16	Mott, Daniel	2	2	1	0	0	0	7	0	47*	49	49.00
17	van Run, Matthew W	6	3	0	0	0	0	8	0	33	48	16.00
18	Bonaddio, Patrick	15	13	1	0	0	3	1	0	13*	40	3.92
19	Chitale, Varun	2	2	0	0	0	0	4	0	37	41	20.50
20	Diciero, Max	9	5	2	0	0	1	2	0	22	37	12.33
21	Paevere, Jasper	7	7	3	0	0	1	3	0	9	34	8.50
22	Cairnes, Akira	10	4	0	0	0	0	2	0	13	30	7.50
23	Paulett, Andy R	1	2	0	0	0	0	2	0	23	29	14.50
23 24	Noss, Sam	5	5	1	0	0	2	1	0	19	28	7.00
24 25	Leeder, Mark T	4	4	0	0	0	0	4	0	13	20 27	6.75
26	Ali, Shayan	1	1	0	0	0	0	3	1	25	25	25.00
20 27	Rusjan, Alexander	8	4	1	0	0	0	0	0	12	23	7.33
28	Schultz, Wayne	3	4	1	0	0	1	0	0	12	22	10.50
20 29	Merrigan, Matthew J	1	1	0	0	0	0	2	0	17	17	17.00
29 30	Cairnes, Colin M	11	7	6	0	0	1	2	0	7*	17	15.00
30 31	Dexter, Oliver	2	1	0	0	0	0	1	0	15	15	15.00
32	Proud, Blake	2	1	0	0	0	0	1	0	9	9	9.00
32 33		1	1	0					0			9.00 8.00
33 34	Mackay, Chris K	1	1	0	0 0	0 0	0 0	1 1	0	8 5	8 5	
34 35	Burley, David L		1						0	э 4	5 4	5.00
	Ross, Angus	1		0	0	0	0	0			4	4.00
36	Thomas, Eugene	4	2	0	0	0	1	0	0 0	4 1*		2.00
37	Sadler, John	1	1	1	0	0	0	0			1	NA
38	Ahsan, Ayeed	1	1	0	0	0	0	0	0	1	1	1.00
39	Blake, David A	1	1	0	0	0	0	0	0	1	1	1.00
40	McGregor, Tyler	1	1	0	0	0	1	0	0	0	0	0.00
41	Pizzey, David S	1	1	0	0	0	1	0	0	0	0	0.00
42	Steward, Anthony J	1	1	0	0	0	1	0	0	0	0	0.00
43	Watson, Matthew	2	1	0	0	0	1	0	0	0	0	0.00



3rd XI BOWLING PERFORMANCES

	Player	МАТ	0	м	R	w	5Wi	10Wm	BBI	AVE.	STR.	ECN.
1	Pearce, John G	16	94.4	20	275	23	0	0	4/18	11.96	24.70	2.90
2	Cairnes, Colin M	11	76.5	11	234	17	0	0	3/7	13.76	27.12	3.05
<u>3</u>	<u>Diciero, Max</u>	<u>9</u>	<u>67.4</u>	<u>16</u>	<u>177</u>	<u>15</u>	<u>0</u>	<u>0</u>	<u>3/21</u>	<u>11.80</u>	<u>27.07</u>	<u>2.62</u>
4	Medell, Ashley	6	36	8	91	10	1	0	5/9	9.10	21.60	2.53
5	Rusjan, Alexander	8	52	9	145	10	1	0	5/15	14.50	31.20	2.79
6	Cairnes, Akira	10	49.5	1	230	10	0	0	3/41	23.00	29.90	4.62
7	Leeder, Mark T	4	27.5	9	69	7	0	0	4/13	9.86	23.86	2.48
8	van Run, Matthew W	6	25	9	71	6	0	0	3/12	11.83	25.00	2.84
9	Phelps, Rohan J	7	13	0	31	5	0	0	3/16	6.20	15.60	2.38
10	Watson, Matthew	2	16	3	44	5	0	0	4/10	8.80	19.20	2.75
11	Vance, Shaun D	2	9	0	30	4	0	0	3/23	7.50	13.50	3.33
12	Watson, Tom R	5	9	0	31	4	0	0	2/10	7.75	13.50	3.44
13	Schultz, Wayne	3	23	2	80	4	0	0	3/28	20.00	34.50	3.48
14	Paevere, Jasper	7	22	1	87	4	0	0	2/14	21.75	33.00	3.95
15	Akhtar, Syed Rohail	5	22	2	103	4	0	0	2/33	25.75	33.00	4.68
16	Ali, Shayan	1	9	0	43	3	0	0	3/43	14.33	18.00	4.78
17	Thomas, Eugene	4	20	4	84	3	0	0	2/29	28.00	40.00	4.20
18	Bonaddio, Patrick	15	32	6	88	3	0	0	1/1	29.33	64.00	2.75
19	Sadler, John	1	3	0	13	2	0	0	2/13	6.50	9.00	4.33
20	Campbell, Finn	1	6	0	14	2	0	0	2/14	7.00	18.00	2.33
21	Hanrahan, Daniel	10	4	0	21	2	0	0	2/21	10.50	12.00	5.25
22	Burley, David L	1	6	1	19	1	0	0	1/19	19.00	36.00	3.17
23	Dexter, Oliver	2	4	1	10	0	0	0	0/10	NA	NA	2.50
24	Chitale, Varun	2	11	1	38	0	0	0	0/19	NA	NA	3.45
25	Noss, Sam	5	8	0	42	0	0	0	0/16	NA	NA	5.25



4th XI BATTING PERFORMANCES

	Player	МАТ	INN	NO	100s	50s	0s	4s	6s	HS	RUNS	AVE
1	Steward, Anthony J	17	16	1	0	5	1	55	9	85	475	31.67
2	Perkins, Matthew J	19	18	3	0	1	1	31	0	90*	350	23.33
3	van Run, Matthew W	11	9	1	0	2	1	19	14	61	251	31.38
<u>4</u>	<u>Noss, Sam</u>	<u>6</u>	<u>6</u>	<u>1</u>	<u>0</u>	<u>2</u>	<u>0</u>	<u>23</u>	<u>5</u>	<u>99*</u>	<u>244</u>	<u>48.80</u>
5	Akhtar, Syed Rohail	9	8	0	0	1	2	32	4	68	236	29.50
6	Silva, Kavirathna D	4	4	0	0	1	0	13	9	80	156	39.00
7	Phelps, Rohan J	8	8	3	0	0	0	12	6	27*	139	27.80
8	Perkins, Jack	11	10	1	0	0	1	10	0	31	103	11.44
9	Newing, Shaun	3	3	0	0	0	0	15	0	46	101	33.67
10	Douglas, James	7	6	1	0	1	0	9	1	59	86	17.20
11	Ross, Angus	9	9	3	0	0	0	0	0	19*	74	12.33
12	Pizzey, David S	7	6	1	0	0	0	5	0	28*	67	13.40
13	Van Gerrevink, Aden	10	8	0	0	0	1	6	0	19	59	7.38
14	Anderson, Corey B	2	2	0	0	0	0	6	0	43	55	27.50
15	Herbert, Stuart G	19	11	4	0	0	1	2	0	11*	52	7.43
16	Shepherd, Darcy	3	3	0	0	0	0	2	0	18	39	13.00
17	Haddock, Tahj	3	3	0	0	0	1	6	0	28	34	11.33
18	Rusjan, Alexander	9	6	2	0	0	1	5	0	15*	32	8.00
19	Khan, Muneeb	4	2	0	0	0	1	5	0	29	29	14.50
20	Sadler, John	6	5	0	0	0	2	1	0	12	24	4.80
21	Corrigan, John R	7	6	1	0	0	1	1	0	9*	20	4.00
22	Leeder, Mark T	6	2	1	0	0	1	2	0	18*	18	18.00
23	Sehgal, Akshat	4	4	3	0	0	0	3	0	15	18	18.00
24	McGregor, Tyler	14	7	1	0	0	2	1	0	7*	18	3.00
25	Bonaddio, Patrick	1	1	0	0	0	0	1	0	16	16	16.00
26	Medell, Ashley	1	1	0	0	0	0	2	0	11	11	11.00
27	Paevere, Jasper	4	2	1	0	0	0	0	0	5	5	5.00
28	Williams, Dave	3	1	0	0	0	0	0	0	5	5	5.00
29	Kiran, Jai	1	1	0	0	0	0	1	0	4	4	4.00
30	Ross, John	5	4	1	0	0	1	0	0	2	4	1.33
31	Abbas, Haider	1	1	0	0	0	0	0	0	2	2	2.00
32	Banova, Greg	1	1	0	0	0	0	0	0	2	2	2.00
33	Sagoe-Crentsil, Matthew	1	1	0	0	0	0	0	0	2	2	2.00
34	Cairnes, Colin M	3	1	1	0	0	0	0	0	2*	2	NA
35	Pizzey, Eamon	2	1	0	0	0	0	0	0	1	1	1.00
36	Avraam, Alex	2	1	0	0	0	1	0	0	0	0	0.00
37	Barker, Ashley	1	1	0	0	0	1	0	0	0	0	0.00
38	Cairnes, Akira	1	1	0	0	0	1	0	0	0	0	0.00
39	Cairnes, Cameron J	1	1	0	0	0	1	0	0	0	0	0.00
40	Holt, Peter T	2	1	0	0	0	1	0	0	0	0	0.00
41	Nanayakkara, Dinusha S	1	1	0	0	0	1	0	0	0	0	0.00
42	Poyner, Jarryd	1	1	0	0	0	1	0	0	0	0	0.00
43	Tucker, Adam	1	1	0	0	0	1	0	0	0	0	0.00
44	Pemmaraju, Saicharan	4	1	1	0	0	0	0	0	0*	0	NA



4th XI BOWLING PERFORMANCES

	Player	МАТ	0	м	R	w	5Wi	10Wm	BBI	AVE.	STR.	ECN.
1	Herbert, Stuart G	19	145.4	29	345	27	0	0	4/21	12.78	32.37	2.37
<u>2</u>	<u>McGregor, Tyler</u>	<u>14</u>	72.5	<u>5</u>	<u>258</u>	<u>22</u>	<u>1</u>	<u>0</u>	<u>5/23</u>	<u>11.73</u>	<u>19.86</u>	<u>3.54</u>
3	Steward, Anthony J	17	91	14	250	16	0	0	2/12	15.63	34.13	2.75
4	van Run, Matthew W	11	55.2	9	186	14	0	0	3/17	13.29	23.71	3.36
5	Rusjan, Alexander	9	36	9	111	13	1	0	6/27	8.54	16.62	3.08
6	Akhtar, Syed Rohail	9	28	3	93	12	0	0	4/23	7.75	14.00	3.32
7	Perkins, Matthew J	19	37.1	5	86	10	0	0	3/8	8.60	22.30	2.31
8	Douglas, James	7	44	2	187	10	0	0	4/33	18.70	26.40	4.25
9	Leeder, Mark T	6	36	4	108	9	0	0	3/7	12.00	24.00	3.00
10	Williams, Dave	3	16	1	46	5	0	0	4/21	9.20	19.20	2.88
11	Khan, Muneeb	4	19	2	69	5	0	0	2/6	13.80	22.80	3.63
12	Paevere, Jasper	4	22	5	58	4	0	0	3/23	14.50	33.00	2.64
13	Shepherd, Darcy	3	19	2	67	4	0	0	2/10	16.75	28.50	3.53
14	Thomas, Eugene	1	9	1	21	3	0	0	3/21	7.00	18.00	2.33
15	Sadler, John	6	11.2	3	29	3	0	0	2/5	9.67	22.67	2.56
16	Van Gerrevink, Aden	10	10	1	42	3	0	0	2/5	14.00	20.00	4.20
17	Silva, Kavirathna D	4	18	1	74	3	0	0	3/48	24.67	36.00	4.11
18	Ross, Angus	9	6	2	8	2	0	0	2/4	4.00	18.00	1.33
19	Medell, Ashley	1	9	1	17	2	0	0	2/17	8.50	27.00	1.89
20	Cairnes, Akira	1	5	0	19	2	0	0	2/19	9.50	15.00	3.80
21	Phelps, Rohan J	8	8	3	16	1	0	0	1/7	16.00	48.00	2.00
22	Banova, Dean	1	2	0	17	1	0	0	1/17	17.00	12.00	8.50
23	Pizzey, David S	7	5	0	20	1	0	0	1/20	20.00	30.00	4.00
24	Bonaddio, Patrick	1	5	0	23	1	0	0	1/23	23.00	30.00	4.60
25	Cairnes, Colin M	3	8	3	24	1	0	0	1/24	24.00	48.00	3.00
26	Haddock, Tahj	3	8	2	24	1	0	0	1/2	24.00	48.00	3.00
27	Cairnes, Cameron J	1	4	0	25	1	0	0	1/25	25.00	24.00	6.25
28	Noss, Sam	6	17	1	91	1	0	0	1/23	91.00	102.00	5.35
29	Nanayakkara, Dinusha S	1	3	1	3	0	0	0	0/3	NA	NA	1.00
30	Avraam, Alex	2	2	0	10	0	0	0	0/10	NA	NA	5.00
31	Corrigan, John R	7	2	0	10	0	0	0	0/10	NA	NA	5.00
32	Blay, James	2	2	0	13	0	0	0	0/13	NA	NA	6.50
33	Ross, John	5	1	0	15	0	0	0	0/15	NA	NA	15.00
34	Tucker, Adam	1	5	0	16	0	0	0	0/16	NA	NA	3.20
35	Abbas, Haider	1	3	0	20	0	0	0	0/20	NA	NA	6.67
36	Pemmaraju, Saicharan	4	7	1	27	0	0	0	0/11	NA	NA	3.86
37	Barker, Ashley	1	9	1	34	0	0	0	0/34	NA	NA	3.78



5th XI BATTING PERFORMANCES

	Player	МАТ	INN	NO	100s	50s	0s	4s	6s	HS	RUNS	AVE
<u>1</u>	Pizzey, David S	<u>14</u>	<u>15</u>	<u>2</u>	<u>1</u>	<u>0</u>	<u>1</u>	<u>55</u>	<u>4</u>	<u>101</u>	<u>401</u>	<u>30.85</u>
2	Silva, Kavirathna D	15	14	0	1	0	1	38	10	134	325	23.21
3	Nandury, Subramanyam	15	14	6	0	0	1	16	2	42	146	18.25
4	Corrigan, John R	10	11	1	0	1	2	12	0	70	144	14.40
5	Phelps, Rohan J	5	5	0	0	2	1	18	4	57	142	28.40
6	Jackson, David A	11	11	0	0	0	1	16	0	29	122	11.09
7	Yang, Alan	15	13	3	0	0	3	9	1	25*	117	11.70
8	Chapman, Albert	18	18	2	0	0	3	7	0	19	108	6.75
9	Pearce, John G	2	2	1	0	1	0	8	1	66*	89	89.00
10	Sagoe-Crentsil, Matthew	1	1	0	0	1	0	10	0	82	82	82.00
11	Herbert, Stuart G	2	2	1	0	0	0	8	0	45*	75	75.00
12	Sadler, John	5	5	1	0	0	0	7	0	24	70	17.50
13	La Fontaine, Luke A	2	2	0	0	1	1	7	1	56	56	28.00
14	Abbas, Haider	5	5	0	0	0	1	8	0	22	55	11.00
15	Sehgal, Akshat	6	5	1	0	0	2	3	0	24	52	13.00
16	Markwell, Clinton J	2	2	1	0	0	0	5	0	42*	49	49.00
17	Steward, Anthony J	4	4	0	0	0	0	8	0	33	49	12.25
18	Perkins, Matthew J	2	2	0	0	0	0	6	1	23	45	22.50
19	Pizzey, Eamon	9	7	2	0	0	4	4	0	17	38	7.60
20	Banova, Dean	4	3	2	0	0	0	3	0	23	36	36.00
21	Perkins, Jack	3	4	0	0	0	0	3	0	16	36	9.00
22	Obeysekera, Eranga C	5	5	0	0	0	0	5	0	14	33	6.60
23	Douglas, James	2	2	0	0	0	0	4	0	22	29	14.50
24	Grist, Peter	2	2	0	0	0	1	2	0	29	29	14.50
25	Van Gerrevink, Aden	2	2	0	0	0	0	4	0	27	29	14.50
26	Watson, Matthew	3	2	0	0	0	0	6	0	15	29	14.50
27	Williams, Dave	6	3	1	0	0	0	5	0	17	25	12.50
28	Ross, Angus	4	4	0	0	0	0	0	0	7	22	5.50
29	Dwyer, Rohan M	4	4	0	0	0	1	3	0	13	21	5.25
30	Akhtar, Syed Rohail	1	1	0	0	0	0	1	0	16	16	16.00
31	Sinclair, Paul G	1	1	0	0	0	0	2	0	15	15	15.00
32	Crimmins, Sam B	1	1	0	0	0	0	1	0	12	12	12.00
33	Avraam, Alex	3	3	1	0	0	0	0	0	6	12	6.00
34	Cairnes, Colin M	2	2	1	0	0	0	1	0	9*	10	10.00
35	Nardino, Benson J	2	2	0	0	0	1	2	0	10	10	5.00
36	Cairnes, Cameron J	3	2	0	0	0	1	1	0	8	8	4.00
37	Anderson, Corey B	1	1	0	0	0	0	0	0	7	7	7.00
38	McGregor, Tyler	1	1	0	0	0	0	1	0	5	5	5.00
39	Drysdale, Chris	1	1	1	0	0	0	1	0	4*	4	NA
40	Ross, John	2	2	0	0	0	0	0	0	2	3	1.50
41	Banova, Greg	1	1	0	0	0	0	0	0	1	1	1.00
42	Pemmaraju, Saicharan	8	6	1	0	0	4	0	0	1	1	0.20
43	Leeder, Mark T	3	2	1	0	0	1	0	0	0*	0	0.00
44	Poyner, Jarryd	1	1	0	0	0	1	0	0	0	0	0.00
45	Ryan, Ziggy	1	1	0	0	0	1	0	0	0	0	0.00



5th XI BOWLING PERFORMANCES

	Player	МАТ	0	м	R	w	5Wi	10Wm	BBI	AVE.	STR.	ECN.
<u>1</u>	Silva, Kavirathna D	<u>15</u>	<u>91</u>	<u>12</u>	<u>301</u>	<u>18</u>	<u>0</u>	<u>0</u>	3/14	<u>16.72</u>	<u>30.33</u>	3.31
2	Nandury, Subramanyam	15	101.4	13	360	15	0	0	3/35	24.00	40.67	3.54
3	Williams, Dave	6	48	9	147	10	0	0	3/13	14.70	28.80	3.06
4	Pemmaraju, Saicharan	8	47	8	163	8	0	0	2/3	20.38	35.25	3.47
5	Watson, Matthew	3	23	9	51	6	0	0	4/10	8.50	23.00	2.22
6	Pearce, John G	2	18	2	57	6	0	0	4/27	9.50	18.00	3.17
7	Leeder, Mark T	3	23.1	6	57	5	0	0	2/9	11.40	27.80	2.46
8	Cairnes, Colin M	2	14.3	3	60	5	0	0	4/16	12.00	17.40	4.14
9	Ali, Amsan	1	9	3	30	4	0	0	4/30	7.50	13.50	3.33
10	Douglas, James	2	15	3	54	4	0	0	2/18	13.50	22.50	3.60
11	Paevere, Jasper	3	20	4	63	4	0	0	2/17	15.75	30.00	3.15
12	Steward, Anthony J	4	25	7	85	4	0	0	3/51	21.25	37.50	3.40
13	Pizzey, Eamon	9	31	4	131	4	0	0	3/7	32.75	46.50	4.23
14	Sehgal, Akshat	6	11	1	37	3	0	0	2/26	12.33	22.00	3.36
15	Corrigan, John R	10	4	0	23	2	0	0	2/12	11.50	12.00	5.75
16	Ross, John	2	6	0	45	2	0	0	1/10	22.50	18.00	7.50
17	Cairnes, Cameron J	3	9	0	52	2	0	0	2/12	26.00	27.00	5.78
18	Avraam, Alex	3	18	3	55	2	0	0	1/17	27.50	54.00	3.06
19	Markwell, Clinton J	2	2	0	8	1	0	0	1/8	8.00	12.00	4.00
20	Nanayakkara, Dinusha S	1	9	4	15	1	0	0	1/15	15.00	54.00	1.67
21	Sinclair, Paul G	1	5	1	23	1	0	0	1/23	23.00	30.00	4.60
22	Perkins, Matthew J	2	9	2	30	1	0	0	1/30	30.00	54.00	3.33
23	Nardino, Benson J	2	3.3	0	50	1	0	0	1/0	50.00	21.00	14.29
24	Van Gerrevink, Aden	2	10	0	64	1	0	0	1/21	64.00	60.00	6.40
25	Pizzey, David S	14	41.3	8	142	1	0	0	1/35	142.00	249.00	3.42
26	Jackson, David A	11	2	0	9	0	0	0	0/9	NA	NA	4.50
27	Banova, Dean	4	1	0	10	0	0	0	0/10	NA	NA	10.00
28	Abbas, Haider	5	3	0	17	0	0	0	0/7	NA	NA	5.67
29	Drysdale, Chris	1	6	3	19	0	0	0	0/19	NA	NA	3.17
30	Grist, Peter	2	3	0	20	0	0	0	0/20	NA	NA	6.67
31	Akhtar, Syed Rohail	1	3	0	25	0	0	0	0/25	NA	NA	8.33
32	McGregor, Tyler	1	3	0	25	0	0	0	0/25	NA	NA	8.33
33	Bonaddio, Patrick	1	8	0	25	0	0	0	0/25	NA	NA	3.13
34	Herbert, Stuart G	2	15	0	53	0	0	0	0/17	NA	NA	3.53
35	Sadler, John	5	12	0	66	0	0	0	0/15	NA	NA	5.50
36	Phelps, Rohan J	5	18	1	100	0	0	0	0/1	NA	NA	5.56
37	Yang, Alan	15	26.3	2	132	0	0	0	0/1	NA	NA	4.98



CRITERIA USED FOR BATTING AND BOWLING TROPHIES

BATTING - MINIMUM QUALIFICATIONS

- 1. A Batsman must score over 200 runs in that Eleven.
- 2. A Batsman must have a minimum of 5 innings in that Eleven.

If no player achieves the 200 run target, then the trophy goes to the player with the next highest number of runs as long as qualification 2 is also met. If two players achieve the same number of runs and both have had at least 5 innings it will be decided on averages of those players.

BOWLING - MINIMUM QUALIFICATIONS

- 1. A Bowler must achieve 15 wickets in that Eleven
- 2. A Bowler must have bowled a minimum of 80 overs in that Eleven in two day comps, or 45 overs in one day comps.

If a bowler achieves both the above criteria above then he will qualify for the award. If two or more bowlers achieve 15 wickets and the minimum number of overs it will then be determined on averages.

If no bowler achieves 15 wickets then it goes to the bowler with the next highest number of wickets providing he has bowled more than 80 overs in that eleven. If two or more bowlers have the same number of wickets and bowled the minimum number of overs then it will be decided on averages.

If no bowler achieves the second criterion, this figure is reduced in blocks of ten until at least one player has qualified in that Eleven.

TOP WICKET TAKERS EXCEEDING 10 WICKETS

	Player	MAT	0	М	R	w	5Wi	10Wm	BBI	AVE.	STR.	ECN.
1	Mwayenga, Waddington	14	214	50	652	48	4	0	6/55	13.58	26.75	3.05
2	Pearce, John G	18	112.4	22	332	29	0	0	4/18	11.45	23.31	2.95
3	Burley, David L	15	143.3	28	389	29	0	0	4/12	13.41	29.69	2.71
4	Stringer, Michael A	13	157.3	43	423	28	0	0	4/14	15.11	33.75	2.69
5	Herbert, Stuart G	21	160.4	29	398	27	0	0	4/21	14.74	35.70	2.48
6	Azam, Irfan	14	119.5	21	429	25	1	0	6/27	17.16	28.76	3.58
7	Leeder, Mark T	14	96	22	262	24	0	0	4/13	10.92	24.00	2.73
8	Rusjan, Alexander	17	88	18	256	23	2	0	6/27	11.13	22.96	2.91
9	Phillips, Andrew H	16	123.3	38	274	23	0	0	4/19	11.91	32.22	2.22
10	Akhtar, Syed Rohail	18	78.1	7	296	23	0	0	4/23	12.87	20.39	3.79
11	Cairnes, Colin M	16	99.2	17	318	23	0	0	4/16	13.83	25.91	3.20
12	McGregor, Tyler	16	75.5	5	283	22	1	0	5/23	12.86	20.68	3.73
13	Mitchell, Kyle	15	126.5	27	337	22	2	0	5/22	15.32	34.59	2.66
14	Silva, Kavirathna D	19	109	13	375	21	0	0	3/14	17.86	31.14	3.44
15	van Run, Matthew W	17	80.2	18	257	20	0	0	3/12	12.85	24.10	3.20
16	Steward, Anthony J	22	116	21	335	20	0	0	3/51	16.75	34.80	2.89
17	Demelis, Nicholas	17	140.4	28	446	19	0	0	3/26	23.47	44.42	3.17
18	Diciero, Max	14	105.4	25	282	17	0	0	3/21	16.59	37.29	2.67
19	Medell, Ashley	13	78	21	179	16	1	0	5/9	11.19	29.25	2.29
20	Williams, Lachy	14	118.2	19	403	16	0	0	3/25	25.19	44.38	3.41
21	Williams, Dave	9	64	10	193	15	0	0	4/21	12.87	25.60	3.02
22	Nandury, Subramanyam	15	101.4	13	360	15	0	0	3/35	24.00	40.67	3.54
23	Douglas, James	9	59	5	241	14	0	0	4/33	17.21	25.29	4.08
24	Paevere, Jasper	15	68	10	232	12	0	0	3/23	19.33	34.00	3.41
25	Cairnes, Akira	12	63.5	1	285	12	0	0	3/41	23.75	31.92	4.46
26	Watson, Matthew	5	39	12	95	11	0	0	4/10	8.64	21.27	2.44
27	Perkins, Matthew J	21	46.1	7	116	11	0	0	3/8	10.55	25.18	2.51
28	Campbell, Finn	8	86.5	18	248	11	0	0	3/20	22.55	47.36	2.86
29	Skate, Andrew N	16	50	5	173	10	0	0	3/4	17.30	30.00	3.46
30	Ali, Shayan	9	63	6	247	10	0	0	3/14	24.70	37.80	3.92

TOP RUN SCORERS EXCEEDING 100 RUNS

	Player	МАТ	INN	NO	100s	50s	0s	4s	6s	HS	RUNS	AVE
1	Steward, Anthony J	22	21	1	0	5	2	63	9	85	524	26.20
2	Demelis, Nicholas	17	16	2	1	2	2	65	13	126	518	37.00
3	Silva, Kavirathna D	19	18	0	1	1	1	51	19	134	481	26.72
4	Pizzey, David S	22	22	3	1	0	2	60	4	101	468	24.63
5	Skate, Andrew N	16	17	1	0	4	2	72	0	83	468	29.25
6	Kayser, Alex	18	20	2	0	2	2	39	1	79	451	25.06
7	Matthews, Jason	11	14	1	1	2	1	60	0	101*	446	34.31
8	Miller, Elliott	14	17	0	0	3	0	54	0	62	434	25.53
9	Perkins, Matthew J	21	20	3	0	1	1	37	1	90*	395	23.24
10	Smith, Evan	13	16	1	0	4	5	48	1	88	392	26.13
11	Phelps, Rohan J	20	18	4	0	2	2	40	11	57	379	27.07
12	Akhtar, Syed Rohail	18	15	0	0	2	4	44	4	70	343	22.87
13	Carey, Beau	10	13	1	0	1	1	41	6	58	324	27.00
14	Pearce, John G	18	16	2	0	2	1	23	2	67	303	21.64
15	Kabier, Tabark	15	18	1	0	0	0	38	3	45*	302	17.76
16	van Run, Matthew W	17	12	1	0	2	1	27	14	61	299	27.18
17	Watson, Tom R	10	13	2	0	2	2	29	2	58	294	26.73
18	Noss, Sam	11	11	2	0	2	2	24	5	99*	272	30.22
19	Proud, Blake	18	20	3	0	0	0	26	0	40	271	15.94
20	Dewey, Derek J	14	16	0	0	1	0	31	1	55	262	16.38
21	Sagoe-Crentsil, Matthew	14	13	0	0	1	2	22	4	82	239	18.38
22	Jones, Charles	14	16	4	0	0	3	29	0	41	238	19.83
23	Mwayenga, Waddington	14	14	2	0	1	2	28	6	87	231	19.25
24	Heddle, David	13	15	0	0	1	3	17	0	57	227	15.13
25	Phillips, Andrew H	16	14	2	0	1	3	34	4	59*	221	18.42
26	Diciero, George	9	12	0	0	1	3	23	0	53	193	16.08
27	Crimmins, Sam B	7	8	1	0	0	0	22	0	40	172	24.57
28	Hanrahan, Daniel	15	15	2	0	1	3	21	0	57	171	13.15
29	Corrigan, John R	17	17	2	0	1	3	13	0	70	164	10.93
30	Stringer, Michael A	13	11	3	0	0	3	13	10	34*	162	20.25
31	Mitchell, Kyle	15	15	3	0	0	4	18	0	40	158	13.17
32	Medell, Ashley	13	12	2	1	0	0	18	1	104	154	15.40
33	Azam, Irfan	14	13	2	0	0	2	16	1	36	151	13.73
34 25	Newing, Shaun	5	5	0	0 0	0	0	22	0	46	151	30.20
35	Kiran, Jai	18	14	1	-	0	1	18	0	34	149	11.46
36 27	Nandury, Subramanyam	15 14	14 14	6 1	0 0	0	1	16	2	42 31	146	18.25 10.69
37	Perkins, Jack	7	7	0	0	0 0	1 0	13	0 2	35	139	
38	Daniell, Wayne			-	-	-	-	15			128	18.29
39 40	Herbert, Stuart G Jackson, David A	21 11	13 11	5	0	0	1	10	0	45*	127 122	15.88
40 41		5	5	0 1	0 0	0 0	1	16 12	0 1	29 37*	122	11.09 29.75
41	Mott, William Yang, Alan	5 15	13	3	0	0	0 3	9	1	37 25*	119	29.75 11.70
42 43					0	1		13		25 59		16.43
43 44	Douglas, James Shepherd, Darcy	9 6	8 6	1 1	0	0	0	8	1 1	59 32	115 115	16.43 23.00
44 45	Chapman, Albert	18	18	2	0	0	0 3	о 7	0	32 19	108	23.00 6.75
45 46	Ross, Angus	10	14	2	0	0	0	0	0	19*	100	9.09
40	NUSS, Aliyus	14	14	3	0	U	0	U	U	19	100	9.09

TOP BOWLING PERFORMANCES FOR 2015-16

	Player	0	Μ	R	W	ELEVEN	ROUND	INNS	OPPONENT
1	Irfan Azam	16	4	27	6	First	3	1	Maccabi AJAX
2	Alexander Rusjan	9	2	27	6	Fourth	14	1	Maccabi AJAX
3	Waddington Mwayenga	16	4	55	6	First	12	1	Monash University
4	Waddington Mwayenga	31.4	5	109	6	First	GF	1	Parkville District
5	Ashley Medell	9	5	9	5	Third	19	1	Reds
6	Alexander Rusjan	8	1	15	5	Third	17	1	Parkville District
7	Kyle Mitchell	16	6	22	5	Second	3	1	Flemington Colts
8	Tyler McGregor	9	1	23	5	Fourth	11	1	Burnley CYMS
9	Kyle Mitchell	11.5	1	28	5	Second	GF	1	Flemington Colts
10	Waddington Mwayenga	16	3	38	5	First	SF	2	South Yarra
11	Waddington Mwayenga	17	4	58	5	First	7	1	South Yarra

TOP BATTING PERFORMANCES FOR 2015-16

	SCORE	PLAYER	ELEVEN	ROUND	INNS	OPPONENT
1	134	Kavirathna D Silva	Fifth	10	1	South Yarra
2	126	Nicholas Demelis	Second	11	1	Bentleigh
3	104	Ashley Medell	Third	2	1	Burnley CYMS
4	101	David S Pizzey	Fifth	16	1	Reds
5	101*	Jason Matthews	First	8	1	Yarra-United
6	99*	Sam Noss	Fourth	SF	1	Carnegie
7	90*	Matthew J Perkins	Fourth	18	1	Monash University
8	88	Evan Smith	First	12	2	Monash University
9	87	Waddington Mwayenga	First	11	1	South Yarra
10	85	Anthony J Steward	Fourth	7	1	Burnley CYMS
11	83	Andrew N Skate	Second	11	1	Bentleigh
12	82	Matthew Sagoe-Crentsil	Fifth	20	1	South Yarra
13	80	Kavirathna D Silva	Fourth	SF	1	Carnegie
14	79	Alex Kayser	Second	GF	2	Flemington Colts
15	74	Sam Noss	Fourth	GF	1	Gunbower United
16	70	Syed Rohail Akhtar	Third	7	1	Barnawartha North
17	70	Nicholas Demelis	Second	GF	2	Flemington Colts
18	70	John R Corrigan	Fifth	20	1	South Yarra
19	69	Andrew N Skate	Second	12	1	South Yarra
20	69*	Alex Kayser	Third	18	1	Indigos
21	68	Evan Smith	First	GF	1	Parkville District
22	68	Syed Rohail Akhtar	Fourth	20	1	Gunbower United
23	67	John G Pearce	Third	11	1	Sacred Heart
24	67*	Nicholas Demelis	Second	7	1	Bentleigh
25	66*	John G Pearce	Fifth	7	1	Thornbury Turf Strokers
26	64	Jason Matthews	First	, SF	2	South Yarra
27	63	Jason Matthews	First	6	1	Monash University
28	62	Elliott Miller	First	12	2	Monash University
29	61	Matthew W van Run	Fourth	GF	1	Gunbower United
30	60	Elliott Miller	First	9	1	Maccabi AJAX
31	59*	Andrew H Phillips	Second	12	1	South Yarra
32	59	James Douglas	Fourth	11	1	Burnley CYMS
33	59*	Evan Smith	First	1	1	Burnley CYMS
34	58	Beau Carey	First	7	1	South Yarra
35	58	Tom R Watson	Third	14	1	Sacred Heart
36	57	Daniel Hanrahan	Third	4	1	Monash University
37	57	Rohan J Phelps	Fifth	2	1	South Yarra
38	57	David Heddle	First	1	1	Burnley CYMS
39	56	Matthew W van Run	Fourth	8	1	South Yarra
40	56	Luke A La Fontaine	Fifth	2	1	South Yarra
40 41	56	Anthony J Steward	Fourth	PF	1	Sacred Heart
42	55	Derek J Dewey	First	4	1	Parkville District
42 43	55	Anthony J Steward	Fourth	9	1	Power House
43 44	55 54	Rohan J Phelps	Fifth	9 14	1	Thornbury Turf Strokers
44 45	54 54	Andrew N Skate	Second	6	1	South Yarra
45 46	53*	Andrew N Skate	Second	6	1	South Yarra
40 47	53			18	1	
		Anthony J Steward	Fourth			Monash University
48 40	53 53	Tom R Watson George Diciero	Third	10 12	1 1	Barnawartha North South Yarra
49 50		0	Second			
50	52 52	Elliott Miller	First	3	1	Maccabi AJAX
51	52 51	Evan Smith	First	9	1	Maccabi AJAX
52	51	Anthony J Steward	Fourth	11	1	Burnley CYMS

CATCHES FOR SEASON 2015-16

After reluctantly taking on the gloves early in the season, second X1 keeper Blake Proud ended up being involved in the most fielding dismissals for the season with a very healthy 31, the equal most since the 1999-2000 season! A dearth of keepers at the start of the season meant Blake was not the only player to take up the keeping responsibilities when not expecting to at the start of the season. David Pizzey and Matthew Perkins spent a fair amount of time behind the stumps this season and were clearly not too shabby at it with both finishing in the top 5 for fielding dismissals! If you didn't make this list let's just hope that it was because a chance didn't come your way, rather than it being due to fingers of butter.

	PLAYER	МАТ	TOTAL DISMISSALS	CATCHES NON WK	CATCHES WK	RUNNOUTS ASSISTED	RUNNOUTS UNASSISTED	STUMPINGS
1	Proud, Blake	18	31	1	21	5	0	4
2	Matthews, Jason	11	23	0	21	1	0	1
3	Kiran, Jai	18	22	0	18	2	0	2
4 5	Perkins, Matthew J Pizzey, David S	21 22	22 15	7 1	9 7	3 1	2 0	1 6
6	Bonaddio, Patrick	17	13	12	0	0	1	0
7	Steward, Anthony J	22	10	9	1	ĩ	0	0
8	Hanrahan, Daniel	15	10	7	0	0	2	1
9	Medell, Ashley	13	10	8	0	2	0	0
10	Mitchell, Kyle	15	10	7	0	2	1	0
11	Mwayenga, Waddington	14	10	8	0	1	1	0
12	Heddle, David	13	9	7	0	2	0	0
13 14	Skate, Andrew N Akhtar, Syed Rohail	16 18	9 8	9 8	0 0	0 0	0 0	0 0
14	Dewey, Derek J	18	8	3	4	1	0	0
16	Herbert, Stuart G	21	8	7	0	1	0	0
17	Phelps, Rohan J	20	8	5	2	0	1	0
18	Yang, Alan	15	8	6	0	1	1	0
19	Carey, Beau	10	7	7	0	0	0	0
20	Jackson, David A	11	7	2	3	2	0	0
21	Kayser, Alex	18	7	5	0	0	2	0
22 23	Ali, Shayan Cairnes, Colin M	9 16	6 6	3 6	0 0	1 0	2 0	0 0
23 24	Watson, Tom R	10	6	8 4	2	0	0	0
25	Cairnes, Akira	12	5	4	0	Ő	1	0
26	Corrigan, John R	17	5	5	0	0	0	0
27	Demelis, Nicholas	17	5	4	0	1	0	0
28	Paevere, Jasper	15	5	3	0	1	1	0
29	van Run, Matthew W	17	5	4	0	1	0	0
30	Jones, Charles	14	4	4	0	0	0	0
31 32	Leeder, Mark T McGregor, Tyler	14 16	4	4 1	0 0	0 3	0 0	0 0
33	Noss, Sam	10	4	4	0	0	0	0
34	Phillips, Andrew H	16	4	4	0	0	0	0
35	Ross, Angus	14	4	4	0	0	0	0
36	Sadler, John	12	4	3	0	1	0	0
37	Shepherd, Darcy	6	4	3	0	1	0	0
38	Silva, Kavirathna D	19	4	3	0	1	0	0
39 40	Smith, Evan Watson, Matthew	13 5	4	4 3	0 0	0 0	0 1	0 0
40	Burley, David L	15	3	3	0	0	0	0
42	Campbell, Finn	8	3	2	0	0	1	0
43	Crimmins, Sam B	7	3	3	0	0	0	0
44	Douglas, James	9	3	3	0	0	0	0
45	Kabier, Tabark	15	3	2	0	1	0	0
46	Pearce, John G	18	3	3	0	0	0	0
47 48	Pizzey, Eamon Sagoe-Crentsil, Matthew	11 14	3 3	2 2	0 0	0 1	1 0	0 0
49	Stringer, Michael A	13	3	3	0	0	0	0
50	Williams, Lachy	14	3	3	0	0	0	0
51	Ahsan, Ayeed	1	2	0	2	0	0	0
52	Avraam, Alex	5	2	2	0	0	0	0
53	Banova, Dean	5	2	2	0	0	0	0
54	Chapman, Albert	18	2	2	0	0	0	0
55 56	Chitale, Varun Daniell, Wayne	2 7	2 2	1	0 0	1 0	0 0	0 0
50 57	Diciero, George	9	2	2 2	0	0	0	0
58	Miller, Elliott	14	2	2	0	0	0	0
59	Mott, William	5	2	1	0 0	1	0	0
60	Nandury, Subramanyam	15	2	2	0	0	0	0
61	Obeysekera, Eranga C	5	2	0	1	1	0	0
62	Rusjan, Alexander	17	2	1	0	1	0	0
63	Sehgal, Akshat	10	2	1	0	0	1	0
64 65	Williams, Dave	9 1	2 1	1 1	0 0	1 0	0 0	0 0
65 66	Ali, Amsan Anderson, Corey B	1 3	1	1	0	0	0	0
67	Alderson, coley b Azam, Irfan	14	1	1	0	0	0	0
68	Blake, David A	1	1	0	1	0 0	0	0

	PLAYER	MAT	TOTAL DISMISSALS	CATCHES NON WK	CATCHES WK	RUNNOUTS ASSISTED	RUNNOUTS UNASSISTED	STUMPINGS
69	Dexter, Oliver	5	1	0	0	1	0	0
70	Diciero, Max	14	1	1	0	0	0	0
71	Grist, Peter	3	1	0	1	0	0	0
72	Holt, Peter T	2	1	1	0	0	0	0
73	Khan, Muneeb	4	1	0	0	1	0	0
74	La Fontaine, Luke A	2	1	1	0	0	0	0
75	Merrigan, Matthew J	1	1	1	0	0	0	0
76	Mott, Daniel	2	1	1	0	0	0	0
77	Nanayakkara, Dinusha S	2	1	1	0	0	0	0
78	Newing, Shaun	5	1	1	0	0	0	0
79	Perkins, Jack	14	1	1	0	0	0	0
80	Poyner, Jarryd	2	1	1	0	0	0	0
81	Schultz, Wayne	4	1	0	1	0	0	0

Mr. UNECONOMICAL - MOST RUNS HIT OFF ONE OVER

The bowlers copped some harsh treatment again this season, particularly the 5th X1 who make up just under half the list of bowlers who were smashed for 13 or more off an over this season. Seven of those overs came in round 1 when Gunbower United went to town in the debut game for the 5th X1, racking up 5-296 from their 45 overs! Four bowlers in the 5ths had the most runs hit off them in a single over this season with 18. Of these Benson Nardino probably takes the honours as chief pie chucker for the season. In that fifth X1 round 1 game his first over went for 18. Tumble clearly thought that was not too bad so he gave him another one. It went for 16, a clear improvement and definitely worth another over! Another 16 runs flew off his third and final over. Match figures 3 overs, no wickets for 50 runs! Waddy may have made a lot of opposition batsmen look silly this season taking 48 wickets for the season however he didn't get it all his own way this season appearing in this list 4 times, more than any other player! Better luck next year guys.

RUNS	BOWLER		OPPOSITION	RND	INNS	X1
18	A Steward	VS	Gunbower United	1	1	Fifth
18	A Yang	VS	South Yarra	2	1	Fifth
18	B Nardino	VS	Gunbower United	1	1	Fifth
18	D Pizzey	VS	Toorak Prahran	11	1	Fifth
17	S Akhtar	VS	Barnawartha North	7	1	Third
17	S Ali	VS	Bentleigh	7.2	1	Second
17	W Mwayenga	VS	Yarra United	5	1	First
16	B Nardino	VS	Gunbower United	1	1	Fifth
16	B Nardino	VS	Gunbower United	1	1	Fifth
16	J Ross	VS	Gunbower United	1	1	Fifth
16	K Silva	VS	Gunbower United	GF	1	Fourth
16	P Sinclair	VS	Toorak Prahran	17	1	Fifth
16	W Mwayenga	VS	Yarra United	5	1	First
15	D Williams	VS	Maccabi Ajax	9	1	Fifth
15	J Ross	VS	Burnley CYMS	7	1	Fourth
14	A Cairnes	VS	Reds	18	1	Third
14	A Phillips	VS	Flemington Colts	8	1	Second
14	A Yang	VS	South Yarra	20	1	Fifth
14	C Jones	VS	Maccabi Ajax	9	1	First
14	F Campbell	VS	Flemington Colts	GF	1	Second
14	l Azam	VS	Emmanuel South Oakleigh	10	1	First
14	J Sadler	VS	Toorak Prahran	11	1	Fifth
14	K Silva	VS	Thornbury Turf Strokers	7	1	Fifth
14	M Stringer	VS	Emmanual South Oakleigh	2	1	First
13	A Steward	VS	Gunbower United	1	1	Fifth
13	A Van Gerrevink	VS	Gunbower United	1	1	Fifth
13	A Yang	VS	South Yarra	2	1	Fifth
13	C Jones	VS	Emmanuel South Oakleigh	2	1	First
13	E Thomas	VS	Barnawartha North	7	1	Third
13	l Azam	VS	Yarra United	5	1	First
13	l Azam	VS	Yarra United	8	1	First
13	S Nandury	VS	South Yarra	2	1	Fifth
13	S Nandury	VS	Maccabi Ajax	9	1	Fifth
13	S Noss	VS	Monash Uni	13	1	Third
13	S Noss	VS	Gunbower United	20	1	Fourth
13	T McGregor	VS	Sacred Heart	12	1	Fourth
13	W Mwayenga	VS	Monash Uni	12	1	First
13	W Mwayenga	VS	South Yarra	SF	1	First

BEST PARTNERSHIPS FOR EACH OF THE ELEVENS

*Minimum 25 runs.

OVER ALL ELEVENS

WICKET	P'SHIP	BATTERS	GRADE	ROUND	INN	OPPONENT
1	161	John Corrigan* - Matthew Sagoe-Crentsil	D Grade	20	1	South Yarra
2	127	Evan Smith - Elliott Miller*	A Grade	12	2	Monash University
3	71	Syed Rohail Akhtar - Matthew van Run*	D Grade	GF	1	Gunbower United
4	114	Kavirathna Silva* - James Douglas	D Grade	10	1	South Yarra
5	168	Andrew Skate - Nicholas Demelis*	A Reserve	11	1	Bentleigh
6	79*	Beau Carey* - Charles Jones*	A Grade	4	1	Parkville District
7	47	William Mott* - Waddington Mwayenga	A Grade	12	1	Monash University
8	108	Waddington Mwayenga - Irfan Azam*	A Grade	11	1	South Yarra
9	43	Irfan Azam* - Michael Stringer	A Grade	11	1	South Yarra
9	43	Akshat Sehgal - Peter Grist*	D Grade	17	1	Toorak-Prahran
10	38*	Finn Campbell* - David Burley*	A Reserve	11	1	Bentleigh

Note: The 5th Wicket partnership between Andrew Skate and Nicholas Demelis is new record for the 5th wicket in any X1. It bettered the previous record of 167* which was set by Stephen Moloney and Clyde Smith against Flemington Kensington for the 1st X1 in 1986/87.

FIRST ELEVEN

WICKET	P'SHIP	BATTERS	ROUND	INN	OPPONENT
1	79	Evan Smith - Elliott Miller*	9	1	Maccabi AJAX
2	127	Evan Smith - Elliott Miller*	12	2	Monash University
3	54	Elliott Miller* - Jason Matthews	12	2	Monash University
4	84	Jason Matthews - Derek Dewey*	4	1	Parkville District
5	88	Derek Dewey - Beau Carey*	7	1	South Yarra
6	79*	Beau Carey* - Charles Jones*	4	1	Parkville District
7	47	William Mott* - Waddington Mwayenga	12	1	Monash University
8	108	Waddington Mwayenga - Irfan Azam*	11	1	South Yarra
9	43	Irfan Azam* - Michael Stringer	11	1	South Yarra
10	29	Michael Stringer - Lachy Williams*	GF	1	Parkville District

OTHER PARTNERSHIPS OF 50 RUNS AND OVER (1st X1)

WICKET	P'SHIP	BATTERS	ROUND	INN	OPPONENT
1	54	Jason Matthews* - Elliott Miller	SF	2	South Yarra
2	105	David Heddle - Evan Smith*	1	1	Burnley CYMS
2	57	Elliott Miller* - Evan Smith	3	1	Maccabi AJAX
4	70	Jason Matthews* - Derek Dewey	8	1	Yarra-United
5	62	Beau Carey - Charles Jones*	GF	2	Parkville District



Just some of the up and coming Juniors of YPCC.

SECOND ELEVEN

WICKET	P'SHIP	BATTERS	ROUND	INN	OPPONENT
1	67	Alex Kayser* - Tabark Kabier	2	1	Eastern Flow
2	69	Alex Kayser* - George Diciero	GF	2	Flemington Colts
3	62	Alex Kayser* - Andrew Skate	1	1	Indigos
4	92	George Diciero - Andrew Skate*	12	1	South Yarra
5	168	Andrew Skate - Nicholas Demelis*	11	1	Bentleigh
6	61	Nicholas Demelis - Tom Watson*	10	2	Indigos
7	44	Nicholas Demelis - Jai Kiran*	3	1	Flemington Colts
8	81	Kyle Mitchell - Andrew Phillips*	12	1	South Yarra
9	32	Andrew Phillips - Finn Campbell*	SF	1	Indigos
10	38*	Finn Campbell* - David Burley*	11	1	Bentleigh

OTHER PARTNERSHIPS OF 50 RUNS AND OVER (2nd XI)

WICKET	P'SHIP	BATTERS	ROUND	INN	OPPONENT
1	61*	Blake Proud* - Alex Kayser*	5.2	1	Sacred Heart
1	59	Blake Proud - Alex Kayser*	6	1	South Yarra
4	68	Andrew Skate - Kyle Mitchell*	3	1	Flemington Colts
4	61	Tabark Kabier* - Daniel Hanrahan	5.1	1	Sacred Heart
4	50	David Heddle - Andrew Skate*	11	1	Bentleigh
5	108	Alex Kayser* - Nicholas Demelis	GF	2	Flemington Colts
6	58	Nicholas Demelis* - Jai Kiran	5.1	1	Sacred Heart
8	60	Tom Watson* - Andrew Phillips*	SF	2	Indigos

THIRD ELEVEN

WICKET	P'SHIP	BATTERS	ROUND	INN	OPPONENT
1	87	Matthew Sagoe-Crentsil - Syed Rohail Akhtar*	7	1	Barnawartha North
2	72	Rohan Phelps* - Darcy Shepherd	9	1	Flemington Colts
3	65*	Tabark Kabier* - Daniel Hanrahan*	19	1	Reds
4	81	John Pearce - Sam Crimmins*	11	1	Sacred Heart
5		No partnerships of 25 run	s or greater	r	
6	78	Daniel Mott* - Varun Chitale	9	1	Flemington Colts
7	37*	Daniel Hanrahan* - Sam Crimmins*	20	2	Parkville District
8	60	Shayan Ali* - Matthew van Run	4	1	Monash University
9	31	Max Diciero* - Alexander Rusjan	SF	1	Flemington Colts
10		No partnerships of 25 run	s or greater	ſ	

OTHER PARTNERSHIPS OF 50 RUNS AND OVER (3rd XI)

WICKET	P'SHIP	BATTERS	ROUND	INN	OPPONENT
1	77	Matthew Sagoe-Crentsil – Ashley Medell*	2	1	Burnley CYMS
1	52	John Pearce - Tom Watson*	10	1	Barnawartha North
2	54	Tom Watson* - Darcy Shepherd	10	1	Barnawartha North
4	75	Alex Kayser* - John Pearce	18	1	Indigos
6	65	Daniel Hanrahan - Rohan Phelps*	4	1	Monash Uni

FOURTH ELEVEN

WICKET	P'SHIP	BATTERS	ROUND	INN	OPPONENT
1	117	Anthony Steward - Matthew Perkins*	18	1	Monash University
2	80	Anthony Steward - Syed Rohail Akhtar*	20	1	Gunbower United
3	71	Syed Rohail Akhtar - Matthew van Run*	GF	1	Gunbower United
4	48	Matthew van Run - Sam Noss*	SF	1	Carnegie
5	137	Sam Noss* - Kavirathna Silva	SF	1	Carnegie
6	60*	Sam Noss* - Rohan Phelps*	SF	1	Carnegie
7		No partnerships of 25 rur	ns or greater		
8		No partnerships of 25 rur	ns or greater		
9	26	Alexander Rusjan - Syed Rohail Akhtar*	1	1	Monash University
10		No partnerships of 25 rur	ns or greater		

OTHER PARTNERSHIPS OF 50 RUNS AND OVER (4th XI)

WICKET	P'SHIP	BATTERS	ROUND	INN	OPPONENT
1	80	Anthony Steward* - Matthew Perkins	9	1	Power House
1	76	Anthony Steward* - Matthew Perkins	11	1	Burnley CYMS
1	54	Anthony Steward* - Matthew Perkins	PF	1	Sacred Heart
1	50	Syed Rohail Akhtar* - David Pizzey	2	1	Carnegie
2	76*	Anthony Steward* - Matthew van Run*	13	1	Power House
5	68	Sam Noss* - Kavirathna Silva	PF	1	Sacred Heart
5	66	Sam Noss* - Kavirathna Silva	GF	1	Gunbower United
5	63	James Douglas* - Angus Ross	11	1	Burnley CYMS
5	54*	Angus Ross* - Jack Perkins*	2	1	Carnegie
5	52	Corey Anderson - Angus Ross*	9	1	Power House

FIFTH ELEVEN

WICKET	P'SHIP	BATTERS	ROUND	INN	OPPONENT
1	161	John Corrigan* - Matthew Sagoe-Crentsil	20	1	South Yarra
2	114	Rohan Phelps* - Luke La Fontaine	2	1	South Yarra
3	59	David Pizzey - Kavirathna Silva*	11	1	Toorak-Prahran
4	114	Kavirathna Silva* - James Douglas	10	1	South Yarra
5	63	John Pearce* - Haider Abbas	7	1	Thornbury Turf Strokers
6	72	David Pizzey - Stuart Herbert*	16	1	Reds
7	37	Stuart Herbert - Alan Yang*	16	1	Reds
8	61	Eamon Pizzey - Subramanyam Nandury*	11	1	Toorak-Prahran
9	43	Akshat Sehgal - Peter Grist*	17	1	Toorak-Prahran
10	29	John Corrigan - Subramanyam Nandury*	5	1	Monash University

Note: Seeing as though this is the first year that YPCC fielded a fifth X1 all the above partnerships are records for the fifth X1. The opening partnership of 161 between John Corrigan and Matthew Sagoe-Crentsil will take some beating seeing as though it was the equal second highest partnership for YPCC for the 1st wicket in the Clubs history!

OTHER PARTNERSHIPS OF 50 RUNS AND OVER (4th XI)

WICKET	P'SHIP	BATTERS	ROUND	INN	OPPONENT
1	85	Rohan Phelps* – David Jackson	14	1	Thornbury Turf Strokers
4	64*	Akshat Sehgal* - David Pizzey*	18	2	Maccabi Ajax
4	62	David Pizzey* - Albert Chapman	16	1	Reds
4	61*	David Pizzey* - Eamon Pizzey*	20	1	South Yarra
5	63	Akshat Sehgal - David Pizzey*	13	1	Parkville Districts
6	58	Kavirathna Silva* - Dean Banova	10	1	South Yarra
6	52*	John Pearce* - Subramanyam Nandury*	7	1	Thornbury Turf Strokers

BEST BATTING PARTNERSHIPS FOR EACH WICKET

OVER ALL ELEVENS

170*	1st	BP Maplestone (101*) / G. Whitson (45*)	Vs. Aberfeldie Park	North E	4th Eleven	1998/99
173*	2nd	JD Cofield (101*) / IJ Robertson (56*)	Vs. Reds	MCA C Grade	4th Eleven	2008/09
185*	3rd	Y Iqbal (104*) / JS Godrich (76*)	Vs. Powerhouse	MCA A Grade	1st Eleven	2014/15
219	4th	AM Brodie (202*) / DG Wright (69)	Vs. Highett	Senior A1	1st Eleven	2002/03
168	5th	AN Skate (83) / N Demelis (126)	Vs. Bentleigh	MCA A Res	2nd Eleven	2015/16
134	6th	TE Archbold (163) / MB Walshe (36)	Vs. Seddon	North C1	3rd Eleven	2002/03
138*	7th	TE Archbold (86*) / DJ Shirley (75*)	Vs. Spotswood	Senior A2	2nd Eleven	2002/03
126	8th	JE Moran (91) / AR Paulett (41)	Vs. Keilor	Senior Div.	1st Eleven	2003/04
110*	9th	KR Spargo (80) / AJ Steward (29)	Vs. Altona North	North B	2nd Eleven	1993/94
107	10th	SD Vance (38*) / MA Stringer (62)	Vs. Sunshine Druids	Snr Cntrl 2nds	2nd Eleven	2008/09

FIRST ELEVEN

145	1st	DJ Skate (63) / DP Biggs (50) / BA Coffey	(28) Vs. McKinnon	Senior Div	1st Eleven	2006/07
151	2nd	JG Pearce (72) / SJ Womersley (87)	Vs. Highett	Senior A1	1st Eleven	1997/98
185*	3rd	Y Iqbal (104*) / JS Godrich (76*)	Vs. Powerhouse	MCA A Grad	e1st Eleven	2014/15
219	4th	AM Brodie (202*) / DG Wright (69)	Vs. Highett	Senior A1	1st Eleven	2002/03
167*	5th	SG Moloney (107) / CT Smith (55)	Vs. Flemington Kensington	North A	1st Eleven	1986/87
115*	6th	BJJ O'Reilly (63) / E. Muscella (45)	Vs. Newport East	North A	1st Eleven	1984/85
99	7th	MG Malatt (29) / SG Moloney (94)	Vs. Flemington Kensington	North A1	1st Eleven	1994/95
126	8th	JE Moran (91) / AR Paulett (41)	Vs. Keilor	Senior Div	1st Eleven	2003/04
70	9th	PT Wayman (41) / TD Woolcock (26)	Vs. Newport East	North A	1st Eleven	1978/79#
82	10th	JE Moran (81) / KJ Rodgers (22*)	Vs. Old Essendon Grammar	Senior Div	1st Eleven	2003/04

SECOND ELEVEN

167	1st	LA La Fontaine (103) / IJ Robertson (54)	Vs. Sunshine Druids	Snr Cntrl 2nds	2nd Eleven	2007/08
153	2nd	DP Biggs (99) / DS Baker (64)	Vs. Chelsea	Senior 2nds	2nd Eleven	2003/04
176*	3rd	JV Harrington (62*) / JD Cofield (112*)	Vs. Nth Caulfield/Glenhuntly	Senior A2	2nd Eleven	2002/03
192	4th	SB Crimmins (178) / IR Gilbert (72)	Vs. Hoppers Crossing	Senior A2	2nd Eleven	2002/03#
168	5th	AN Skate (83) / N Demelis (126)	Vs. Bentleigh	MCA A Res	2nd Eleven	2015/16
92	6th	JG Pearce (50) / KJ Rodgers (44)	Vs. South Caulfield	Senior 2nds	2nd Eleven	2003/04
138*	7th	TE Archbold (86*) / DJ Shirley (75*)	Vs. Spotswood	Senior A2	2nd Eleven	2002/03
84	8th	C. Kent (40) / AH Phillips (74*)	Vs. Coles Sharks	MCA A Res	2nd Eleven	2014/15§
110*	9th	KR Spargo (80) / AJ Steward (29)	Vs. Altona North	North B	2nd Eleven	1993/94
107	10th	SD Vance (38*) / MA Stringer (62)	Vs. Sunshine Druids	Snr Cntrl 2nds	2nd Eleven	2008/09

THIRD ELEVEN

136	1st	E. Muscella (59) / ID Graham (54)	Vs. Old Paradians	North C	3rd Eleven	1983/84
136	1st	DJ Dewey (82) / AJ Steward (73)	Vs. Carnegie	MCA C Grad	e 3rd Eleven	2009/10
160	2nd	PT Sinclair (97) / G. Gamble (53)	Vs. Flemington Kensington	North D	3rd Eleven	1991/92#
147	3rd	JD Cofield (100*) / PJ Hodgson (70)	Vs. Old Paradians	North C1	3rd Eleven	2001/02
168	4th	DG Wooles (144) / BJ Wild (95)	Vs. Spotswood	North C1	3rd Eleven	1999/00§
119*	5th	JD Cofield (123*) / BJ Wild (50*)	Vs. Albion	North C1	3rd Eleven	1999/00
134	6th	TE Archbold (163) / MB Walshe (36)	Vs. Seddon	North C1	3rd Eleven	2002/03
129	7th	IK Kalubovila (100*) / AJ Steward (33)	Vs. Flemington	North C2	3rd Eleven	2006/07
111*	8th	J. Rubio (36) / RR Gration (61)	Vs. Royal Park Brunswick	North C	3rd Eleven	1983/84
65	9th	JR Marriott (35) / SR Zelez (12)	Vs. Hoppers Crossing	North C2	3rd Eleven	2006/07
55	10th	GC Down (54*) / AJ Steward (9)	Vs. Spotswood	North C2	3rd Eleven	2006/07

FOURTH ELEVEN

170*	1st	BP Maplestone (101*) / G. Whitson (45*)	Vs. Aberfeldie Park	North E	4th Eleven	1998/99
173*	2nd	JD Cofield (101*) / IJ Robertson (56*)	Vs. Reds	MCA C Grade	e4th Eleven	2008/09
128	3rd	DJ Haines (42) / BJJ O'Reilly (76)	Vs. Flemington	North C2	4th Eleven	2003/04
178	4th	RD Clancy (110) / JG Pearce (92)	Vs. Reds	MCA C Grade	e4th Eleven	2008/09
149	5th	PG Sinclair (77) / MJ Perkins (73)	Vs. East Malvern Tooronga	MCA C Grade	e4th Eleven	2012/13
109	6th	S Newing (57) / RJ Phelps (51)	Vs. Carnegie	MCA D Grade	e4th Eleven	2013/14
80	7th	RP Houghton (38*) / W. Smith (41)	Vs. St. Bernards	North E	4th Eleven	1998/99
80	7th	AJ Steward (51) / CA Cowland (25)	Vs. Old Essendon Grammar	North C2	4th Eleven	2005/06
74	8th	G Arnold (45*) / MJ Merrigan (31)	Vs. Sacred Heart	MCA D Grade	e4th Eleven	2012/13
63	9th	SQ Reza Ali (23) / PA Bernays (20)	Vs. Parkville District	North C2	4th Eleven	2003/04
49*	10th	GC Down (30*) / RJ Hudson (29*)	Vs. Flemington	North E	4th Eleven	1998/99

<u>FIFTH ELEVEN</u>

161	1st	J Corrigan (70) / M Sagoe-Crentsil (80)	Vs. South Yarra	MCA D Grade5th Eleven	2015/16
114	2nd	RJ Phelps (57) / LA La Fontaine (56)	Vs. South Yarra	MCA D Grade5th Eleven	2015/16
59	3rd	DS Pizzey (25) / KD Silva (45)	Vs. Toorak-Prahran	MCA D Grade5th Eleven	2015/16
114	4th	KD Silva (134) / J Douglas (22)	Vs. South Yarra	MCA D Grade5th Eleven	2015/16
63	5th	JG Pearce (66*) / H Abbas (22)	Vs. Thornbury Turf Strokers	MCA D Grade5th Eleven	2015/16
72	6th	DS Pizzey (101) / SG Herbert (30)	Vs. Reds	MCA D Grade5th Eleven	2015/16
37	7th	SG Herbert (30) / A Yang (25*)	Vs. Reds	MCA D Grade5th Eleven	2015/16
61	8th	E Pizzey (17) / S Nandury (42)	Vs. Toorak-Prahran	MCA D Grade5th Eleven	2015/16
43	9th	A Sehgal (9) / P Grist (29)	Vs. Toorak-Prahran	MCA D Grade5th Eleven	2015/16
29	10th	J Corrigan (6) / S Nandury (14*)	Vs. Monash University	MCA D Grade5th Eleven	2015/16

OTHER PARTNERSHIPS OF 100 AND OVER

161 1st J Corrigan (70) / M Sugos-Crentisl (80) Vs. South Yarra MCA D Grade 5h Eleven 2015/16 137 1st W Daniell (74) / G Diciero (50) Vs. Indigos MCA A Reserve 2nd Eleven 2014/15 131 1st W Daniell (74) / G Diciero (50) Vs. Indigos MCA A Reserve 2nd Eleven 1997.98 130 1st WG Trotter (52) / AF Facken (86) Vs. Altona North Senior A2 2nd Eleven 1997.93 126 1st JF Moran (106) / DP Biggs (36) Vs. Glenroy Amateurs Senior A1 1st Eleven 2002.03 122 1st S A Jones (45) / PJ Carroll (122*) Vs. Godon North C2 4th Eleven 2002.03 122 1st S A Grammins (66) / PG Sinclair (52) Vs. Glenroy Amateurs Senior A1 1st Eleven 2001.02 121 1st S A Loward (53) / MJ Lark (68) Vs. Sourd North C1 ard Eleven 2001.02 117 1st J Haires (30) Vs. Sourd Narkeurs North A 1st Eleven 2015/16 118 <td< th=""><th>161</th><th>1st</th><th>JD Cofield (110) / SA Jones (42)</th><th>Vs. Flemington</th><th>North D1</th><th>4th Eleven</th><th>2006/07</th></td<>	161	1st	JD Cofield (110) / SA Jones (42)	Vs. Flemington	North D1	4th Eleven	2006/07
137 1st IJ Robertson (112°) / Ŵ Mayagnga (67) Vs. Carnegie MCA A Reserve: 2nd Eleven 2008/09 135 1st WD Danida (14) / G Diciro (50) Vs. Indigos MCA A Reserve: 2nd Eleven 2014/15 130 1st MC Torter (52) / AF Focken (86) Vs. Rhona North Senior A2 2nd Eleven 1997/98 127 1st G. Gambie (56) / JD Cofield (67) Vs. Altona North Senior A1 1st Eleven 2014/15 125 1st JF Moran (106) / DB Biggs (36) Vs. Glernoy Amateurs Senior A1 1st Eleven 2012/03 122 1st SA Jones (45) / DI Carroll (122°) Vs. Soddon North C1 3rd Eleven 2001/01 121 1st SB Crimmins (66) / PS Tixers (90) Vs. Sonash University MCA D Grade 4th Eleven 2015/16 121 1st R. Conserved (41) / P Waynan (46) Vs. Stared Heart MCA C Grade 4th Eleven 2014/15 121 1st R. Conserved (41) / P Waynan (46) Vs. Stared Heart MCA C Grade 4th Eleven 2014/15 121 1st R. Robder (48) / D Biggs (75)		1st			MCA D Grade	5th Eleven	
131 1st W Daniell (74) / G Diciero (30) Vs. Indigos MCA A Reserve 2nd Eleven 2014/15 131 1st WC Trotler (52) / AF Focken (86) Vs. Rayal Park / Brunswick North C 2 2nd Eleven 1997/98 126 1st G Gamble (56) / JD Ofediel (67) Vs. Ajax North D 3rd Eleven 1991/92 126 1st T J Yoang (64) / L Mitchell (67) Vs. Ajax North C 2 4h Eleven 2002/03 125 1st T J Yoang (64) / L Mitchell (67) Vs. Royal Park / Brunswick VTCA T20 T20 Eleven 2013/14 122 1st SA Jones (45) / PG Cainel (52) Vs. Glenroy Amateurs Senior A1 1st Eleven 2002/03 122 1st SA Jones (46) / PT Sinclair (52) Vs. Glenroy Manateurs Senior A1 1st Eleven 2001/02 121 1st Skeward (53) / M Lanc (68) Vs. Spotswood North A 1st Eleven 2016/12 131 1st RE Chapman (40) / P Vrayma (46) Vs. Spotswood North A 1st Eleven 1983/94 131 1st <td></td> <td></td> <td></td> <td></td> <td></td> <td></td> <td></td>							
131 1st SPB Ocenden (99), DJ Haines (46) Vs. Royal Park / Brunswick. North C2 4th Elveen 200304 130 1st MC Troter (52) / AF Focken (86) Vs. Aliona North Senior A2 2nd Fleveen 1997.98 126 1st JE Moran (106) / DP Biggs (36) Vs. Glernoy Amateurs Senior A1 1st Eleven 200203 127 1st Of A (1) / Mitchell (67) Vs. Royal Park / Brunswick VTCA T20 120 e1 2013/14 122 1st SA Jones (45) / PJ Carroll (122°) Vs. Seddon North C2 4th Eleven 2001/03 117 1st DJ Haines (69) / OS Jiroscaftar (52) Vs. Spotswood North A 1st Eleven 2015/16 115 1st R. Toors (64) / PT Wayman (46) Vs. St. Bernards North A 1st Eleven 2014/18 116 1st Ref Carponan (40) / 1P Iverson (52) Vs. Spotswood North A 1st Eleven 1993/98 110 1st AF Rodder (48) / DP Biggs (75) Vs. Parkville District North A2 2nd Eleven 1997.980	135		• • •	6	MCA A Reserve	2nd Eleven	2014/15
130 1st MC Trother (32) / AF Focken (86) Vs. Ationa North Senior A2 2nd Eleven 1997/98 126 1st JE Moran (106) / DP Biggs (36) Vs. Gienroy Amateurs North D 3rd Eleven 1991/92 126 1st TJ Young (64) / L Mitchell (67) Vs. Royal Park / Brunswick VTCA 720 720 Eleven 2013/14 121 1st SA Jones (64) / PC Arroll (122°) Vs. Seddon North C2 4th Eleven 2002/03 122 1st SB Crimmins (66) / PG Sinclair (52) Vs. Glenroy Amateurs Senior A1 1st Eleven 2001/02 121 1st SB Crimmins (66) / PG Sinclair (52) Vs. Glenroy Amateurs North A 1st Eleven 201/02 124 1st R Jonescher (66*) / DS Pizzey (41) Vs. Spotswood North A 1st Eleven 1981/82 113 1st R Chapman (40) / D' Piggs (75) Vs. Glenroy North A 1st Eleven 1993/94 110 1st J. Davice (17) / RR Graino (54) Vs. Glenroy North A 1st Eleven 1993/94 110 <td></td> <td></td> <td></td> <td></td> <td>North C2</td> <td>4th Eleven</td> <td></td>					North C2	4th Eleven	
127 1st G. Gamble (56) / JD Cofield (67) Vs. Ajax North D 3rd Eleven 1991/92 126 1st IE Moran (106) / DB Biggs (36) Vs. Glenroy Amateurs Senior A1 1st Eleven 2002/03 125 1st TJ Young (64) / LM tichcil (67) Vs. Royal Park / Brunswick VTCA T20 T20 Eleven 2013/14 122 1st Sh Alones (45) / PJ Carroll (122*) Vs. Glenroy Amateurs Senior A1 1st Eleven 2002/03 121 1st DJ Haines (35) / MJ Perkins (90) Vs. Spotswood North C1 3rd Eleven 2001/02 117 1st J G Pearce (65') / DS Tyzey (41) Vs. Suercd Heart MCA D Grade 4rt Eleven 2015/16 113 1st RE Chapman (40) / JP Iverson (52) Vs. Spotswood North D 3rd Eleven 1983/94 110 1st AF Hodder (48) / DP Biggs (75) Vs. Parkville District North A 1st Eleven 1993/94 110 1st DP Biggs (40) / DJ State (64) Vs. Chelsea Senior Div 1st Eleven 1995/96 111	130	1st			Senior A2	2nd Eleven	1997/98
126 1st IE Moran (106/ / DP Biggs (36) Vs. Glenroy Amateurs Senior A1 1st Eleven 2002/03 125 1st TJ Yong (64) / L Mitchell (67) Vs. Royal Park / Brunswick VTC A20 T20 Eleven 2002/03 122 1st SA Iones (45) / PI Carroll (122°) Vs. Glenroy Amateurs Senior A1 1st Eleven 2002/03 122 1st SB Crimmins (66) / PG Sinclair (52) Vs. Glenroy Amateurs Senior A1 1st Eleven 2002/03 123 1st JD Hännes (39) / DA Lance (88) Vs. Spotswood North A1 1st Eleven 2015/16 151 st R. Jones (66) / JPT Wayman (46) Vs. Subermads North A1 1st Eleven 2014/15 131 1st RE Chapman (40) / JP terson (52) Vs. Spotswood North A1 1st Eleven 1989/90 110 1st J. Davies (47) / RR Gration (54) Vs. Werribee North A2 2nd Eleven 1993/94 110 1st J. Bavies (A3) / JB Shate (64) Vs. Chelsa Senior A1 st Eleven 1998/99 110							
125 1st TJ Young (64) / L Mitchëll (67) Vs. Royal Park / Brunswick VTCA T20 T20 Eleven 2013/14 122 1st SA Jones (45) / PJ Caroll (122°) Vs. Soddon North C2 4th Eleven 2002/03 121 1st DJ Haines (39) / DA Lane (88) Vs. Spotswood North C1 3rd Eleven 2001/02 117 1st DJ Haines (39) / DA Lane (88) Vs. Spotswood North A 1st Eleven 2001/01 117 1st DJ Haines (33) / DJ Perkins (90) Vs. Shorth Liniversity MCA D Grade dt Helleven 1981/82 114 1st JG Pearce (66) / DS Pizzy (41) Vs. Sacred Heart MCA C Grade af Eleven 1981/82 110 1st RE Chapman (40) / JP Fuerson (52) Vs. Spotswood North A 1st Eleven 1983/94 110 1st J Davies (47) / R Gration (54) Vs. Parkville District North A2 2nd Eleven 1983/94 110 1st J Davies (47) / R Gration (57) Vs. Parkville District North A2 2nd Eleven 1995/96 110 1st J Boberson (69) / RM Dwyer (19) Vs. Meribourne City MCA C Grade 3r				•			
122 1st SA Jones ⁽⁴⁵⁾ / PI Carroll (122*) Vs. Sedion North C2 4th Eleven 2002/03 122 1st SB Crimmins (66) / PG Sinclair (52) Vs. Glenroy Amateurs Senior A1 1st Eleven 2001/02 117 1st DJ Haines (39) / DA Lane (88) Vs. Spotswood North C1 3rd Eleven 2001/01 117 1st AJ Steward (53) / MJ Perkins (90) Vs. St. Bernards North A 1st Eleven 1981/82 114 1st R Chaepman (40) / JP Iverson (52) Vs. Spotswood North A 1st Eleven 1981/90 111 1st SJ Womersley (68) / PG Sington (52) Vs. Spotswood North A 1st Eleven 1993/94 110 1st J. Davies (47) / RG Gration (54) Vs. Glenroy North A 1st Eleven 1993/94 110 1st J. Davies (47) / RG Gration (54) Vs. Werribre North C 3rd Eleven 1993/94 107 1st JE Morian (94) / AR Paulett (34) Vs. Highet Senior A1 1st Eleven 1999/90 107 1st							
122 1st SB Crimmins (66) / PG Sinclair (52) Vs. Glenroy Amateurs Senior A1 1st Eleven 2001/02 117 1st DJ Haines (39) / DA Lane (88) Vs. Spotswood North C1 3rd Eleven 2000/01 117 1st AJ Steward (53) / M Perkins (90) Vs. Stoared Heart MCA D Grade 4th Eleven 2015/16 114 1st IG Pearce (66°) / DS Tizzey (41) Vs. Stoared Heart MCA C Grade 3rd Eleven 2014/15 113 Ist RE Chapman (40) / JP Iverson (52) Vs. Spotswood North A 1st Eleven 1998/90 111 1st SJ Womersley (68) / BA Coffrey (40) Vs. Glenroy North A 1st Eleven 1995/96 110 1st J. Davies (47) / RR Gration (54) Vs. Chelsea Scinor A1 1st Eleven 2005/06 107 1st J. Bobertson (57) Vs. Parkville District North C 3rd Eleven 1998/90 107 1st J. Bobertson (67) / DP Biggs (72) Vs. Kuelsa North C 3rd Eleven 1998/90 107 1s						4th Eleven	2002/03
117 1st DJ Haines (39) / DA Lanc (88) Vs. Spotswood North C1 3rd Eleven 2000/01 117 1st AJ Steward (53) / MJ Perkins (90) Vs. Monash University MCA D Grade 4th Eleven 2015/16 115 1st R. Jones (64) / PT Wayman (46) Vs. St. Bernards North A 1st Eleven 1981/82 114 1st GP earce (66*) / DS Pizzey (41) Vs. Spotswood North A 1st Eleven 1989/90 111 1st R E Chapman (40) / PT Verson (52) Vs. Spotswood North A 1st Eleven 1993/94 110 1st A R Hodder (48) / DP Biggs (75) Vs. Parkville District North A 1st Eleven 1995/96 110 1st J. Davies (47) / RR Gration (54) Vs. Weribee North C1 srd Eleven 1995/96 110 1st J. Bobertson (67) Vs. Parkville District North A 1st Eleven 1995/96 111 Ist B A Focken (38) / I Bobertson (57) Vs. Melbourne City MCA C Grade 3rd Eleven 1999/90 11st B Moran (94) / A Paulett (34) </td <td></td> <td></td> <td></td> <td>Vs. Glenroy Amateurs</td> <td></td> <td></td> <td></td>				Vs. Glenroy Amateurs			
117 1st AJ Steward (53) / MJ Perkins (90) Vs. Monash University MCA D Grade 4th Eleven 2015/16 115 1st R. Jones (64) / PT Wayman (46) Vs. St. Bernards North A 1st Eleven 1981/82 114 1st IG Pearce (66*) / DS Pizzey (41) Vs. Spotswood North D 3rd Eleven 1981/82 111 1st RE Chapman (40) / P Iverson (52) Vs. Spotswood North D 3rd Eleven 1993/94 110 1st AR Hodder (48) / DP Biggs (75) Vs. Parkville District North D 3rd Eleven 1995/96 110 1st J. Davise (47) / RR Gration (54) Vs. Chelsea Scnior Div 1st Eleven 1998/90 107 1st JE Moran (94) / AR Paulett (34) Vs. Highett Senior A1 1st Eleven 1998/90 107 1st II Robertson (69), PM Biggs (72) Vs. State Bank North B 2nd Eleven 1994/95 106 1st G. Gamble (24) / P. Braggando (64) Vs. State Bank North C 3rd Eleven 1992/93 105 <							
115 Ist R. Jones (64) / PT Wayman (46) Vs. St. Bernards North A 1 st Eleven 1981/82 114 1st IG Pearce (66*) / DS Pizzey (41) Vs. Sacred Heart MCA C Grade 3rd Eleven 2014/15 113 1st RE Chapman (40) / JP Iverson (52) Vs. Spotswood North D 3rd Eleven 1989/90 110 1st AR Hoder (48) / PB Biggs (75) Vs. Parkville District North A 1st Eleven 1995/96 100 1st J. Davies (47) / RR Gration (54) Vs. Parkville District North D 3rd Eleven 1995/96 107 1st JE Moran (94) / AR Paulett (34) Vs. Enerville District North C 3rd Eleven 1998/99 107 1st JE Moran (94) / AR Paulett (34) Vs. Highet Senior A1 1st Eleven 1998/99 106 1st G. Gamble (24) / P. Bragagnolo (64) Vs. State Bank North A 2nd Eleven 1989/90 106 1st GA Anderson (27) / DP Biggs (72) Vs. Keilor North A 3rd Eleven 1994/95 101				1			
1141stJG Pearce (66° / DS Pizzey (41)Vs. Sacred HeartMCA C Grade3rd Eleven2014/151131stRE Chapman (40) / JP Iverson (52)Vs. SpotswoodNorth D3rd Eleven1993/901111stSJ Womersley (68) / BA Coffey (40)Vs. GlenroyNorth A1st Eleven1993/941101stAR Hodder (48) / DP Biggs (75)Vs. Parkville DistrictNorth A2nd Eleven1995/961001stDP Biggs (46) / DJ Skate (64)Vs. WerribeeNorth D3rd Eleven1995/961071stAF Focken (38) / J Robertson (57)Vs. Parkville DistrictNorth C3rd Eleven1998/901071stJE Moran (94) / AR Paulett (34)Vs. HighettSenior A11st Eleven1998/901071stJ Robertson (59) RM Dwyer (19)Vs. Melbourne CityMCA C Grade3rd Eleven2012/131061stG. Gamble (24) / P. Bragganolo (64)Vs. State BankNorth A2nd Eleven1993/951051stD. Moloney (70) / H Ryan (29)Vs. Newport EastNorth A2nd Eleven1992/931031stKE Sutherhand (64) / R L Marks (54)Vs. Williamstown CYMSSenior A22nd Eleven2009/101031stMJ Perkins (50° / AR Paulett (66)Vs. Royal Park / BrunswickSenior A22nd Eleven2009/101031stKE Sutherhand (64) / R Paulett (66)Vs. Royal Park / BrunswickSenior A22nd Eleven2009/101041stGM Brown (56						1st Eleven	
113 1st RE Chapman (40) / IP Iveron (52) Vs. Spotswood North D 3rd Eleven 1989/90 111 1st SJ Womersley (68) / BA Coffey (40) Vs. Glenroy North A 1st Eleven 1993/94 110 1st AR Hodder (48) / DP Biggs (75) Vs. Parkville District North D 3rd Eleven 1995/96 109 1st DP Biggs (46) / DJ Skate (64) Vs. Chelsea Senior Div 1st Eleven 1998/90 107 1st AF Focken (38) / II Robertson (57) Vs. Barkville District North C 3rd Eleven 1998/90 106 1st G. Gamble (24) / P. Bragagnolo (64) Vs. State Bank North B 2nd Eleven 1989/90 106 1st G. Anderson (77) / DP Biggs (72) Vs. Keilor North A2 2nd Eleven 1992/93 106 1st KE Sutherland (64) / R. L Marks (54) Vs. Williamstown CYMS Senior Div 1st Eleven 209/10 103 1st KE Sutherland (66) Vs. Newport East North C 3rd Eleven 209/10 103 1s			• • • •	Vs. Sacred Heart	MCA C Grade	3rd Eleven	2014/15
111 1st SJ Womersley (68) / BA Coffey (40) Vs. Clenroy North A 1st Eleven 1993/94 110 1st A R Hodder (48) / DP Biggs (75) Vs. Parkville District North A2 2nd Eleven 1995/96 100 1st J. Davise (47) / RR Gration (54) Vs. Werribee North D 3rd Eleven 1997/980 107 1st DP Biggs (46) / DJ Skate (64) Vs. Chelsea Senior A1 1st Eleven 1998/99 107 1st JE Moran (94) / AR Paulett (34) Vs. Highett Senior A1 1st Eleven 1998/99 106 1st G. Gamble (24) / P. Bragagnolo (64) Vs. Melbourne City MCA C Grade 3rd Eleven 1992/93 106 1st G. Gamble (24) / P. Braggnolo (64) Vs. State Bank North A2 2nd Eleven 1992/93 105 1st D. Moloney (70) / JH Rym (29) Vs. Newport East North C3 3rd Eleven 2009/10 103 1st KE Sutherland (64) / RL Marks (54) Vs. Burnley CYMS MCA C Grade 3rd Eleven 2009/10 103	113	1st	• • • •	Vs. Spotswood	North D	3rd Eleven	1989/90
1101stAR Hodder ($\frac{48}{9}$) /D Biggs (75)Vs. Parkville DistrictNorth A22nd Eleven1995/961101stJ. Davies (47) /RG Gration (54)Vs. WerribeeNorth D3rd Eleven1979/801091stDP Biggs (46) /DI State (64)Vs. ChelseaSenior Div1st Eleven1998/991071stAF Focken (38) /U Robertson (57)Vs. Parkville DistrictNorth C3rd Eleven1998/991071stI B Moran (94) /AR Paulett (34)Vs. HighettSenior A11st Eleven1999/001071stI B Koran (94) /AR Paulett (34)Vs. HighettMCA C Grade3rd Eleven1998/991061stG. Gamble (24) / P. Bragagnolo (64)Vs. State BankNorth A22nd Eleven1982/901061stG. Anderson (27) /D P Biggs (72)Vs. KeilorNorth A22nd Eleven1994/951051stD. Molory (70) / JH Ryan (29)Vs. Newport EastNorth C3rd Eleven1992/931031stKE Sutherland (64) / RL Marks (54)Vs. Williamstown CYMSSenior A22nd Eleven1996/971031stCM Brown (55) / JD Dewey (52 Vs. Parkville DistrictMCA C Grade3rd Eleven2009/101011stDJ Dewey (43) / A Steward (47)Vs. Parkville DistrictMCA C Grade3rd Eleven2009/101011stGH Perraton (54 / S. Hibbert (45)Vs. La Trobe UniversityNorth A1st Eleven2002/03101<	111	1st	· · · · · · · · · · · · · · · · · · ·	-	North A	1st Eleven	1993/94
110 1st J. Davies (47) / RR Gration (54) Vs. Werribee North D 3rd Eleven 1979/80 109 1st DP Biggs (46) / DJ Skate (64) Vs. Chelsea Senior Div 1st Eleven 2005/06 107 1st JE Moran (94) / AR Paulett (34) Vs. Parkville District North C 3rd Eleven 1998/09 107 1st JE Moran (94) / AR Paulett (34) Vs. Highett Senior A1 1st Eleven 1999/00 106 1st G. Gamble (24) / P. Bragagnolo (64) Vs. State Bank North B 2nd Eleven 1992/93 106 1st GA Anderson (27) / DP Biggs (72) Vs. Keilor North C 3rd Eleven 1992/93 103 1st MJ Perkins (50') / JG Pearce (76) Vs. Burnley CYMS MCA D Grade 4th Eleven 2013/14 103 1st MJ Perkins (50') / JG Pearce (76) Vs. Barkville District MCA C Grade 3rd Eleven 1996/97 102 1st AJ Steward (65) / DJ Dewey (52) Vs. Parkville District MCA C Grade 3rd Eleven 2009/10 101<			• • • • • • •			2nd Eleven	1995/96
1091stDP Biggs (46) / DJ Skate (64)Vs. ChelseaSenior Div1st Eleven2005/061071stAF Focken (38) / IJ Robertson (57)Vs. Parkville DistrictNorth C3rd Eleven1998/991071stIJ Robertson (69) / RM Dwyer (19)Vs. Melbourne CityMCA C Grade3rd Eleven1999/001061stG. Gamble (24) / P. Bragagnolo (64)Vs. State BankNorth B2nd Eleven1998/901061stG. Anderson (27) / DP Biggs (72)Vs. KeilorNorth A22nd Eleven1992/931051stD. Moloney (70) / JH Ryan (29)Vs. Newport EastNorth C3rd Eleven2009/101031stKE Sutherland (64) / RL Marks (54)Vs. Williamstown CYMSSenior Div1st Eleven2013/141031stCM Brown (56) / AR Paulett (66)Vs. Barkville DistrictMCA C Grade4th Eleven2009/101011stDJ Dewey (43) / AJ Steward (47)Vs. Parkville DistrictMCA C Grade3rd Eleven2009/101011stGH Perraton (54) / S. Hibbert (45)Vs. La Trobe UniversityNorth A1st Eleven2012/131632ndJT Altus (105) / RG Degnan (60)Vs. Old ParadiansNorth C3rd Eleven2009/101011stM Rush (59) / T Patterson (51)Vs. Barnawartha NorthMCA A Grade4th Eleven2012/141632ndJT Altus (105) / RG Degnan (60)Vs. Old ParadiansNorth C13rd Eleven2002/031542ndGP Smi				Vs. Werribee			1979/80
1071stAF Focken $(38) / IJ$ Robertson (57) Vs. Parkville DistrictNorth C3rd Eleven1998/991071stJE Moran $(94) / AR$ Paulett (34) Vs. HighettSenior A11st Eleven1999/001071stIJ Robertson $(69) / RM$ Dwyer (19) Vs. Melbourne CityMCA C Grade3rd Eleven1989/901061stG. Gamble $(24) / P.$ Bragagnolo (64) Vs. State BankNorth B2nd Eleven1989/901061stG. Anderson $(27) / DP$ Biggs (72) Vs. KeilorNorth A22nd Eleven1992/931031stKE Sutherland $(64) / RL$ Marks (54) Vs. Weilport EastNorth C3rd Eleven2009/101031stKE Sutherland $(64) / RL$ Marks (54) Vs. Burley CYMSMCA D Grade4th Eleven2013/141031stCM Brown $(56) / JR$ Pearce (76) Vs. Barkville DistrictMCA C Grade3rd Eleven2009/101011stDJ Dewey $(43) / AJ$ Steward (47) Vs. Parkville DistrictMCA C Grade3rd Eleven2009/101011stGH Perraton $(54) / S$. Hibbert (45) Vs. La Trobe UniversityNorth A1st Eleven2012/131031stGH Perraton $(54) / S$. Hibbert (45) Vs. Carnobe UniversityNorth A1st Eleven2009/101011stGH Perraton $(54) / S$. Hibbert (45) Vs. La Trobe UniversityNorth A1st Eleven2012/131031stGH Derston $(55) / DJ$ Dewey (52) Vs. La Trobe UniversityNorth C3rd Ele							
107 1st JE Moran (94) / AR Paulett (34) Vs. Highett Senior A1 1st Eleven 1999/00 107 1st JJ Robertson (69) / RM Dwyer (19) Vs. Melbourne City MCA C Grade 3rd Eleven 2012/13 106 1st G. Gamble (24) / P. Bragagnolo (64) Vs. State Bank North B2 2nd Eleven 1989/90 106 1st G. Anderson (27) / DP Bigs (72) Vs. Keilor North A2 2nd Eleven 1992/93 103 1st D. Moloney (70) / JH Ryan (29) Vs. Newport East North C 3rd Eleven 2009/10 103 1st CM Brown (56) / AR Paulett (66) Vs. Burnley CYMS MCA D Grade 4th Eleven 2013/14 103 1st CM Brown (56) / AR Paulett (66) Vs. Parkville District MCA C Grade 3rd Eleven 2009/10 101 1st DJ Dewey (43) / AJ Steward (47) Vs. La Trobe University MCA C Grade 3rd Eleven 2009/10 101 1st GH Perraton (54) / S. Hibbert (45) Vs. La Trobe University North A 1st Eleven 2002/03						3rd Eleven	
1071stIJ Robertson (69)/ RM Dwyer (19)Vs. Melbourne CityMCA C Grade3rd Eleven2012/131061stG. Gamble (24)/ P. Bragagnolo (64)Vs. State BankNorth B2nd Eleven1989/901051stG. Anderson (27) / DP Biggs (72)Vs. KeilorNorth A22nd Eleven1994/951051stD. Moloney (70) / JH Ryan (29)Vs. Newport EastNorth C3rd Eleven1992/931031stKE Sutherland (64) / RL Marks (54)Vs. Williamstown CYMSSenior Div1st Eleven2009/101031stKE Sutherland (64) / RL Marks (54)Vs. Burnley CYMSMCA D Grade4th Eleven2013/141031stCM Brown (56) / AR Paulett (66)Vs. Burnley CYMSSenior A22nd Eleven2096/971021stAJ Steward (65) / DJ Dewey (52)Vs. Parkville DistrictMCA C Grade3rd Eleven2009/101011stDJ Dewey (43) / AJ Steward (47)Vs. Parkville DistrictMCA C Grade3rd Eleven2009/101011stM Rush (59) / T Patterson (51)Vs. Barnawartha NorthMCA D Grade4th Eleven2012/131632ndJT Altus (105) / RG Degnan (60)Vs. Old Essendon GrammarNorth C13rd Eleven1994/951512ndDG Wooles (74) / BJ Wild (90)Vs. CarnegieMCA A Grade1st Eleven1994/951512ndDA Blake (82) / DA Lane (69)Vs. Sunshine YCWNorth C13rd Eleven1994/951512ndD A Blake (8	107	1st		Vs. Highett	Senior A1	1st Eleven	1999/00
1061stG. Gamble (24) / P. Bragagnolo (64)Vs. State BankNorth B2nd Eleven1989/901061stGA Anderson (27) / DP Biggs (72)Vs. KeilorNorth A22nd Eleven1994/951051stD. Moloney (70) / JH Ryan (29)Vs. Newport EastNorth C3rd Eleven1992/931031stKE Sutherland (64) / RL Marks (54)Vs. Williamstown CYMSSenior Div1st Eleven2009/101031stMJ Perkins (50*) / JG Pearce (76)Vs. Burnley CYMSMCA D Grade4th Eleven2013/141031stCM Brown (56) / AR Paulett (66)Vs. Royal Park / BrunswickSenior A22nd Eleven1996/971021stAJ Steward (65) / DJ Dewey (52)Vs. Parkville DistrictMCA C Grade3rd Eleven2009/101011stGH Perraton (54) / S. Hibbert (45)Vs. La Trobe UniversityNorth A1st Eleven2012/131632ndJT Altus (105) / RG Degnan (60)Vs. Old ParadiansNorth C3rd Eleven2002/031542ndGP Smith (42) / BJ O'Reilly (103)Vs. Sushine YCWNorth C13rd Eleven1994/951512ndDG Wooles (74) / BJ Wild (90)Vs. Sanshine YCWNorth C13rd Eleven2004/111532ndJ McCartney (71) / Y Iqbal (79)Vs. CarnegieMCA A Grade1st Eleven2011/121272ndBT Usher (40) / P. Bragagnolo (84)Vs. Newport EastNorth B2nd Eleven2014/151382ndJ McCartney (71)	107	1st	IJ Robertson (69)/ RM Dwyer (19)	-	MCA C Grade	3rd Eleven	2012/13
1051stD. Moloney (70) / JH Ryan (29)Vs. Newport EastNorth C3rd Eleven1992/931031stKE Sutherland (64) / RL Marks (54)Vs. Williamstown CYMSSenior Div1st Eleven2009/101031stMJ Perkins (50*) / JG Pearce (76)Vs. Burnley CYMSMCA D Grade4th Eleven2013/141031stCM Brown (56) / AR Paulett (66)Vs. Royal Park / BrunswickSenior A22nd Eleven1996/971021stAJ Steward (65) / DJ Dewey (52)Vs. Parkville DistrictMCA C Grade3rd Eleven2009/101011stDJ Dewey (43) / AJ Steward (47)Vs. Parkville DistrictMCA C Grade3rd Eleven2009/101011stGH Perraton (54) / S. Hibbert (45)Vs. La Trobe UniversityNorth A1st Eleven2012/131632ndJT Altus (105) / RG Degnan (60)Vs. Old ParadiansNorth C24th Eleven2012/131542ndGP Smith (42) / BJ O'Reilly (103)Vs. Old ParadiansNorth C33rd Eleven1994/951512ndDG Wooles (74) / BJ Wild (90)Vs. Sunshine YCWNorth C13rd Eleven2000/011532ndJ McCartney (71) / Y Iqbal (79)Vs. CarnegieMCA A Grade1st Eleven2014/151382ndJ Mochartney (64)Vs. Maccabi AjaxMCA C Grade3rd Eleven2014/151382ndJ Mochartney (61)Vs. Newport EastNorth B2nd Eleven2014/151382ndH Shiler (40) / P. Bragagnolo	106	1st		•	North B	2nd Eleven	1989/90
1051stD. Moloney (70) / JH Ryan (29)Vs. Newport EastNorth C3rd Eleven1992/931031stKE Sutherland (64) / RL Marks (54)Vs. Williamstown CYMSSenior Div1st Eleven2009/101031stMJ Perkins (50*) / JG Pearce (76)Vs. Burnley CYMSMCA D Grade4th Eleven1996/971031stCM Brown (56) / AR Paulett (66)Vs. Royal Park / BrunswickSenior A22nd Eleven1996/971021stAJ Steward (65) / DJ Dewey (52)Vs. Parkville DistrictMCA C Grade3rd Eleven2009/101011stDJ Dewey (43) / AJ Steward (47)Vs. La Trobe UniversityNorth A1st Eleven2009/101011stGH Perraton (54) / S. Hibbert (45)Vs. La Trobe UniversityNorth A1st Eleven2002/131632ndJT Altus (105) / RG Degnan (60)Vs. Old ParadiansNorth C24th Eleven2012/131542ndGP Smith (42) / BJ O'Reilly (103)Vs. Old Essendon GrammarNorth C13rd Eleven1994/951512ndDG Wooles (74) / BJ Wild (90)Vs. Samshine YCWNorth C13rd Eleven2000/101532ndJ McCartney (71) / Y Iqbal (79)Vs. CarnegieMCA A Grade1st Eleven2014/151382ndJ Mochartney (69)Vs. Maccabi AjaxMCA C Grade3rd Eleven2011/121272ndBT Usher (40) / P. Bragagnolo (84)Vs. Newport EastNorth B2nd Eleven2014/151382ndJ Mochar	106	1st	GA Anderson (27) / DP Biggs (72)	Vs. Keilor	North A2	2nd Eleven	1994/95
1031stKE Sutherland $(64) / RL$ Marks (54) Vs. Williamstown CYMSSenior Div1st Eleven2009/101031stMJ Perkins $(50^*) / JG$ Pearce (76) Vs. Burnley CYMSMCA D Grade4th Eleven2013/141031stCM Brown $(56) / AR$ Paulett (66) Vs. Royal Park / BrunswickSenior A22nd Eleven1996/971021stAJ Steward $(65) / DJ$ Dewey (52) Vs. Parkville DistrictMCA C Grade3rd Eleven2009/101011stDJ Dewey $(43) / AJ$ Steward (47) Vs. Parkville DistrictMCA C Grade3rd Eleven2009/101011stGH Perraton $(54) / S$. Hibbert (45) Vs. La Trobe UniversityNorth A1st Eleven2012/131632ndJT Altus $(105) / RG$ Degnan (60) Vs. Old ParadiansNorth C24th Eleven2002/031542ndGP Smith $(42) / BJ$ O'Reilly (103) Vs. Old ParadiansNorth C13rd Eleven1994/951512ndDG Wooles $(74) / BJ$ Wild (90) Vs. SeddonNorth C13rd Eleven2000/011432ndJ McCartney $(71) / Y$ Iqbal (79) Vs. CarnegieMCA A Grade1st Eleven2011/121272ndBT Usher $(40) / P.$ Bragagnolo (84) Vs. Newport EastNorth B2nd Eleven1989/901232ndA N Skate $(79) / RL$ Marks (61) Vs. Melourne High School Old BoysSouth Div1st Eleven2015/161232ndAN Skate $(79) / RL$ Marks (61) Vs. WatsoniaSenior A11st Elev	105	1st		Vs. Newport East	North C	3rd Eleven	1992/93
1031stMJ Perkins (50^*) / JG Pearce (76) Vs. Burnley CYMSMCA D Grade4th Eleven2013/141031stCM Brown (56) / AR Paulett (66) Vs. Royal Park / BrunswickSenior A22nd Eleven1996/971021stAJ Steward (65) / DJ Dewey (52) Vs. Parkville DistrictMCA C Grade3rd Eleven2009/101011stDJ Dewey (43) / AJ Steward (47) Vs. Parkville DistrictMCA C Grade3rd Eleven2009/101011stDJ Dewey (43) / AJ Steward (47) Vs. Parkville DistrictMCA C Grade3rd Eleven2009/101011stGH Perraton (54) / S. Hibbert (45) Vs. La Trobe UniversityNorth A1st Eleven2012/131031stM Rush (59) / T Patterson (51) Vs. Barnawartha NorthMCA D Grade4th Eleven2012/131031stM Rush (59) / T Patterson (51) Vs. Old ParadiansNorth C24th Eleven2002/031542ndGP Smith (42) / BJ O' Reilly (103) Vs. Old ParadiansNorth C13rd Eleven1994/951512ndDG Wooles (74) / BJ Wild (90) Vs. SeddonNorth C13rd Eleven2000/011542ndJ McCartney (71) / Y Iqbal (79) Vs. CarnegieMCA A Grade1st Eleven2014/151382ndJ McCartney (71) / Y Iqbal (79) Vs. Maccabi AjaxMCA C Grade3rd Eleven2011/121272ndBT Usher (40) / P. Bragagnolo (84) Vs. Newport EastNorth B2nd Eleven<	103	1st	• • • • • •	-	Senior Div	1st Eleven	2009/10
1021stAJ Steward (65) / DJ Dewey (52)Vs. Parkville DistrictMCA C Grade3rd Eleven2009/101011stDJ Dewey (43) / AJ Steward (47)Vs. Parkville DistrictMCA C Grade3rd Eleven2009/101011stGH Perraton (54) / S. Hibbert (45)Vs. La Trobe UniversityNorth A1st Eleven1984/851011stM Rush (59) / T Patterson (51)Vs. Barnawartha NorthMCA D Grade4th Eleven2012/131632ndJT Altus (105) / RG Degnan (60)Vs. Old ParadiansNorth C24th Eleven2002/031542ndGP Smith (42) / BJ O'Reilly (103)Vs. Old Essendon GrammarNorth C3rd Eleven1994/951512ndDG Wooles (74) / BJ Wild (90)Vs. Sunshine YCWNorth C13rd Eleven1999/001512ndDA Blake (82) / DA Lane (69)Vs. CarnegieMCA A Grade1st Eleven2011/151382ndJ McCartney (71) / Y Iqbal (79)Vs. CarnegieMCA C Grade3rd Eleven2011/121272ndBT Usher (40) / P. Bragagnolo (84)Vs. Newport EastNorth B2nd Eleven1989/901272ndE Smith (88) / E Miller (62)Vs. Melbourne High School Old BoysSouth Div1st Eleven2015/161232ndAN Skate (79) / RL Marks (61)Vs. WatsoniaSenior A11st Eleven2010/111182ndID Graham (70) / LJ Aylward (46)Vs. La Trobe UniversityNorth B2nd Eleven1980/81	103	1st		Vs. Burnley CYMS	MCA D Grade	4th Eleven	2013/14
1011stDJ Dewey (43) / AJ Steward (47)Vs. Parkville DistrictMCA C Grade3rd Eleven2009/101011stGH Perraton (54) / S. Hibbert (45)Vs. La Trobe UniversityNorth A1st Eleven1984/851011stM Rush (59) / T Patterson (51)Vs. Barnawartha NorthMCA D Grade4th Eleven2012/131632ndJT Altus (105) / RG Degnan (60)Vs. Old ParadiansNorth C24th Eleven2002/031542ndGP Smith (42) / BJJ O'Reilly (103)Vs. Old Essendon GrammarNorth C3rd Eleven1994/951512ndDG Wooles (74) / BJ Wild (90)Vs. Sushine YCWNorth C13rd Eleven1999/001512ndDA Blake (82) / DA Lane (69)Vs. SeddonNorth C13rd Eleven2001/151432ndJ McCartney (71) / Y Iqbal (79)Vs. CarnegieMCA A Grade1st Eleven2014/151382ndIJ Robertson (94) / OB Jones (64)Vs. Maccabi AjaxMCA C Grade3rd Eleven2014/151272ndBT Usher (40) / P. Bragagnolo (84)Vs. Newport EastMCA A Grade1st Eleven2015/161232ndAN Skate (79) / RL Marks (61)Vs. Melbourne High School Old BoysSouth Div1st Eleven2010/111182ndID Graham (70) / LJ Aylward (46)Vs. La Trobe UniversityNorth B2nd Eleven1996/971182ndID Graham (70) / LJ Aylward (46)Vs. La Trobe UniversityNorth B2nd Eleven1980/81	103	1st	CM Brown (56) / AR Paulett (66)	Vs. Royal Park / Brunswick	Senior A2	2nd Eleven	1996/97
1011stGH Perraton (54) / S. Hibbert (45)Vs. La Trobe UniversityNorth A1st Eleven1984/851011stM Rush (59) / T Patterson (51)Vs. Barnawartha NorthMCA D Grade4th Eleven2012/131632ndJT Altus (105) / RG Degnan (60)Vs. Old ParadiansNorth C24th Eleven2002/031542ndGP Smith (42) / BJJ O'Reilly (103)Vs. Old Essendon GrammarNorth C3rd Eleven1994/951512ndDG Wooles (74) / BJ Wild (90)Vs. Sunshine YCWNorth C13rd Eleven1999/001512ndDA Blake (82) / DA Lane (69)Vs. SeddonNorth C13rd Eleven2000/011432ndJ McCartney (71) / Y Iqbal (79)Vs. CarnegieMCA A Grade1st Eleven2011/121272ndBT Usher (40) / P. Bragagnolo (84)Vs. Newport EastNorth B2nd Eleven1989/901272ndE Smith (88) / E Miller (62)Vs. Monash UniMCA A Grade1st Eleven2015/161232ndAN Skate (79) / RL Marks (61)Vs. Melbourne High School Old BoysSouth Div1st Eleven2010/111182ndID Graham (70) / LJ Aylward (46)Vs. La Trobe UniversityNorth B2nd Eleven1996/971182ndID Graham (70) / LJ Aylward (46)Vs. La Trobe UniversityNorth B2nd Eleven1980/81	102	1st	AJ Steward (65) / DJ Dewey (52)	Vs. Parkville District	MCA C Grade	3rd Eleven	2009/10
1011stM Rush (59) / T Patterson (51)Vs. Barnawartha NorthMCA D Grade4th Eleven2012/131632ndJT Altus (105) / RG Degnan (60)Vs. Old ParadiansNorth C24th Eleven2002/031542ndGP Smith (42) / BJJ O'Reilly (103)Vs. Old Essendon GrammarNorth C3rd Eleven1994/951512ndDG Wooles (74) / BJ Wild (90)Vs. Sunshine YCWNorth C13rd Eleven1999/001512ndDA Blake (82) / DA Lane (69)Vs. SeddonNorth C13rd Eleven2000/011432ndJ McCartney (71) / Y Iqbal (79)Vs. CarnegieMCA A Grade1st Eleven2011/121382ndIJ Robertson (94) / OB Jones (64)Vs. Newport EastNorth B2nd Eleven1989/901272ndE Smith (88) / E Miller (62)Vs. Monash UniMCA A Grade1st Eleven2015/161232ndAN Skate (79) / RL Marks (61)Vs. Melbourne High School Old BoysSouth Div1st Eleven2010/111182ndID Graham (70) / LJ Aylward (46)Vs. La Trobe UniversityNorth B2nd Eleven1996/971182ndID Graham (70) / LJ Aylward (46)Vs. La Trobe UniversityNorth B2nd Eleven1980/81	101	1st	DJ Dewey (43) / AJ Steward (47)	Vs. Parkville District	MCA C Grade	3rd Eleven	2009/10
1632ndJT Altus (105) / RG Degnan (60)Vs. Old ParadiansNorth C24th Eleven2002/031542ndGP Smith (42) / BJJ O'Reilly (103)Vs. Old Essendon GrammarNorth C3rd Eleven1994/951512ndDG Wooles (74) / BJ Wild (90)Vs. Sunshine YCWNorth C13rd Eleven1999/001512ndDA Blake (82) / DA Lane (69)Vs. SeddonNorth C13rd Eleven2000/011432ndJ McCartney (71) / Y Iqbal (79)Vs. CarnegieMCA A Grade1st Eleven2014/151382ndIJ Robertson (94) / OB Jones (64)Vs. Naccabi AjaxMCA C Grade3rd Eleven2011/121272ndBT Usher (40) / P. Bragagnolo (84)Vs. Newport EastNorth B2nd Eleven1989/901272ndE Smith (88) / E Miller (62)Vs. Monash UniMCA A Grade1st Eleven2015/161232ndAN Skate (79) / RL Marks (61)Vs. Melbourne High School Old BoysSouth Div1st Eleven2010/111182ndID Graham (70) / LJ Aylward (46)Vs. La Trobe UniversityNorth B2nd Eleven1996/97	101	1st	GH Perraton (54) / S. Hibbert (45)	Vs. La Trobe University	North A	1st Eleven	1984/85
1542ndGP Smith (42) / BJJ O'Reilly (103)Vs. Old Essendon GrammarNorth C3rd Eleven1994/951512ndDG Wooles (74) / BJ Wild (90)Vs. Sunshine YCWNorth C13rd Eleven1999/001512ndDA Blake (82) / DA Lane (69)Vs. SeddonNorth C13rd Eleven2000/011432ndJ McCartney (71) / Y Iqbal (79)Vs. CarnegieMCA A Grade1st Eleven2014/151382ndIJ Robertson (94) / OB Jones (64)Vs. Maccabi AjaxMCA C Grade3rd Eleven2011/121272ndBT Usher (40) / P. Bragagnolo (84)Vs. Newport EastNorth B2nd Eleven1989/901272ndE Smith (88) / E Miller (62)Vs. Monash UniMCA A Grade1st Eleven2015/161232ndAN Skate (79) / RL Marks (61)Vs. Melbourne High School Old BoysSouth Div1st Eleven2010/111182ndID Graham (70) / LJ Aylward (46)Vs. La Trobe UniversityNorth B2nd Eleven1980/81	101	1st	M Rush (59) / T Patterson (51)	Vs. Barnawartha North	MCA D Grade	4th Eleven	2012/13
1512ndDG Wooles (74) / BJ Wild (90)Vs. Sunshine YCWNorth C13rd Eleven1999/001512ndDA Blake (82) / DA Lane (69)Vs. SeddonNorth C13rd Eleven2000/011432ndJ McCartney (71) / Y Iqbal (79)Vs. CarnegieMCA A Grade1st Eleven2014/151382ndIJ Robertson (94) / OB Jones (64)Vs. Maccabi AjaxMCA C Grade3rd Eleven2011/121272ndBT Usher (40) / P. Bragagnolo (84)Vs. Newport EastNorth B2nd Eleven1989/901272ndE Smith (88) / E Miller (62)Vs. Monash UniMCA A Grade1st Eleven2015/161232ndAN Skate (79) / RL Marks (61)Vs. Melbourne High School Old BoysSouth Div1st Eleven2010/111182ndID Graham (70) / LJ Aylward (46)Vs. La Trobe UniversityNorth B2nd Eleven1980/81	163	2nd	JT Altus (105) / RG Degnan (60)	Vs. Old Paradians	North C2	4th Eleven	2002/03
1512ndDA Blake (82) / DA Lane (69)Vs. SeddonNorth C13rd Eleven2000/011432ndJ McCartney (71) / Y Iqbal (79)Vs. CarnegieMCA A Grade1st Eleven2014/151382ndIJ Robertson (94) / OB Jones (64)Vs. Maccabi AjaxMCA C Grade3rd Eleven2011/121272ndBT Usher (40) / P. Bragagnolo (84)Vs. Newport EastNorth B2nd Eleven1989/901272ndE Smith (88) / E Miller (62)Vs. Monash UniMCA A Grade1st Eleven2015/161232ndAN Skate (79) / RL Marks (61)Vs. Melbourne High School Old BoysSouth Div1st Eleven2010/111182ndPG Sinclair (63) / SJ Womersley (69*)Vs. La Trobe UniversityNorth B2nd Eleven1980/81	154	2nd	GP Smith (42) / BJJ O'Reilly (103)	Vs. Old Essendon Grammar	North C	3rd Eleven	1994/95
1432ndJ McCartney (71) / Y Iqbal (79)Vs. CarnegieMCA A Grade1st Eleven2014/151382ndIJ Robertson (94) / OB Jones (64)Vs. Maccabi AjaxMCA C Grade3rd Eleven2011/121272ndBT Usher (40) / P. Bragagnolo (84)Vs. Newport EastNorth B2nd Eleven1989/901272ndE Smith (88) / E Miller (62)Vs. Monash UniMCA A Grade1st Eleven2015/161232ndAN Skate (79) / RL Marks (61)Vs. Melbourne High School Old BoysSouth Div1st Eleven2010/111182ndPG Sinclair (63) / SJ Womersley (69*)Vs. WatsoniaSenior A11st Eleven1996/971182ndID Graham (70) / LJ Aylward (46)Vs. La Trobe UniversityNorth B2nd Eleven1980/81	151	2nd	DG Wooles (74) / BJ Wild (90)	Vs. Sunshine YCW	North C1	3rd Eleven	1999/00
1382ndIJ Robertson (94) / OB Jones (64)Vs. Maccabi AjaxMCA C Grade3rd Eleven2011/121272ndBT Usher (40) / P. Bragagnolo (84)Vs. Newport EastNorth B2nd Eleven1989/901272ndE Smith (88) / E Miller (62)Vs. Newport EastMCA A Grade1st Eleven2015/161232ndAN Skate (79) / RL Marks (61)Vs. Melbourne High School Old BoysSouth Div1st Eleven2010/111182ndPG Sinclair (63) / SJ Womersley (69*)Vs. WatsoniaSenior A11st Eleven1996/971182ndID Graham (70) / LJ Aylward (46)Vs. La Trobe UniversityNorth B2nd Eleven1980/81	151	2nd	DA Blake (82) / DA Lane (69)	Vs. Seddon	North C1	3rd Eleven	2000/01
1272ndBT Usher (40) / P. Bragagnolo (84)Vs. Newport EastNorth B2nd Eleven1989/901272ndE Smith (88) / E Miller (62)Vs. Monash UniMCA A Grade1st Eleven2015/161232ndAN Skate (79) / RL Marks (61)Vs. Melbourne High School Old BoysSouth Div1st Eleven2010/111182ndPG Sinclair (63) / SJ Womersley (69*)Vs. WatsoniaSenior A11st Eleven1996/971182ndID Graham (70) / LJ Aylward (46)Vs. La Trobe UniversityNorth B2nd Eleven1980/81	143	2nd	J McCartney (71) / Y Iqbal (79)	Vs. Carnegie	MCA A Grade	1st Eleven	2014/15
1272ndBT Usher (40) / P. Bragagnolo (84)Vs. Newport EastNorth B2nd Eleven1989/901272ndE Smith (88) / E Miller (62)Vs. Monash UniMCA A Grade1st Eleven2015/161232ndAN Skate (79) / RL Marks (61)Vs. Melbourne High School Old BoysSouth Div1st Eleven2010/111182ndPG Sinclair (63) / SJ Womersley (69*)Vs. WatsoniaSenior A11st Eleven1996/971182ndID Graham (70) / LJ Aylward (46)Vs. La Trobe UniversityNorth B2nd Eleven1980/81	138	2nd	IJ Robertson (94) / OB Jones (64)	Vs. Maccabi Ajax	MCA C Grade	3rd Eleven	2011/12
1232ndAN Skate (79) / RL Marks (61)Vs. Melbourne High School Old BoysSouth Div1st Eleven2010/111182ndPG Sinclair (63) / SJ Womersley (69*)Vs. WatsoniaSenior A11st Eleven1996/971182ndID Graham (70) / LJ Aylward (46)Vs. La Trobe UniversityNorth B2nd Eleven1980/81	127	2nd	BT Usher (40) / P. Bragagnolo (84)		North B	2nd Eleven	1989/90
1182ndPG Sinclair (63) / SJ Womersley (69*)Vs. WatsoniaSenior A11st Eleven1996/971182ndID Graham (70) / LJ Aylward (46)Vs. La Trobe UniversityNorth B2nd Eleven1980/81	127	2nd	E Smith (88) / E Miller (62)	Vs. Monash Uni	MCA A Grade	1st Eleven	2015/16
1182ndID Graham (70) / LJ Aylward (46)Vs. La Trobe UniversityNorth B2nd Eleven1980/81	123	2nd	AN Skate (79) / RL Marks (61)	Vs. Melbourne High School Old Boys	South Div	1st Eleven	2010/11
	118	2nd		Vs. Watsonia	Senior A1	1st Eleven	1996/97
115 2nd TJ Collits (59) / LJ Clancy (47) Vs. Ajax North D 3rd Eleven 1987/88		2nd		Vs. La Trobe University	North B	2nd Eleven	1980/81
	115	2nd	TJ Collits (59) / LJ Clancy (47)	Vs. Ajax	North D	3rd Eleven	1987/88

114	2nd	W Daniell (180*) / PG Sinclair (28)	Vs. Burnley CYMS	MCA D Grade	4th Eleven	2014/15
114	2nd	RJ Phelps (57) / LA La Fontaine (56)	Vs. South Yarra	MCA D Grade	5th Eleven	2015/16
113	2nd	AJ Sharrock (46) / AF Morrison (108*)	Vs. Newport East	Senior A2	2nd Eleven	1997/98
110	2nd	BJJ O'Reilly (86) / J Challis (40)	Vs. State Bank	North A	1st Eleven	1987/88
110	2nd	DM Gallagher (82) / DL Callinan (56)	Vs. Reds	MCA D Grade	4th Eleven	2009/10
105	2nd	ID Graham (48) / B. Fry (60)	Vs. Werribee	North B	2nd Eleven	1981/82
105	2nd	GH Perraton (50) / CW Hudson (45)	Vs. La Trobe University	North B	2nd Eleven	1985/86
105	2nd	D Heddle (57) / E Smith (59*)	Vs. Burnley CYMS	MCA A Grade	1st Eleven	2015/16
100	2nd	DP Biggs (47) / DG Wright (68)	Vs. Mentone	Senior Div	1st Eleven	2004/05
100	2nd 2nd	ZA Cameron (44) / DJ Tettman (55)	Vs. Williamstown CYMS	Senior 2nds	2nd Eleven	2009/10
179	3rd	PG Sinclair (102) / SJ Womersley (107*)	Vs. Old Essendon Grammar	Senior A1	1st Eleven	1996/97
148	3rd	Y Iqbal (161) / JS Godrich (65)	Vs. Parkville Districts	MCA A Grade	1st Eleven	2014/15
133	3rd	GB Hotton (38) / PA Dudderidge (86)	Vs. Glenroy Amateurs	North A	1st Eleven	1992/93
133	3rd	B. Fry (44) / GH Perraton (86)	Vs. Old Essendon Grammar	North A	1st Eleven	1992/93
132						
	3rd	DA Clements (120) / DP Biggs (59)	Vs. Seddon	Senior A2	2nd Eleven	2000/01
123	3rd	PF Staindl (67) / LJ Clancy (51)	Vs. Royal Park Brunswick	North D	3rd Eleven	1985/86
123	3rd	AR Paulett (70) / W. Mwayenga (78)	Vs. Tullamarine	North Div	1st Eleven	2011/12
122	3rd	DJ Shirley (73) / IJ Robertson (54)	Vs. Old Essendon Grammarians	North C2	3rd Eleven	2003/04
121	3rd	AM Brodie (68) / BJ Wild (62)	Vs. Seddon	Senior A2	2nd Eleven	2001/02
119	3rd	GH Moloney (74) / C. Macrae (45)	Vs. Highett	Senior Div	1st Eleven	1973/74
118	3rd	AM Brodie (79) / AJ Fowler (74*)	Vs. Melbourne High School Old Boys	Snr Central	2nd Eleven	2005/06
117*	3rd	Y Iqbal (77*) / JS Godrich (51*)	Vs. South Yarra	MCA A Grade	1st Eleven	2014/15
117	3rd	E Miller (33) / Y Iqbal (89)	Vs. South Yarra	MCA A Grade	1st Eleven	2014/15
113	3rd	GH Perraton (66) / B. Fry (40)	Vs. Old Paradians	North A	1st Eleven	1978/79
110	3rd	DP Biggs (78) / AM Brodie (72)	Vs. Royal Park Brunswick	Senior A1	1st Eleven	2002/03
109	3rd	SJ Johnson (54*) / RL Marks (56)	Vs. Royal Park Brunswick	North	1st Eleven	2012/13
107	3rd	L. Tennant (35) / X. Tanner (66)	Vs. Royal Park Brunswick	North A	1st Eleven	1983/84
106	3rd	L Mitchell (167*) / J Lane (26)	Vs. Seddon	North A2	2nd Eleven	2013/14
103	3rd	SJ Womersley (60) / JA Henry (52)	Vs. Beaumaris	Senior A1	1st Eleven	1997/98
102	3rd	MD Hotton (45) / MJ McIntosh (57)	Vs. Williamstown CYMS	Senior Div	1st Eleven	2009/10
101	3rd	PJ O'Dwyer (57) / AR Hodder (38)	Vs. Strathmore	North A2	2nd Eleven	1994/95
101	3rd	TJ Young (52) / L Mitchell (55)	Vs. Sunshine Druids	North A1	1st Eleven	2013/14
100	3rd	GP Wriedt (58) / PA Dudderidge (28)	Vs. Hoppers Crossing	North A	1st Eleven	1992/93
100	3rd	GH Moloney (84) / TD Woolcock (16)	Vs. Frankston	Senior Div	1st Eleven	1973/74
100	3rd	Y Iqbal (130) / C Courtney (45)	Vs. Burnley CYMS	MCA A Grade	1st Eleven	2014/15#
156	4th	TJ Young (114) / B Matthews (79*)	Vs. St Andrews	North A1	1st Eleven	2013/14
145	4th	SB Crimmins (74) / IR Gilbert (101*)	Vs. Sunshine United	Senior A2	2nd Eleven	2002/03§
137	4th	J. Farrell (56) / AJ Sharrock (69)	Vs. Hoppers Crossing	North A1	1st Eleven	1995/96§
136	4th	SJ Chappell (64) / A Langmaid (89)	Vs. Seddon	North C2	3rd Eleven	2007/08
135	4th	KP Steinmuller (117) / GC Down (29)	Vs. Yarraville Club	North C2	4th Eleven	2002/03
133	4th	AJ Sharrock (49) / BJJ O'Reilly (69)	Vs. Flemington Kensington	North A2	2nd Eleven	1995/96
129	4th	CA Hutton (65) / DA Harris (63)	Vs. Old Paradians	North E	4th Eleven	1998/99
122	4th	J. Rubio (37) / G. Scott (81)	Vs. North Carlton	North D	3rd Eleven	1979/80
122	4th	PJ O'Dwyer (71) / MC Trotter (63)	Vs. Aberfeldie	North B1	3rd Eleven	1996/97
120	4th	L Mitchell (167*) / G Arnold (23)	Vs. Seddon	North A2	2nd Eleven	2013/14
118	4th	KD Silva (134) / J Douglas (22)	Vs. South Yarra	MCA D Grade	5th Eleven	2013/14 2015/16
114		GH Moloney (57) / P. Wayman (48)	Vs. Brunswick District	Senior Div	1st Eleven	1973/74
110	4th	Off motolicy $(37)7$ r. Wayillall (40)	v 5. Druhswick District	Semon Div	1 St Eleven	17/3/14

109*	4th	AM Brodie (33*) / PJ Hodgson (79*)	Vs. Sunshine United	Senior A1	1st Eleven	2002/03§
108	4th	GH Moloney (52) / RR Gration (49)	Vs. Spotswood	North C	3rd Eleven	1984/85
107	4th	B. Fry (52) / N. Challis (51)	Vs. Carnegie	Senior 2nds	2nd Eleven	1977/78
106	4th	N Demelis (102)/ LR McBrien (36)	Vs. Footscray United	North Seconds	2nd Eleven	2012/13
106	4th	DM Kirby (85) / AJ Waddell (44)	Vs. Hoppers Crossing	North C2	4th Eleven	2000/01
105	4th	C Courtney (76) / Cal Kent (45)	Vs. Coles Sharks	MCA A Reserve	2nd Eleven	2014/15§
104	4th	GH Moloney (64) / C. Macrae (37)	Vs. Glenhuntly	Senior Div	1st Eleven	1974/75
104*	4th	PT Wayman (56) / CT Smith (46)	Vs. Flemington Kensington	North A	1st Eleven	1980/81
102	4th	SJ Womersley (103*) / AJ Sharrock (49)	Vs. Altona North	Senior A1	1st Eleven	1997/98
101	4th	G Preston (34) / BJJ O'Reilly (91)	Vs. Spotswood	North A	1st Eleven	1986/87
167*	5th	SG Moloney (107) / CT Smith (55)	Vs. Flemington Kensington	North A	1st Eleven	1986/87
165	5th	BL Gunn (104) / R. Kelly (53)	Vs. Flemington Kensington	North B	2nd Eleven	1985/86
163	5th	BJJ O'Reilly (95) / X. Tanner (66)	Vs. Kensington District	North A	1st Eleven	1984/85
137	5th	S Noss (99*) / KD Silva (80)	Vs. Carnegie	MCA D Grade	5th Eleven	2015/16§
130	5th	SG Moloney (50) / LG Myles (76)	Vs. South Yarra	North A1	1st Eleven	1994/95
128	5th	B. Wayman (65) / L. Tennant (56)	Vs. Old Paradians	North A	1st Eleven	1983/84
124*	5th	GH Moloney (79) / R. Nicholson (53)	Vs. Royal Park	Senior Div	1st Eleven	1974/75
123	5th	Y Iqbal (132) / JS Godrich (55)	Vs. Yarra United	MCA A Grade	1st Eleven	2014/15
122*	5th	DA Lane (121*) / SPB Ovenden (58*)	Vs. Parkville District	North E	4th Eleven	1998/99
120	5th	PT Wayman (64) / W. Parker (51)	Vs. Kensington United	North A	1st Eleven	1979/80
118	5th	R. Jakobi (53) / GH Perraton (62)	Vs. Newport	North A	1st Eleven	1979/80
113	5th	SB Crimmins (93) / PJ O'Dwyer (52*)	Vs. Parkville District	North C	3rd Eleven	1998/99
112	5th	BP Maplestone (88) / NJ Merrigan (17)	Vs. Aberfeldie	North C2	4th Eleven	2005/06
110	5th	SA Liuzzi (77) / GC Down (29*)	Vs. Spotswood	North C2	4th Eleven	2002/03
108	5th	A Kayser (79) / N Demelis (70)	Vs. Flemington Colts	MCA A Reserve	2nd Eleven	2015/16#
107	5th	BJJ O'Reilly (72) / GH Moloney (35)	Vs. Newport East	North A	1st Eleven	1981/82#
106	5th	JG Pearce (54) / AR Paulett (68)	Vs. Chelsea	Senior A2	2nd Eleven	2001/02
103	5th	GH Moloney (46) / R. Nicholson (55)	Vs. Brunswick United	Snr. Div	1st Eleven	1974/75
101*	5th	DM Kirby (102*) / JD Cofield (59*)	Vs. Spotswood	North C	3rd Eleven	1998/99
101	5th	TD Woolcock (38) / B. Lake (57)	Vs. Glenhuntly	Snr. Div	1st Eleven	1972/73
101	5th	M. Birch (34) / TD Woolcock (55)	Vs. Old Essendon Grammar	North B	2nd Eleven	1978/79
100	5th	PJ O'Dwyer (38) / CT Smith (56)	Vs. South Yarra	North B	2nd Eleven	1992/93
108	6th	GH Moloney (29) / A. Smith (73)	Vs. Royal Park Brunswick	North D	3rd Eleven	1988/89
106	6th	SG Moloney (66) / LG Myles (35)	Vs. Hoppers Crossing	North A1	1st Eleven	1995/96
105	6th	IJ Robertson (102) / MR Theobald (24)	Vs. Sacred Heart	MCA D Grade	4th Eleven	2009/10
130*	7th	CT Smith (52) / R. Kelly (73)	Vs. Kensington District	North B	2nd Eleven	1985/86
118	7th	N. McRae (55) / BL Gunn (57)	Vs. Nth Caulfield Glenhuntly	Senior 2nds	2nd Eleven	1976/77
117	8th	KR Spargo (45) / GH Moloney (70)	Vs. Seddon	North A	1st Eleven	1981/82
100	9th	RD Clancy (70) / A. Aylward (23)	Vs. Newport	North B	2nd Eleven	1987/88
				# Indicates a GF.	§ Denotes a Se	emi Final

Indicates a GF, § Denotes a Semi Final

YOULDEN PARKVILLE CRICKET CLUB Inc. THE JOHN T. RACKSTRAW HONOUR BOARD

	1ST ELEVEN				2ND ELEVEN			
SEASON	BATTING		BOWLING		BATTING		BOWLING	-
1972-73	GH MOLONEY	(58.1)	MJ NICHOLLS	(12.7)	D LOCKHART	(26.3)	A O'SHEA	(12.6)
1973-74	GH MOLONEY	(39.1)	PT WAYMAN	(12.7)	G LENNOX	(15.6)	A O'SHEA	(12.0)
1974-75	GH MOLONEY	(39.3)	PT WAYMAN	(12.9)	T HARRINGTON	(40.0)	N McRAE	(24.4)
1975-76	ID GRAHAM	(32.5)	TD WOOLCOCK	(13.9)	RD BURNELL	(32.2)	N CHALLIS	(13.8)
1976-77	G LENNOX	(25.7)	R BOXHALL	(15.8)	BL GUNN	(31.6)	N McRAE	(12.9)
1977-78	GH MOLONEY	(40.0)	M PARKER	(13.0)	BL GUNN	(21.9)	MJ NICHOLLS	(12.8)
1978-79	GH PERRATON	(30.9)	W PARKER	(12.4)	EK COFFEY	(20.5)	P CASSELL	(13.0)
1979-80	W PARKER	(34.7)	W PARKER	(10.5)	M HIBBERT	(36.6)	G PRESTON	(9.5)
1980-81	PT WAYMAN	(69.3)	G PRESTON	(18.2)	ID GRAHAM	(27.3)	TD WOOLCOCK	(19.9)
1981-82	GH MOLONEY	(55.6)	PT WAYMAN	(12.8)	CT SMITH	(32.8)	I HILL	(15.5)
1982-83	PT WAYMAN	(42.3)	JL WOOD	(23.4)	B WAYMAN	(37.7)	A PITSON	(12.9)
1983-84	X TANNER	(32.5)	JL WOOD	(16.2)	GH PERRATON	(29.7)	G PRESTON	(11.5)
1984-85	X TANNER	(50.8)	KR SPARGO	(15.2)	ID GRAHAM	(23.6)	A WEBSTER	(21.4)
1985-86	T CARR	(39.3)	JL WOOD	(15.0)	R KELLY	(50.8)	SK CARROLL	(15.6)
1986-87	BJJ O'REILLY	(32.2)	KM WRIEDT	(15.7)	B FRY	(15.8)	RW LETHBORG	(14.7)
1987-88	SG MOLONEY	(27.4)	G PRESTON	(20.8)	A AYLWARD	(15.2)	C TEMPLETON	(21.9)
1988-89	SG MOLONEY	(26.4)	SG MOLONEY	(17.1)	PR PHILLIPS	(34.1)	SK CARROLL	(13.5)
1989-90	B CARTER	(27.1)	SG MOLONEY	(12.4)	P BRAGAGNOLO	(43.0)	KR SPARGO	(19.1)
1990-91	T McPHEE	(21.8)	SJ EGAN	(17.1)	MG MALATT	(25.0)	KR SPARGO	(10.2)
1991-92	PA DUDDERIDGE	(30.8)	SK CARROLL	(16.5)	KR SPARGO	(32.7)	A AYLWARD	(16.3)
1992-93	PA DUDDERIDGE	(27.3)	DS BAKER	(15.6)	CT SMITH	(28.1)	VP JONES	(14.8)
1993-94	BA COFFEY	(25.8)	JF TIERNEY	(16.5)	RJ TIERNEY	(71.2)	SK CARROLL	(15.0)
1994-95	SG MOLONEY	(34.3)	PG SINCLAIR	(19.0)	DP BIGGS	(52.4)	BJ MAXWELL	(18.4)
1995-96	AJ SHARROCK	(32.1)	SJ EGAN	(9.6)	DP BIGGS	(31.9)	AF FOCKEN	(12.3)
1996-97	SJ WOMERSLEY	(45.2)	JE MORAN	(14.5)	DP BIGGS	(24.1)	A MAZZONI	(17.3)
1997-98	SJ WOMERSLEY	(48.7)	TF APPEL	(14.8)	AF FOCKEN	(31.0)	D DUTTON	(12.7)
1998-99	SJ WOMERSLEY	(25.8)	TFX STONEY	(13.6)	MC TROTTER	(25.9)	SJ SQUIRE	(12.9)
1999-2000	JM KREUTZBERGER	(28.1)	AH PHILLIPS	(17.3)	GA ANDERSON	(24.0)	SD VANCE	(11.3)
2000-01	JE MORAN	(21.4)	JE MORAN	(14.8)	BJ WILD	(33.7)	BP MAPLESTONE	(12.6)
2001-02	DG WRIGHT	(30.1)	JE MORAN	(13.2)	JD COFIELD	(35.7)	JG PEARCE	(10.1)
2002-03	AM BRODIE	(50.4)	DG WRIGHT	(10.8)	SB CRIMMINS	(64.7)	DS BAKER	(11.0)
2003-04	DG WRIGHT	(34.6)	JE MORAN	(16.7)	CM SINCLAIR	(37.7)	KJ RODGERS	(15.3)
2004-05	DG WRIGHT	(28.6)	AH PHILLIPS	(20.2)	IK KALUBOVILA	(16.2)	DS BAKER	(12.6)
2005-06	DJ SKATE	(29.8)	DJ SKATE	(11.7)	MJ McINTOSH	(42.5)	MA STRINGER	(19.0)
2006-07	AN SKATE	(35.0)	SJ MATTHEWS	(17.2)	DS BAKER	(21.7)	MA STRINGER	(16.1)
2007-08	BA COFFEY	(29.4)	SJ MATTHEWS	(14.4)	MJ O'KEEFE	(40.0)	MA STRINGER	(17.1)
2008-09	DJ SKATE		AH PHILLIPS		DT VOGELS		MA STRINGER	(17.5)
2009-10	MD HOTTON	(28.1)	RL MARKS	(23.6)	J D'ALESSANDRO	(22.9)	MA STRINGER	(26.3)
2010-11	AN SKATE	(24.5)	W MWAYENGA	(19.2)	IJ ROBERTSON	(19.0)	AH PHILLIPS	(21.5)
2011-12	W MWAYENGA	(31.0)	W MWAYENGA	(17.9)	AH PHILLIPS	(20.8)	AJ STEWARD	(24.2)
2012-13	S JOHNSON	(24.3)	W MWAYENGA	(21.4)	N DEMELIS	(23.6)	AJ STEWARD	(20.3)
2013-14	TJ YOUNG	(32.8)	MA STRINGER	(14.6)	LS MITCHELL	(35.4)	JP NORTH	(28.6)
2014-15	Y IQBAL	(87.7)	J McCARTNEY	(13.6)	B PROUD	(37.9)	DL BURLEY	(12.4)
2015-16	J MATTHEWS	(34.3)	W MWAYENGA	(13.6)	N DEMELIS	(37.0)	K MITCHELL	(10.8)

YOULDEN PARKVILLE CRICKET CLUB Inc. THE JOHN T. RACKSTRAW HONOUR BOARD (cont)

	3RD ELEVEN			4TH ELEVEN				
SEASON	BATTING		BOWLING		BATTING		BOWLIN	G
1972-73	Graeme GREEVES	(31.8)	G CROSBY	(15.7)	DATITING		DOWLIN	U
1973-74	D LOCKHART	(31.0)	Graeme GREEVES	(15.7)				
1974-75	G OSBORNE	(18.4)	G OSBORNE	(13.3)				
1975-76	N JENKINS	(13.0)	RC SEIDEL-DAVIES	(15.4)				
1976-77	THARRINGTON	(23.1)	R STUBBS	(7.5)				
1977-78	JT RACKSTRAW	(14.7)	Gary GREEVES	(14.7)				
1978-79	Gary GREEVES	(19.9)	Gary GREEVES	(7.3)				
1979-80	RR GRATION	(39.3)	IHILL	(6.2)				
1980-81	PR PHILLIPS	(19.6)	T McCULLOUGH	(12.6)				
1981-82	M DOOLAN	(26.3)	T McCULLOUGH	(12.3)				
1982-83	M RYAN	(38.0)	J GRANT	(11.4)				
1983-84	J RUBIO	(25.8)	SG MOLONEY	(12.4)				
1984-85	RR GRATION	(35.0)	I HILL	(14.7)				
1985-86	RR GRATION	(26.5)	I HILL	(17.4)				
1986-87	PR PHILLIPS	(31.8)	I HILL	(10.2)				
1987-88	RR GRATION	(22.0)	S TALMAGE	(17.2)				
1988-89	G GAMBLE	(28.7)	VP JONES	(18.1)				
1989-90	JP IVERSON	(23.8)	J MAGILL	(10.8)				
1990-91	C SKIDMORE	(23.6)	JJ O'CONNOR	(15.3)				
1991-92	PT SINCLAIR	(42.2)	VP JONES	(9.9)				
1992-93	D MOLONEY	(27.2)	AJ STEWARD	(19.0)				
1993-94	A AYLWARD	(41.7)	SR BIGGS	(14.2)				
1994-95	BJJ O'REILLY	(41.0)	KR SPARGO	(11.7)				
1995-96	AJ STEWARD	(20.3)	SP WHITESIDE	(14.2)				
1996-97	PJ O'DWYER	(19.9)	AJ STEWARD	(13.6)				
1997-98	CM BROWN	(39.8)	MJ WEDDING	(13.2)				
1998-99	DA BLAKE	(22.1)	D ZANELLA	(10.9)	DA LANE	(49.8)	AJ STEWARD	(11.0)
1999-2000	JD COFIELD	(51.6)	PJ O'DWYER	(13.6)	PJ CARROLL	(20.6)	CA COWLAND	(11.5)
2000-01	SC MAJOR	(46.5)	CA COWLAND	(11.6)	BJJ O'REILLY	(20.7)	MA STRINGER	(11.5)
2001-02	SPB OVENDEN	(20.1)	AJ STEWARD	(14.4)	BJJ O'REILLY	(45.8)	P VALPIED	(13.7)
2002-03	SC MAJOR	(21.6)	CA COWLAND	(20.9)	KP STEINMULLER	(38.8)	ML MITCHELL	(13.5)
2003-04	AC SCOTT	(19.6)	MA STRINGER	(16.9)	SPB OVENDEN	(29.0)	CA COWLAND	(16.1)
2004-05	AC SCOTT	(26.9)	AJ STEWARD	(11.3)	DA BLAKE	(33.0)	AS PEEBLES	(13.8)
2005-06	DP WALSHE	(23.8)	DP WALSHE	(19.8)	CA COWLAND	(25.8)	CA COWLAND	(15.3)
2006-07	AJ STEWARD	(19.0)	AJ STEWARD	(13.1)	SA JONES	(24.3)	E AMATO	(12.7)
2007-08	DJ DEWEY	(24.9)	AJ STEWARD	(13.7)	IL DODEDTION			(10.4)
2008-09	S ANCHEN		MR SMITH		IJ ROBERTSON		MJ MERRIGAN	(19.4)
2009-10	IJ ROBERTSON	(50.7)	SG HERBERT	(13.9)	MJ MERRIGAN	(14.4)	MJ MERRIGAN	(16.2)
2010-11	RM RANAWEERA	(22.0)	KD SILVA	(13.4)	RD CLANCY	(15.0)	MJ MERRIGAN	(11.2)
2011-12	IJ ROBERTSON	(38.4)	S NANDURY	(9.1)	PT HOLT	(31.8)	MJ MERRIGAN	(13.1)
2012-13	IJ ROBERTSON	(29.9)	P VENKATESH	(21.7)	PG SINCLAIR	(43.3)	MJ MERRIGAN	(15.4)
2013-14	W DANIELL	(46.5)	A CAIRNES	(13.8)	MJ PERKINS	(26.2)	AJ CAMPBELL	(14.7)
2014-15	JG PEARCE	(30.9)	CM CAIRNES	(6.1)	RM DWYER	(14.4)	MT LEEDER	(12.3)
2015-16	JG PEARCE	(16.5)	M DICIERO	(11.8)	S NOSS	(48.8)	T McGREGOR	(11.7)

5TH ELEVEN

SEASON	BATTING		BOWLING		
2015-16	DS PIZZEY	(30.9)	KD SILVA	(16.7)	

YOULDEN PARKVILLE CRICKET CLUB Inc.

THE JOHN T. RACKSTRAW HONOUR BOARD (cont)

SEASON CLUB CHAMPION

1020 00

BEST CLUBPERSON

CH MOLONEV

RISING STAR

PLAYERS AWARD

GEORGE MOLONEY JR.TOM HARRINGTONTROPHYMEMORIAL TROPHY

JUSTIN J. O'CONNOR JOHN T. RACKTRAW MEMORIAL TROPHY MEDAL

1989-90		GH MOLONEY		
1990-91		KR SPARGO		
1991-92	C CLISSOLD - 657 PTS	JT RACKSTRAW		
1992-93	PA DUDDERIDGE - 550 PTS	GC DOWN		
1993-94	BA COFFEY - 601 PTS	GC DOWN		
1994-95	SG MOLONEY - 604 PTS	SJ EGAN		
1995-96	SP WHITESIDE - 562 PTS	JT RACKSTRAW		
1996-97	PG SINCLAIR - 509 PTS	E ROBINSON		
1997-98	SJ WOMERSLEY - 627 PTS	GM SINCLAIR		
1998-99	D ZANELLA - 463 PTS	M SINCLAIR	CA COWLAND	
1999-2000	JE MORAN - 485 PTS	G MYCONOS	SD VANCE	
2000-01	JE MORAN - 597 PTS	PJ MERRIGAN	MJ MCINTOSH	
2001-02	JG PEARCE - 623 PTS	PJ MERRIGAN	IR GILBERT	
2002-03	AM BRODIE - 634 PTS	GA ANDERSON	DA JACKSON	
2003-04	DG WRIGHT - 549 PTS	DA BLAKE	ME KERR	
2004-05	DG WRIGHT - 517 PTS	AH PHILLIPS	AS PEEBLES	
2005-06	DJ SKATE - 620 PTS	GA ANDERSON	AN SKATE	DJ SKATE
2006-07	MA STRINGER - 672 PTS	AH PHILLIPS	LA LA FONTAINE	MA STRINGER
2007-08	AJ STEWARD - 566 PTS	PG SINCLAIR	ND ROSE	DJ SKATE
2008-09	IJ ROBERTSON - 585 PTS	G MYCONOS / AH PHILLIPS	KE SUTHERLAND	IJ ROBERTSON
2009-10	DJ DEWEY - 562 PTS	SD VANCE	AJ GREANEY	RL MARKS
2010-11	RL MARKS - 378 PTS	RM DWYER	JS GODRICH	W MWAYENGA
2011-12	RL MARKS - 752 PTS	MJ PERKINS	G & M DICIERO	W MWAYENGA
2012-13	SJ JOHNSON - 548 PTS	MJ PERKINS	J DOUGLAS	SJ JOHNSON
2013-14	TJ YOUNG – 546 PTS	CB ANDERSON	R DODSON	W MWAYENGA
2014-15	Y IQBAL – 982 PTS	R DODSON	E MILLER	Y IQBAL
2015-16	W MWAYENGA - 590 PTS	E MILLER	SR AKHTAR	W MWAYENGA



Above: - Rackstraw's Raiders take a first Innings Lead to put YPCC in the box seat to win YPCCs first Premiership in 1979-80

2015-16 FINAL LADDER POSITIONS

Rank				st X1 –				WKTS	RUNS	WKTS	RUNS	
naiin	Team	Р	W2	W1	D	L1	L2	LOST	FOR	TAKEN	AGST	Poin
1	Parkville District #	12	0	9	1	2	0	93	2256	114	2007	38
<u>2</u>	<u>Youlden Parkville %</u>	<u>12</u>	<u>0</u>	<u>7</u>	<u>1</u>	<u>4</u>	<u>0</u>	<u>101</u>	<u>2584</u>	<u>109</u>	<u>2174</u>	<u>30</u>
3	South Yarra	12	0	6	2	4	0	78	2313	89	2102	28
4	Yarra-United	12	0	5	3	4	0	81	1859	88	2072	26
5	Monash University	12	0	4	2	5	1	106	1714	95	2141	22
6	Maccabi AJAX	12	0	3	3	6	0	94	1574	85	1807	18
7	Emmanuel Sth Oakleigh	12	1	2	2	7	0	112	2299	106	2279	16
8	Burnley CYMS	12	0	3	2	7	0	113	2098	92	2115	16
			Secon	d X1 –	MCA	A Re	serve					
Rank	Team	Р	W2	W1	D	L1	L2	WKTS LOST	RUNS FOR	WKTS TAKEN	RUNS AGST	Poin
1	Parkville District	14	0	11	2	1	0	66	2078	117	1750	42
<u>2</u>	Youlden Parkville %	<u>15</u>	<u>0</u>	<u>11</u>	<u>2</u>	<u>1</u>	<u>1</u>	<u>117</u>	<u>2575</u>	<u>132</u>	<u>1991</u>	<u>37</u>
3	Indigos	14	1	7	2	4	0	99	2166	111	2198	32
4	Flemington Colts #	17	0	8	3	6	0	108	2274	126	2053	26
5	Sacred Heart	18	0	6	3	9	0	137	2206	120	2390	19
6	Bentleigh	16	0	3	4	9	0	123	1886	82	2216	14
7	Eastern Flow	17	0	3	2	12	0	125	2294	111	2704	12
8	South Yarra	15	0	2	4	9	0	101	1998	77	2175	12
			Thir	·d X1 -	мса	C Gra	de					
Rank	Team	Р	W2	W1	D	L1	L2	WKTS LOST	RUNS FOR	WKTS TAKEN	RUNS AGST	Poir
<u>1</u>	Youlden Parkville	<u>20</u>	<u>0</u>	<u>11</u>	<u>4</u>	<u>5</u>	<u>0</u>	<u>129</u>	2261	<u>144</u>	2077	<u>52</u>
2	Burnley CYMS	20	0	11	2	7	0	131	2942	164	2715	48
3	Sacred Heart #	20	0	9	5	6	0	135	2488	142	2196	46
4	Flemington Colts %	20	0	9	5	6	0	127	2262	131	2300	46
5	Parkville District	20	0	9	4	7	0	130	2283	133	2237	44
6	South Yarra	20	0	9	3	8	0	116	2976	129	2679	42
7	Monash University	20	0	8	3	9	0	134	2238	141	2434	38
8	Indigos	20	0	6	5	9	0	141	2129	112	2550	34
9	Barnawartha North	20 20	0	5	4	11	0	152	2666	112	2350	28
9 10	Reds	20 20	0	4	4	13	0	149	2000 2490	129	2739	20
			Four	4h ¥1 -	MCA	DGr	ada					
			FOUI	rth X1 -		U GI		WKTS	RUNS	WKTS	RUNS	Poin
Donk	Teem	В	W2	14/4	Р	14	12					
Rank	Team	Р	W2	W1	D	L1	L2	LOST	FOR	TAKEN	AGST	
1	Gunbower United %	20	W2 1	W1 13	D 2	L1 4	L2 0	LOST 117	FOR 2937	161	AGST 1997	62
	Gunbower United % Sacred Heart	20 20		13 10				LOST	FOR 2937 2189	161 135	AGST	62 48
1	Gunbower United %	20	1	13	2	4	0	LOST 117	FOR 2937	161	AGST 1997	62 48
1 2	Gunbower United % Sacred Heart	20 20	1 0	13 10	2 4	4 6	0 0	LOST 117 115	FOR 2937 2189	161 135	AGST 1997 1906	62 48 <u>48</u>
1 2 <u>3</u>	Gunbower United % Sacred Heart <u>Youlden Parkville #</u>	20 20 <u>20</u>	1 0 <u>0</u>	13 10 <u>11</u>	2 4 <u>2</u>	4 6 <u>7</u>	0 0 <u>0</u>	LOST 117 115 <u>130</u>	FOR 2937 2189 <u>2334</u>	161 135 <u>154</u>	AGST 1997 1906 <u>2131</u>	62 48 <u>48</u> 46
1 2 <u>3</u> 4	Gunbower United % Sacred Heart <u>Youlden Parkville #</u> Carnegie	20 20 <u>20</u> 20	1 0 <u>0</u> 0	13 10 <u>11</u> 10	2 4 <u>2</u> 3	4 6 <u>7</u> 7	0 0 <u>0</u> 0	LOST 117 115 <u>130</u> 127	FOR 2937 2189 <u>2334</u> 2261	161 135 <u>154</u> 135	AGST 1997 1906 <u>2131</u> 2416	62 48 <u>48</u> 46 44
2 <u>3</u> 4 5	Gunbower United % Sacred Heart <u>Youlden Parkville #</u> Carnegie Power House	20 20 <u>20</u> 20 21	1 0 <u>0</u> 0	13 10 <u>11</u> 10 10	2 4 <u>2</u> 3	4 6 <u>7</u> 7	0 0 <u>0</u> 0	LOST 117 115 <u>130</u> 127 146	FOR 2937 2189 2334 2261 2160	161 135 <u>154</u> 135 150	AGST 1997 1906 <u>2131</u> 2416 1943	62 48 <u>48</u> 46 44 40
1 2 <u>3</u> 4 5 6	Gunbower United % Sacred Heart <u>Youlden Parkville #</u> Carnegie Power House Monash University	20 20 <u>20</u> 20 21 21	1 0 <u>0</u> 0 0	13 10 <u>11</u> 10 10 9	2 4 <u>2</u> 3 3 3	4 6 <u>7</u> 7 8 9	0 0 <u>0</u> 0 0	LOST 117 115 <u>130</u> 127 146 165	FOR 2937 2189 2334 2261 2160 2493	161 135 154 135 150 135	AGST 1997 1906 <u>2131</u> 2416 1943 2199	62 48 <u>48</u> 46 44 40 28
1 2 <u>3</u> 4 5 6 7	Gunbower United % Sacred Heart Youlden Parkville # Carnegie Power House Monash University South Yarra	20 20 20 21 21 21 20	1 0 0 0 0 0 0	13 10 <u>11</u> 10 9 5	2 4 <u>2</u> 3 3 3 4	4 6 7 8 9 11	0 0 0 0 0 0 0	LOST 117 115 <u>130</u> 127 146 165 135	FOR 2937 2189 2334 2261 2160 2493 2357	161 135 154 135 150 135 120	AGST 1997 1906 <u>2131</u> 2416 1943 2199 2583	62 48 <u>48</u> 46 44 40 28 26
1 2 3 4 5 6 7 8	Gunbower United % Sacred Heart Youlden Parkville # Carnegie Power House Monash University South Yarra Reds	20 20 20 21 21 21 20 20 20	1 0 0 0 0 0 0 0 0 0	13 10 11 10 9 5 5 1	2 4 <u>2</u> 3 3 4 3 6	4 6 7 8 9 11 12 12	0 0 0 0 0 0 0 0 0 0 1	LOST 117 115 130 127 146 165 135 153 123	FOR 2937 2189 2334 2261 2160 2493 2357 2192	161 135 <u>154</u> 135 150 135 120 145	AGST 1997 1906 <u>2131</u> 2416 1943 2199 2583 2742	62 48 <u>48</u> 46 44 40 28 26
1 2 <u>3</u> 4 5 6 7 8 9	Gunbower United % Sacred Heart Youlden Parkville # Carnegie Power House Monash University South Yarra Reds	20 20 20 21 21 21 20 20 20	1 0 0 0 0 0 0 0 0 0 0	13 10 11 10 9 5 5 1	2 4 <u>2</u> 3 3 4 3 6	4 6 7 8 9 11 12 12	0 0 0 0 0 0 0 0 0 0 1	LOST 117 115 130 127 146 165 135 153 123	FOR 2937 2189 2334 2261 2160 2493 2357 2192	161 135 <u>154</u> 135 150 135 120 145	AGST 1997 1906 <u>2131</u> 2416 1943 2199 2583 2742	62 48 <u>48</u> 46 44 40 28 26 16
1 2 <u>3</u> 4 5 6 7 8 9	Gunbower United % Sacred Heart Youlden Parkville # Carnegie Power House Monash University South Yarra Reds Burnley CYMS	20 20 20 21 21 21 20 20 20 20	1 0 0 0 0 0 0 0 0 0 0	13 10 <u>11</u> 10 9 5 5 1 - MCA	2 4 3 3 4 3 6 D St	4 6 7 8 9 11 12 12 unday	0 0 0 0 0 0 0 1 Grade	LOST 117 115 130 127 146 165 135 153 123 WKTS	FOR 2937 2189 2334 2261 2160 2493 2357 2192 1646 RUNS	161 135 154 135 150 135 120 145 96 WKTS	AGST 1997 1906 2131 2416 1943 2199 2583 2742 2699 RUNS	62 48 48 46 44 40 28 26 16 Poir
1 2 <u>3</u> 4 5 6 7 8 9 8 9	Gunbower United % Sacred Heart Youlden Parkville # Carnegie Power House Monash University South Yarra Reds Burnley CYMS	20 20 20 21 21 21 20 20 20 20 P	1 0 0 0 0 0 0 0 0 0 0 0 0 0 0 0 0 0 0 0	13 10 <u>11</u> 10 9 5 5 1 - MCA W1	2 4 2 3 3 4 3 6 0 V D St	4 6 7 8 9 11 12 12 Inday	0 0 0 0 0 1 Grade L2	LOST 117 115 130 127 146 165 135 153 123 WKTS LOST	FOR 2937 2189 2334 2261 2160 2493 2357 2192 1646 RUNS FOR	161 135 <u>154</u> 135 150 135 120 145 96 WKTS TAKEN	AGST 1997 1906 2131 2416 1943 2199 2583 2742 2699 RUNS AGST	62 48 46 44 40 28 26 16 Poir 56
1 2 <u>3</u> 4 5 6 7 8 9 Rank 1	Gunbower United % Sacred Heart Youlden Parkville # Carnegie Power House Monash University South Yarra Reds Burnley CYMS Team Toorak-Prahran	20 20 20 21 21 21 20 20 20 P 20	1 0 0 0 0 0 0 0 0 0 0 0 0 0 0 0 0 0 0 0	13 10 <u>11</u> 10 9 5 5 1 - MCA W1 13	2 4 3 3 4 3 6 V D St D 2	4 7 7 9 11 12 12 Inday 5	0 0 0 0 0 1 Grade L2 0	LOST 117 115 130 127 146 165 135 153 123 WKTS LOST 140	FOR 2937 2189 2334 2261 2160 2493 2357 2192 1646 RUNS FOR 3103	161 135 154 135 150 135 120 145 96 WKTS TAKEN 179	AGST 1997 1906 2131 2416 1943 2199 2583 2742 2699 RUNS AGST 2637	62 48 46 44 40 28 26 16 16 Poin 56 56
1 2 3 4 5 6 7 8 9 9 Rank 1 2	Gunbower United % Sacred Heart <u>Youlden Parkville #</u> Carnegie Power House Monash University South Yarra Reds Burnley CYMS Team Toorak-Prahran Maccabi AJAX #	20 20 20 21 21 21 20 20 20 20 F 20 20 20 20 20 20	1 0 0 0 0 0 0 0 0 0 0 5 ifth X1 W2 0 0	13 10 <u>11</u> 10 9 5 5 1 - MCA W1 13 13	2 4 <u>2</u> 3 3 4 3 6 N D St 2 2 2	4 6 7 8 9 11 12 12 Inday 5 5	0 0 0 0 0 0 1 Grade L2 0 0	LOST 117 115 120 127 146 165 135 153 123 WKTS LOST 140 122	FOR 2937 2189 2261 2160 2493 2357 2192 1646 RUNS FOR 3103 1984	161 135 154 135 150 135 120 145 96 WKTS TAKEN 179 155	AGST 1997 1906 2131 2416 1943 2199 2583 2742 2699 RUNS AGST 2637 1994	62 48 46 44 40 28 26 16 16 Poin 56 56 46
1 2 3 4 5 6 7 8 9 9 Rank 1 2 3 4	Gunbower United % Sacred Heart Youlden Parkville # Carnegie Power House Monash University South Yarra Reds Burnley CYMS Team Toorak-Prahran Maccabi AJAX # Parkville District Bentleigh %	20 20 20 21 21 21 20 20 20 20 20 20 20 20 20 20 20 20 20	1 0 0 0 0 0 0 0 0 0 0 0 0 0 0 0 0 0 0 0	13 10 <u>11</u> 10 9 5 5 1 - MCA W1 13 13 10 9	2 4 2 3 3 4 3 6 V D St 2 2 3 4	4 6 7 8 9 11 12 12 unday 5 5 7 7 7	0 0 0 0 0 1 Grade L2 0 0 0 0	LOST 117 115 130 127 146 165 135 153 123 WKTS LOST 140 122 119 135	FOR 2937 2189 2334 2261 2160 2493 2357 2192 1646 RUNS FOR 3103 1984 2279 2162	161 135 154 135 150 135 120 145 96 WKTS TAKEN 179 155 142 148	AGST 1997 1906 2131 2416 1943 2199 2583 2742 2699 RUNS AGST 2637 1994 2605 2074	62 48 46 44 40 28 26 16 16 Poin 56 56 46 44
1 2 3 4 5 6 7 8 9 9 Rank 1 2 3	Gunbower United % Sacred Heart Youlden Parkville # Carnegie Power House Monash University South Yarra Reds Burnley CYMS Team Toorak-Prahran Maccabi AJAX # Parkville District	20 20 20 21 21 20 20 20 20 20 P 20 20 20 20 20 20 20 20 20	1 0 0 0 0 0 0 0 0 0 0 0 0 0 0 0 0 0 0 0	13 10 <u>11</u> 10 9 5 5 1 - MCA W1 13 13 13 10	2 4 2 3 3 4 3 6 A D Si 2 2 3	4 6 7 8 9 11 12 12 unday 5 5 7	0 0 0 0 0 0 1 Grade L2 0 0 0	LOST 117 115 130 127 146 165 135 153 123 WKTS LOST 140 122 119	FOR 2937 2189 2334 2261 2160 2493 2357 2192 1646 RUNS FOR 3103 1984 2279	161 135 154 135 150 135 120 145 96 WKTS TAKEN 179 155 142	AGST 1997 1906 2131 2416 1943 2199 2583 2742 2699 RUNS AGST 1994 2605	62 48 46 44 40 28 26 16 16 Poin 56 56 46

Denotes Premiers % Denotes Runners Up

2015-16 SEASON RESULTS

FIRST ELEVEN - WON 8 LOST 5 DRAW 1

Round	Dates	Home Team	v	Away Team	Venue
1	2-Oct-15	Burnley CYMS		Youlden Parkville	
		7/166(cc) G Jain 47 A Glover 36 J Mariadason 25 D Bartlett 22* B Carey 3/28 L Williams 2/25	def by	3/168 E Smith 59* D Heddle 57 E Miller 22	Loughnan Oval
2	10-Oct-15	Youlden Parkville		Emmanuel Sth Oakleigh	
		174 B Carey 48 C Jones 41 DJ Dewey 21 M Gaffar 3/25 V Singh 2/24 RS Khinda 2/29 V Singh 2/51	def	166 V Singh 31* M Gaffar 28 RS Khinda 27 MA Stringer 3/25 L Williams 3/25 I Azam 2/20	Ryder Oval
3	18-Oct-15	Maccabi AJAX		Youlden Parkville	
	25-Oct-15	184 J Masel 53 JJ Zimmet 36* B Jones 25 I Azam 6/27 W Mwayenga 3/19	def by	8/188 E Miller 52 MA Stringer 34* E Smith 34 B Carey 31 B Jones 3/38 S Fisher 2/24 J Masel 2/46	Albert Park 9 Smorgon Oval
4	31-Oct-15	Parkville District		Youlden Parkville	
	7-Nov-15		drew	5/272(cc) DJ Dewey 55 B Carey 49* J Matthews 42 E Miller 38 C Jones 35* D Heddle 21 CJ Kilpatrick 2/27	Brens Oval
5	14-Nov-15	Youlden Parkville		Yarra-United	
	21-Nov-15	218 J Matthews 49 C Jones 36* W Mwayenga 26 W Mott 25 D Heddle 24 E Smith 20 S Singh 6/63 R Kumar 2/21	def by	238 I Pal 164 S Singh 27* MA Stringer 3/32 W Mwayenga 3/82 L Williams 2/35 I Azam 2/58	Ryder Oval
6	28-Nov-15	Monash University		Youlden Parkville	
	5-Dec-15	144 B Singh 34 S Singh 28 T Singh 20 W Mwayenga 4/44 MA Stringer 3/14 and 7/116 T Singh 38 MA Stringer 3/19	def by	8/185(dec) J Matthews 63 D Heddle 23 W Mwayenga 21 B Pomare 2/10 A Mehla 2/18 J Gill 2/31	Monash University Oval 1 (Frearson Oval)
		W Mwayenga 2/20 L Williams 2/20			
7	12-Dec-15	Youlden Parkville		South Yarra	
	19-Dec-15	140 B Carey 58 DJ Dewey 29 E Miller 27 M Reidy 5/28 S Cruttenden 4/17	def by	207 T Rawlinson 56* S Cruttenden 46 S Chapman 36 W Mwayenga 5/58 MA Stringer 2/24 and 1/27	Ryder Oval
8	9-Jan-16	Youlden Parkville		Yarra-United	
		7/224(cc) J Matthews 101* DJ Dewey 33 E Smith 25 D Singh 3/35 S Singh 2/54	def	188 DS Toor 37 SS Singh 35 J Dhimmar 29 I Pal 22 S Dhankhar 20 C Jones 3/15 MA Stringer 3/30 W Mwayenga 2/40	Ryder Oval
9	16-Jan-16	Youlden Parkville		Maccabi AJAX	
		5/178 E Miller 60 E Smith 52	def	173 R Israel 38 J Klotnick 33 J Masel 25 MA Stringer 4/14 W Mwayenga 3/22 I Azam 2/30	Ryder Oval
10	24-Jan-16	Emmanuel Sth Oakleigh		Youlden Parkville	
	31-Jan-16	7/96 AM Malhotra 43* W Mott 2/8 W Mwayenga 2/19	def	94 E Miller 25 M Gaffar 6/36 A Sharma 3/9	Scammell Reserve
11	6-Feb-16	South Yarra		Youlden Parkville	
	13-Feb-16	7/291 R Hanna 58 S Cruttenden 54 R McClure 34 V Sharma 30 S Chapman 28 G Dowling 27 G Sanders 24* B Haack 22 I Azam 3/49	def	289 W Mwayenga 87 E Miller 48 MA Stringer 33 I Azam 28 E Smith 21 R Hanna 6/79 J Dixon 2/67	Como Park West
12	20-Feb-16	Youlden Parkville		Monash University	
	27-Feb-16	221 J Matthews 37 I Azam 36 W Mwayenga 30 W Mott 28 DJ Dewey 26 E Miller 23 K Ananda 4/55 A Singh Bajwa 2/42 H Singh 2/59 and 5/233 E Smith 88 E Miller 62 J Matthews 36 B Singh 2/24	def	178 A Yousaf 39 B Mehdi 24 A Singh Bajwa 23 RS Sandhu 23 W Mwayenga 6/55	Ryder Oval

FIRST ELEVEN - WON 8 LOST 5 DRAW 1 (Cont.)

SF	5-Mar-16	Youlden Parkville		South Yarra	
	6-Mar-16	116 D Heddle 27 DJ Dewey 20 R Hanna 4/18 J Dixon 3/28 M Reidy 2/25 and 142 J Matthews 64 MA Stringer 22* B Carey 22 R Hanna 5/37 J Dixon 2/21 M Reidy 2/33	def	108 B Haack 36 R Hanna 25 W Mwayenga 4/41 MA Stringer 3/26 I Azam 2/11 and 136 R McClure 44 G Dowling 30* W Mwayenga 5/38 I Azam 4/26	Ryder Oval
GF	12-Mar-16	Parkville District		Youlden Parkville	
	13-Mar-16 19-Mar-16	326 N Green 116 M Goonetilleke 56 A Samarawickrama 37* S Pisel 26 W Mwayenga 6/109 L Williams 2/26	def	146 E Smith 68 MA Stringer 24 A Green 4/47 CJ Kilpatrick 3/15	Brens Oval
		and 0/2		and 180 B Carey 46 I Azam 35 E Miller 22 C Jones 22 A Green 4/42 N Green 3/30 S Pisel 3/60	

SECOND ELEVEN - WON 12 LOST 3 DRAW 2

Round	Dates	Home Team	v	Away Team	Venue
1	2-Oct-15	Indigos		Youlden Parkville	
		9/157(cc) PK Janapareddy 52* S Rout 34 H Valavanur Shekar 22 O Dexter 2/16 DL Burley 2/32 S Ali 2/42	def by	5/167(cc) AN Skate 41 W Daniell 35 K Mitchell 31* A Kayser 27	Flemington Rd Oval
2	11-Oct-15	Eastern Flow 9/149(cc) KS Shah 37* J Kenez 31 T Magee 3/24 DL Burley 2/28	def by	Youlden Parkville 4/150 T Kabier 38 AN Skate 37 W Mott 37* A Kayser 26 J Kenez 2/27	Fawkner Park 5
3	17-Oct-15	Youlden Parkville		Flemington Colts	
	24-Oct-15	252 K Mitchell 40 T Kabier 35 N Demelis 34 AN Skate 34 J Kiran 34 G Diciero 22 T Mitten 4/44 G Baker 3/43 T Steinhardt 2/61	def	159 N Otto 55 C Diamond 39 J Yorke 24 K Mitchell 5/22	Ryder Oval
4	31-Oct-15	Youlden Parkville		Parkville District	
	7-Nov-15	158 A Kayser 47 O Dexter 29 AN Skate 26 J Dent 3/9 V White 3/26 C Zwar 2/24	drew	2/43 DL Burley 2/12	Ryder Oval
5.1	14-Nov-15	Sacred Heart		Youlden Parkville	
		9/150(cc) T Cherry 39 G Ewers 26 A Sargeant 22 AH Phillips 3/12 N Demelis 3/26	def by	8/151 T Kabier 44 N Demelis 37* J Kiran 23 A Macaulay 5/24	Fawkner Park 3 Cordner Oval
5.2	21-Nov-15	Sacred Heart		Youlden Parkville	
		60 A Sargeant 24 DL Burley 3/8 S Ali 3/14 S Akhtar 3/19	def by	0/61 A Kayser 34* B Proud 21*	Fawkner Park 3 Cordner Oval
6.1	28-Nov-15	Youlden Parkville		South Yarra	
		204 AN Skate 54 B Proud 40 A Kayser 36 N Demelis 28 T Kabier 23 G Sanders 5/28 A Singh 2/20	def	187 A Puglia 71 D Emmerton 39 MT Leeder 3/28 N Demelis 3/36 S Akhtar 2/29 AN Skate 2/51	Ryder Oval
6.2	5-Dec-15	Youlden Parkville		South Yarra	
		6/151 AN Skate 53* B Proud 40 N Demelis 25 S Pal 2/20 A Singh 2/28	def	7/148(cc) G Sanders 36 A Singh 25* Z Irani 24 DL Burley 2/20 S Akhtar 2/27 N Demelis 2/34	Ryder Oval
7.1	12-Dec-15	Bentleigh		Youlden Parkville	
		107 S McGinness 34 DL Burley 4/12 K Mitchell 2/19	def by	163 N Demelis 67* A Kayser 29 AH Phillips 23 D Thomson 3/21 RD Clancy 2/17 A Grove 2/36	Centenary Park East
7.2	19-Dec-15	Bentleigh		Youlden Parkville	
		8/100(cc) P Evans 49 DL Burley 4/27	drew		Centenary Park East
8	9-Jan-16	Flemington Colts		Youlden Parkville	
		5/201(cc) M Naudi 100 R Brodie 42 D Breen 22 AN Skate 2/31	def	150 S Ali 37 T Kabier 27 R Baker 3/27 G Baker 2/19 C Diamond 2/20 J Arnold 2/22	Holland Park

<u>SECOND ELEVEN</u> - WON 12 LOST 3 DRAW 2 (Cont.)

9	17-Jan-16	Eastern Flow 81 B Gouin 21 M Thompson 21 AN Skate 3/4 AH Phillips 3/5 F Campbell 3/20	def by	Youlden Parkville 5/82 B Proud 35* G Diciero 21 CA Smith 3/43 SS Surrao 2/4	Fawkner Park 3 Cordner Oval
10	23-Jan-16 30-Jan-16	Youlden Parkville 83 TR Watson 43 S Kuraparthi 6/30 H Valavanur Shekar 3/24 and 130 N Demelis 36 TR Watson 26 S Kuraparthi 5/42 H Valavanur Shekar 4/33	def by	Indigos 141 S Rout 27 S Dalwadi 24 P Verma 23 N Demelis 3/34 AH Phillips 2/24 DL Burley 2/47 and 3/77 S Dalwadi 27 JS Rumana 23* N Demelis 2/25	Ryder Oval
11	6-Feb-16 13-Feb-16	Youlden Parkville 9/362(cc) N Demelis 126 AN Skate 83 D Heddle 36 DL Burley 28* AH Phillips 28 A Razzi 3/46	def	Bentleigh 96 P Evans 29 TR Watson 2/1 F Campbell 2/21 K Mitchell 2/27	Ryder Oval
12	20-Feb-16 27-Feb-16	South Yarra 135 C Whitehouse 26 TB Mullinar 25* Z Irani 24 D Emmerton 24 K Mitchell 4/19 AH Phillips 2/25 F Campbell 2/30	def by	Youlden Parkville 311 AN Skate 69 AH Phillips 59* G Diciero 53 N Demelis 29 TR Watson 29 K Mitchell 27 B Proud 26 J Stephen 6/95 K Boudville 2/64	Como Park West
SF	5-Mar-16 6-Mar-16	Youlden Parkville 159 AN Skate 28 A Kayser 23 AH Phillips 21 K Garepally 3/25 L Virk 2/2 GS Dhillon 2/21 and 7/167 TR Watson 36* AH Phillips 32* A Kayser 24 S Billa 2/21	def	Indigos 139 S Billa 53 S Kuraparthi 24 AH Phillips 4/19 N Demelis 3/50 DL Burley 2/18	McAlister Oval
GF	12-Mar-16 13-Mar-16 19-Mar-16	Youlden Parkville 99 N Demelis 23 J Arnold 4/39 R Baker 3/8 G Baker 2/17 and 264 A Kayser 79 N Demelis 70 G Diciero 42 R Baker 4/45 J Arnold 2/35 C Diamond 2/56	def by	Flemington Colts 128 C Young 46 C Diamond 39 K Mitchell 5/28 AH Phillips 3/43 and 4/237 C Diamond 82* D Breen 46 J Yorke 35 M Naudi 35 AH Phillips 3/70	Ryder Oval

THIRD ELEVEN - WON 11 LOST 6 DRAW 4

Round	Dates	Home Team	v	Away Team	Venue
1	2-Oct-15	Youlden Parkville	drew	Indigos	Ryder Oval
2	10-Oct-15	Burnley CYMS		Youlden Parkville	
		152 M Poultney 44 D Ellen 26* W Schultz 3/28 A Cairnes 3/41 CM Cairnes 2/35	def by	6/205(cc) A Medell 104 JG Pearce 27* M Sagoe-Crentsil 23 V Sharma 2/27 M Mehta 2/35 L Toohey 2/62	Fawkner Park 3 Cordner Oval
3	17-Oct-15	Youlden Parkville		Sacred Heart	
		86 S Newing 40 B Mason 4/14 J Ryan 3/24 T Barraclough 2/23	def by	5/91 N Pollock 28* B Buttigieg-Clarke 22 J Studds 20 D Hanrahan 2/21	McAlister Oval
4	24-Oct-15	Youlden Parkville		Monash University	
		179 D Hanrahan 57 MW van Run 33 RJ Phelps 31 S Ali 25 G Karanjavkar 4/29 S Gadakh 2/23	def by	9/186 S Boppidi 46* S Singh 37 S Ali 3/43 E Thomas 2/29 S Akhtar 2/36	McAlister Oval
5	31-Oct-15	South Yarra	drew	Youlden Parkville	Como Park East
6	7-Nov-15	Reds	drew	Youlden Parkville	Flemington Rd Oval
7	14-Nov-15	Youlden Parkville		Barnawartha North	
		7/189(cc) S Akhtar 70 M Sagoe-Crentsil 40 SB Crimmins 27 D Shepherd 20* DT Bowden 2/10 P Huxley 2/30 R Morris 2/38	def	175 P Mooney 82 D Sczygiol 51 RJ Phelps 3/16 M Diciero 3/35 S Akhtar 2/33	McAlister Oval
8	21-Nov-15	Youlden Parkville		South Yarra	
		112 SB Crimmins 28 G Sanders 3/11 R Peries 2/15 D Strachan 2/18	def by	5/175(cc) M Richards 82 N Dawson 24 F Hughes 24 JG Pearce 2/25	McAlister Oval
9	28-Nov-15	Youlden Parkville		Flemington Colts	
		7/188(cc) D Mott 47* RJ Phelps 45 V Chitale 37 D Shepherd 24 M Jackman 2/20 HO Robertson 2/38	def	121 V Thakkar 50 M Watson 4/10 TR Watson 2/10 RJ Phelps 2/15	McAlister Oval

THIRD ELEVEN - WON 11 LOST 6 DRAW 4 (Cont.)

10	5-Dec-15	Barnawartha North		Youlden Parkville	
		138 P Huxley 33* N Arnold 32 MT Leeder 4/13 J Paevere 2/14 JG Pearce 2/27	def by	168 TR Watson 53 D Shepherd 32 JG Pearce 20 D Sczygiol 4/29 P Mooney 2/2 D Huxley 2/15	Edmund Herring Memorial Oval
11	12-Dec-15	Sacred Heart		Youlden Parkville	
		159 B Mason 46 J Ryan 37 JG Pearce 3/20 SD Vance 3/23 M Diciero 2/18	def by	174 JG Pearce 67 SB Crimmins 37 N Pollock 4/24 B Mason 2/17 J Ryan 2/42	Fawkner Park 3 Cordner Oval
12	19-Dec-15	Flemington Colts		Youlden Parkville	
		3/52 C Young 22* SL Robinson 21* F Campbell 2/14	drew		Holland Park
13	9-Jan-16	Monash University		Youlden Parkville	
		9/110(cc) G Lewis 23 AD Herath 21 CM Cairnes 3/7 JG Pearce 3/17	def by	9/187(cc) SD Vance 45 SB Crimmins 40 TR Watson 20 N Ali 4/38 S Gadakh 2/29	Monash University Oval 1 (Frearson Oval)
14	16-Jan-16	Youlden Parkville		Sacred Heart	
		9/165(cc) TR Watson 58 M Sagoe-Crentsil 41 B Mason 4/7	def	131 J Ryan 48 T Nzenza 20 CM Cairnes 3/28 JG Pearce 2/5 MW van Run 2/17	McAlister Oval
15	23-Jan-16	Youlden Parkville		Indigos	
		4/81 U Vartak 2/23	def	80 M Narayan 20 JG Pearce 4/18 A Cairnes 2/13 M Diciero 2/16	McAlister Oval
16	30-Jan-16	Youlden Parkville		Burnley CYMS	
		77 J Kiran 30 V Sharma 4/9 D Smith 2/9 P Deakin 2/15	def by	7/158(cc) M Poultney 52 D Smith 31 S Leydon 28 A Mariadason 21 CM Cairnes 3/43	McAlister Oval
17	6-Feb-16	Parkville District		Youlden Parkville	
		35 A Rusjan 5/15 MW van Run 3/12	def by	4/36 DM Roffey 2/4	Walker St Oval East
18	13-Feb-16	Indigos		Youlden Parkville	
		9/154(cc) R Parasuram 38 R Sharma 28 I Singh 28* S S Ravi 27 M Diciero 3/21 A Rusjan 2/17 A Cairnes 2/34	def by	5/159 A Kayser 69* W Daniell 23 V Bhutani 2/26	Flemington Rd Oval
19	20-Feb-16	Youlden Parkville		Reds	
		2/102 T Kabier 45* W Daniell 25 D Hanrahan 24*	def	93 T Holland 42 R Thomas 25 A Medell 5/9 (inc hat-trick) CM Cairnes 3/31	McAlister Oval
20	27-Feb-16	Youlden Parkville		Parkville District	
		63 AR Paulett 23 DM Roffey 4/8 M Rofe 3/12 and 6/90 D Hanrahan 32* S Sadiq 2/21	def by	7/67(dec) JG Pearce 2/5 A Medell 2/11 J Sadler 2/13	McAlister Oval
SF	5-Mar-16	Flemington Colts		Youlden Parkville	
		9/94(cc) SL Robinson 20 JG Pearce 3/18 CM Cairnes 2/6	def	78 M Diciero 22 B Alcock 4/21 T Steinhardt 3/21 J Sharma 2/16	Holland Park

FOURTH ELEVEN - WON 14 LOST 7 DRAW 2

Round 1	Dates 4-Oct-15	Home Team Youlden Parkville	v	Away Team Monash University	Venue
		125 S Akhtar 27 P Masilamani 4/15 S Gadakh 3/24 LK Mawasinghe 2/16	def by	8/131 S Gadakh 34 E Thomas 3/21 A Cairnes 2/19	Princes Park 2
2	10-Oct-15	Youlden Parkville		Carnegie	
		4/198(cc) S Akhtar 48 S Newing 46 J Perkins 21* J Sanghvi 2/14 U Patel 2/25	def	96 P Trivedi 22 T Robinson 21 MT Leeder 3/7 SG Herbert 3/17 M Khan 2/25 MW van Run 2/28	McAlister Oval
3	17-Oct-15	Power House		Youlden Parkville	
		100 RA Grant 29 SG Herbert 3/11 MJ Perkins 2/7 D Shepherd 2/10 MW van Run 2/26	def by	7/101 T Haddock 28 G Gupta 3/18 N Nagaraj 3/20	Fawkner Park 2
4	25-Oct-15	Bentleigh		Youlden Parkville	
		9/195(cc) SG Patel 65 S Singh 47* A Martin 31 SG Herbert 4/21 J Paevere 3/23	def	75 S Newing 25 S Singh 3/24 SG Patel 2/11 P Mahajan 2/13	Centenary Park East
5	31-Oct-15	Youlden Parkville		South Yarra	
		6/153(cc) MJ Perkins 40* S Newing 30 MW van Run 24 J Scurry 2/6 S Singh 2/31 T Balaraman 2/41	def	112 N Martin 21 A Rusjan 4/14 A Medell 2/17	McAlister Oval
6	7-Nov-15	Youlden Parkville	drew	Reds	McAlister Oval

FOURTH ELEVEN - WON 14 LOST 7 DRAW 2 (Cont.)

7	14-Nov-15	Burnley CYMS 7/114(cc) D Leydon 56 D Prout 22 SG Herbert 3/6 A Rusjan 3/25	def by	Youlden Parkville 4/116 AJ Steward 85 J Scrimshaw 3/45	Fawkner Park 2
8	21-Nov-15	South Yarra 96 A Ross 2/4 MJ Perkins 2/16 T McGregor 2/25	def by	Youlden Parkville 127 MW van Run 56 MJ Perkins 32 PG Martin 4/16 A Piggott 2/22 N Martin 2/27 S Howard 2/31	Como Park East
9	28-Nov-15	Power House 104 V Vijayan 30 T McGregor 3/33 M Khan 2/6 MJ Perkins 2/16	def by	Youlden Parkville 5/172(cc) AJ Steward 55 CB Anderson 43 MJ Perkins 23 V Vijayan 2/34 S Lakshman 2/35	Fawkner Park 5
10	5-Dec-15	Youlden Parkville 80 M Khan 29 L Ponting 2/12 K Pothigadu 2/17 P Spierling 2/23 T Nzenza 2/23	def by	Sacred Heart 6/92 A Elliot 34* A Van Gerrevink 2/5 SG Herbert 2/21	McAlister Oval
11	12-Dec-15	Youlden Parkville 8/195(cc) J Douglas 59 AJ Steward 51 MJ Perkins 32 R Glen 3/17 D Richardson 2/35	def	Burnley CYMS 8/144(cc) D Prout 52* D Leydon 27 T McGregor 5/23 AJ Steward 2/15	McAlister Oval
12	19-Dec-15	Youlden Parkville 74 G Maynard 3/12 JM Evans 2/10	def by	Sacred Heart 2/83 T Cooper 36 II Ross 25* J Bradley 21*	McAlister Oval
13	9-Jan-16	Youlden Parkville 1/108 MW van Run 36* AJ Steward 31*	def	Power House 96 D Babu 34* MJ Perkins 3/8 MW van Run 3/17 AJ Steward 2/12	McAlister Oval
14	17-Jan-16	Youlden Parkville 107 J Perkins 31 AJ Steward 27 P Schapiro 5/24 N Moskow 2/26	def by	Maccabi AJAX 9/113 D Ellinghaus 29* A Rusjan 6/27 (inc hat-trick)	Ryder Oval
15	23-Jan-16	Monash University 69 T McGregor 4/23 AJ Steward 2/13 MW van Run 2/15	def by	Youlden Parkville 4/73 DS Pizzey 28* A Neog 2/14	Monash University Oval 2
16	30-Jan-16	Carnegie	drew	Youlden Parkville	Lord Reserve
17	6-Feb-16	Youlden Parkville 60 S Sandri 3/3 C Rowe 2/17	def by	Gunbower United 148 C Rowe 30 D Williams 4/21 J Douglas 2/27	McAlister Oval
18	13-Feb-16	Youlden Parkville 3/215(cc) MJ Perkins 90* AJ Steward 53 RJ Phelps 27* G Lewis 2/22	def	Monash University 119 T Bhatt 37 J Douglas 4/33 AJ Steward 2/12 T McGregor 2/19 SG Herbert 2/20	McAlister Oval
19	20-Feb-16	Reds 118 S Thompson 32 T Gould 22 T McGregor 4/18 SG Herbert 2/6	def by	Youlden Parkville 163 AJ Steward 42 MJ Perkins 35 S Akhtar 33 D Rogerson 3/40 R Luo 2/7	Flemington Rd Oval
		J Douglas 2/23		N Penfold 2/25	
20	27-Feb-16		def		Fawkner Park 1
20 SF	27-Feb-16 5-Mar-16	J Douglas 2/23 Gunbower United 5/201 C Rowe 83* R Eriksson 75	def def by	N Penfold 2/25 Youlden Parkville 8/192(cc) S Akhtar 68 S Noss 30	Fawkner Park 1 Koornang Park
		J Douglas 2/23 Gunbower United 5/201 C Rowe 83* R Eriksson 75 AJ Steward 2/23 MT Leeder 2/29 Carnegie 138 P Trivedi 55 S Akhtar 4/24 J Sadler 2/5 MT Leeder 2/16		N Penfold 2/25 Youlden Parkville 8/192(cc) S Akhtar 68 S Noss 30 AJ Steward 28 M Reid 3/36 J Stuart 2/32 Youlden Parkville 5/305(cc) S Noss 99* KD Silva 80 MW van Run 36 S Akhtar 34 RJ Phelps 22*	

FIFTH ELEVEN - WON 9 LOST 9 DRAW 2

Round	Dates 4-Oct-15	Home Team Youlden Parkville	v	Away Team Gunbower United	Venue
		81 SG Herbert 45* S Sandri 3/17 R Higgins 2/4 S Johnston 2/6 G Tait 2/10	def by	5/296(cc) X Jetson 174 S Sandri 59 JA Wyatt 33 AJ Steward 3/51	Western Oval
2	11-Oct-15	South Yarra Sunday XI		Youlden Parkville	
		3/225(cc) M Richards 102* N Alam 52 PG Martin 45* S Nandury 2/27	def by	8/229 RJ Phelps 57 LA La Fontaine 56 CJ Markwell 42* A Yang 20 IR Pringle 4/43 D Emmerton 2/34	Como Park East
3	18-Oct-15	Youlden Parkville		Thornbury Turf Strokers	
		118 AJ Steward 33 I Miller 5/18 PA Taylor 2/11	def	72 D Hendry 34 M Watson 4/10 CM Cairnes 4/16	Ryder Oval
4	25-Oct-15	Youlden Parkville		Parkville District	
		90 M Reilly 5/12 K Ullah 2/6 C Thilakarathne 2/14	def by	0/94 SJ Pickering 37* C Radford 24*	Ryder Oval
5	1-Nov-15	Youlden Parkville		Monash University	
		117 KD Silva 22 R Savara 6/38 T Bhatt 2/14	def by	9/152(cc) G Lewis 50 KD Silva 3/14 CJ Cairnes 2/12 JR Corrigan 2/12	Ryder Oval
6	8-Nov-15	Youlden Parkville	drew	Bentleigh	Ryder Oval
7	15-Nov-15	Thornbury Turf Strokers 9/156(cc) PA Taylor 42 D Lyons 35 J Carroll 20 JG Pearce 4/27 MT Leeder 2/19 S Nandury 2/29	def by	Youlden Parkville 5/165 JG Pearce 66* S Nandury 26* H Abbas 22 S Wyatt 2/12	Corben Oval
8	22-Nov-15	Bentleigh		Youlden Parkville	
		8/115 V Nikhare 33 A Ali 4/30 E Pizzey 3/7	def	9/93(cc) DA Jackson 20 D Mullane 3/29 A Martin 2/9 B Singh 2/12 SG Patel 2/16	Centenary Park East
9	29-Nov-15	Youlden Parkville		Maccabi AJAX	
		127 DS Pizzey 37 N Moskow 3/13 Mo Rosenbaum 3/33 M Rosenbaum 2/14	def by	7/202(cc) N Joel 53 Z Aflalo 43 B Machlin 26 KD Silva 3/29	Ryder Oval
10	6-Dec-15	Youlden Parkville		South Yarra Sunday XI	
		9/236(cc) KD Silva 134 MJ Perkins 23 D Banova 23 J Douglas 22 J Allen 4/15 VR Richards 2/29	def	122 PG Martin 32 S Bailey 27 KD Silva 2/14 S Pemmaraju 2/16 J Douglas 2/18 S Nandury 2/29	Ryder Oval
11	13-Dec-15	Toorak-Prahran		Youlden Parkville	
		3/259(cc) P Lund 108* O Lund 71 HL Bede 60*	def	9/202(cc) KD Silva 45 S Nandury 42 DS Pizzey 25 WH Fraser-Smith 2/12 HL Bede 2/18 J Kelsall 2/19 A James 2/28	Fawkner Park 2
12	20-Dec-15	Maccabi AJAX		Youlden Parkville	
		2/10 S Pemmaraju 2/3	drew	79 MJ Perkins 22 E Barr 4/13 N Moskow 2/8	Albert Park 12 Armstrong Oval
13	10-Jan-16	Parkville District		Youlden Parkville	
		180 F Ullah 57 K Saini 31 SJ Birkett 21 H Singh 20 S Nandury 3/35 KD Silva 2/21 J Douglas 2/36	def by	7/184(cc) DS Pizzey 45 KD Silva 27 A Sehgal 24 B King 3/24	Brens Oval
14	17-Jan-16	Thornbury Turf Strokers		Youlden Parkville	
		7/137(cc) M Barry 51 CP Hazelman 37* PA Taylor 22 S Nandury 2/14 D Williams 2/21	def by	8/140 RJ Phelps 54 DA Jackson 29 M Barry 2/20 G Newman 2/33	Corben Oval
15	24-Jan-16	Youlden Parkville		Parkville District	
		131 DS Pizzey 30 J Sadler 24 C Thilakarathne 3/19 SJ Birkett 2/14 K Saini 2/24 J Brennan 2/25	def by	5/136 R Bhojwani 58* F Ullah 34 S Nandury 2/35	Ryder Oval
16	31-Jan-16	Youlden Parkville		Reds	
		7/258(cc) DS Pizzey 101 SG Herbert 30 RJ Phelps 30 A Yang 25* T Gould 4/28	def	9/112(cc) D Williams 3/13 KD Silva 2/19	Ryder Oval
17	7-Feb-16	Youlden Parkville		Toorak-Prahran	
	-	170 P Grist 29 A Van Gerrevink 27 JG Pearce 23 WH Fraser-Smith 3/6 P Lund 3/19	def	146 D Polmear 48 P Lund 33 MT Leeder 2/9 J Paevere 2/17 JG Pearce 2/30 KD Silva 2/39	Ryder Oval

FIFTH ELEVEN - WON 9 LOST 9 DRAW 2 (Cont.)

18	14-Feb-16	Youlden Parkville 38 E Barr 4/3 P Schapiro 2/1 A Katz 2/8 and 3/99 DS Pizzey 39* N Moskow 2/28	def by	Maccabi AJAX 3/72(dec) B Machlin 33* D Williams 2/21	Ryder Oval
19	21-Feb-16	Toorak-Prahran 1/115 B Lloyd 50* D Polmear 43	def	Youlden Parkville 111 DS Pizzey 29 J Sadler 21 TM Lloyd 2/14 L Fraser-Smith 2/18 J Lloyd 2/21	Fawkner Park 2
20	28-Feb-16	South Yarra Sunday XI 8/182(cc) B Stratos 66 SJ Olufson 28 C Renilson 24* J Spooner 21 KD Silva 3/22 S Pemmaraju 2/25 A Sehgal 2/26	def by	Youlden Parkville 3/230(cc) M Sagoe-Crentsil 82 JR Corrigan 70 DS Pizzey 41* PG Martin 2/50	Como Park East

Milestones

Anthony Steward – 300 Games

Anthony "Fooey" Steward arrived at YPCC after responding to an advert in the local paper back in 1987. The current season was his 29th at the Club. His career boasts 3 years on the committee, 2 duck awards, 9 bowling awards, two batting awards, six Ryder Awards, and a Club Champion Award. His 3937 runs at 17.73 and 431 wickets at 16.89 give him true all rounder status. NO OTHER PLAYER has taken more wickets than Anthony in the history of the Club.

Fooey also holds the highest 9th wicket partnership in the history of the Club (for any Eleven) with an undefeated stand of 110* with Ken Spargo being in the Second Eleven against

Altona North in 93/94. He holds a further four Club batting partnership records; highest for the 1st wicket in the 3rd Eleven (136 with DJ Dewey Vs Carnegie - 2009-10); highest 7th wicket partnership in the 3rd Eleven (129 with IK Kalubovila vs Flemington in 2006/07); highest 10th wicket in the 3rd Eleven (55 with GC Down Vs Spotswood in 2006-07); and highest for the 7th wicket in the Fourth Eleven (80 with CA Cowland vs. Old Essendon Grammarians in 2005-06).

His YPCC career is comfortably longer than the lives of many of the current playing group. He is very much part of the YPCC furniture, albeit that ornate and creaky chair in the corner, that is uncomfortable to sit on.

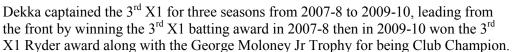
This season Fooey played his 301st match, equalling Brian O'Reilly's record for the most matches played for YPCC. That match happened to be the 4th X1 Grand Final where he was an integral part of a premiership team, his FIRST at YPCC! We congratulate Fooey on this remarkable achievement and look forward to him breaking Brian's record at the start next season.

Matches	Runs	Average	High Score	Wickets	Average	Best Bowling	Catches	Runouts (stumpings)
301	3937	17.73	133	431	16.89	6-50	118	15(3)



Derek Dewey – 150 Games

Dekka first represented YPCC in the season of 2003-04 when David Burley introduced him to the club. In his first season he played 7 games in the 3^{rd} X1 as a batting all rounder making 102 runs and taking 14 wickets. Whilst still gracing the bowling crease way too often during his career, the next season saw Dekka take the gloves and become a very reliable keeper batsman. With twelve 50's, a single hundred (110 v the Reds in 2008-09) and 2657 runs he is firmly entrenched in the top 10 all time run scorers for the club. Amazingly the three century partnerships he has been involved in were all with Fooey (one being a record for the 1st wicket in the 3rd X1), which is clearly a testament to his patience. His keeping and fielding abilities have resulted in him being involved in an impressive 148 dismissals which places him third on the list of fielding dismissals.



ed rd

Since giving up the captaincy of the 3^{rd} X1 he has moved through the seconds and into the 1^{st} X1, firstly as a keeper and then as captain where he has led the 1^{st} X1 to successive Grand Final appearances.

Off the field he has been member of the committee for the last six seasons where he has been involved in organising social events, assisting in the running of the In2Cricket program on Saturday mornings, and recruiting new players to YPCC.

Congratulations Dekka. We hope you continue to represent the mighty YPCC well into the future.

Bowling	Overs	Maidens	Runs	Wickets	5WI	BBI	AVE	STRIKE
	342.1	43	1326	50	0	4/28	26.52	41.06
Fielding	Catches 45	Catches (WK) 63	Stumpings 17	Runnots UnAss 3	Runouts 20	s Ass		
Batting	INNINGS	NOs*	100s	50s	DUCKS	HS	RUNS	AVE
	155	23	1	12	18	110	2657	20.13

David Burley – 100 Games

Burls arrived at YPCC at the start of the 2001/02 season and announced himself with a bang taking 8 for 41 in his second game against a shell shocked Old Essendon Grammarians in the 3rd X1! David Haines the 3rd X1 captain on the day described the spell as the "best fast bowling he had seen". Not surprisingly that 8 for 41 remains his best figures for YPCC, however he has since taken three more Michelle's (one being his lovely wife) amongst his haul of 188 wickets at 18.60. Those 188 wickets place him equal 11th on the list of wicket takers for YPCC.

Burls has consistently charged in and given his all with the ball. He has been rewarded with $3^{rd} X1$ Ryder award in 2003-04 as that teams best player and in 2014-15 took out the bowling award for the $2^{nd} X1$.



Despite moving to Gisborne a few seasons back Burls has continued to play almost every game (when not injuring himself with chainsaws) and has demonstrated what a great clubman he is by housing and supplying work for the odd English gap year player visiting YPCC.

Congratulations Burls on reaching the 100 game milestone. May there be many more games to come.

Matches	Runs	Average	High Score	Wickets	Average	Best Bowling	Catches	Runouts
109	286	6.22	28*	188	18.60	8-41	37	5

Rohan Dwyer – 100 Games

A former MotoGP rider, Rohan "Tumble" Dwyer arrived at YPCC at the start of the 2009-10 as a 43 year old having not played cricket since junior cricket more than 30 years before. Not deterred by taking out the duck award in his first season he went on to become a permanent fixture in the lower X1s as an opening batsman and wicket keeper.

Other than picking up that duck award, Rohan has racked up 799 runs at 8.78 with a highest score of 39. In 2014-15 he took out the 4th X1 batting award. He snagged his one wicket for the Club in his first over for the Club when he had Anthony Ausage of the Reds caught behind. He has been vice captain of the 4th X1 and has captained both 4th and 5th X1s.

Rohan has by far eclipsed his efforts on the field with his efforts off it. Rohan

has spent four years on the committee where he was in charge of Sponsorship and Fundraising. He has also donated hundreds of kilos of smallgoods that have been either sold to help raise money at fundraising BBQs, or been used in sandwiches etc to feed the players during the afternoon tea breaks. His efforts off the field were recognised when he was awarded the Tom Harrington Memorial Trophy as Best Clubperson in 2010-11.

Congratulations Rohan on playing 100 games. Hopefully there are a few more to come!

Matches	Runs	Average	High Score	Wickets	Average	Best Bowling	Catches	Runouts (Stumpings)
100	799	8.78	39	1	24.00	1-7	31	8(4)

Matthew Perkins – 100 Games

After watching his son Jack have a ball in the In2Cricket and Super 8 Junior programs Matt Perkins (he of the YPCC blazer) decided he would take up the game for the first time, at the age of 41, part way through the 2009-10 season. Seven seasons later Matt joins the list of players who have represented the Club in 100 or more games!

For someone who had not played the game before at a competitive level, Matt's achievements at the Club are remarkable. He has 1350 runs at 18.00 with five fifties and a top score of 90 not out coming this season. He also has 67 wickets at 15.59 with a best bowling effort of 5-33. In 2013-14 he won both the 4th X1 batting trophy and the Ryder

award for the best player in that team. His 149 partnership with Paul Sinclair for the 5^{th} wicket in 2012-13 is a record for that wicket in the 4^{th} X1.

Matt is a two time premiership player. In his first premiership he was part of the two largest partnerships for the game. His partnership of 55 for the seventh wicket with Adam Tucker in the second innings dragged the 3^{rd} X1 from effectively 6-12 overnight to a score that could later be defended. This season Matt took over as captain of the 4^{th} X1 and led 4^{th} X1 to their first flag.

Off the field Matt has put in a power of work as part of the committee, specifically as the Junior Cricket Development Co-ordinator. He has also not been averse to organising the odd "pop up" social event in an effort to keep the social side of the club ticking along. This work saw Matt awarded the Tom Harrington Memorial Trophy as Best Clubperson both 2011-12 and 2012-13.

Congratulations Matt of achieving the 100 game milestone. May there be many more to come.

Matches	Runs	Average	High Score	Wickets	Average	Best Bowling	Catches	Runouts (Stumpings)
102	1350	18.00	90*	67	15.59	5-33	42	8(1)





Paul Sinclair – 100 Games

After arriving at YPCC at the start of the 1993-94 season as Captain Coach it is hard to think of another person that has had as great an influence on the Club as Paul Sinclair. His first job after arriving was to paint the clubrooms (how many times has he told that story?) and he has not stopped working for the Club since! Two seasons as Captain Coach, another three seasons as senior Coach, three seasons as a general committee member, and the last nine seasons as President of YPCC, just scratch the surface of the contribution that Paul has made to the Club. Along with George Myconos, Paul was the key player in starting YPCC's Junior program that has invigorated the Club and gone a long way to ensuring the future of YPCC.



Pauls efforts on and off the field saw him awarded the Tom Harrington

Memorial Trophy as Best Clubperson in 2007-08. In 2009 the Club made him a Life Member for his contributions. His association with YPCC is a family affair. Every member of his family has made a significant contribution to the Club with both his parents being awarded Best Clubperson Awards before Paul was awarded his!

After being stuck on 99 games for more than a season due to a dodgy hamstring and then a health scare he finally his 100th game this season. During those 100 games Paul has racked up 2588 runs at 26.69 with fourteen fifties with his highest score of 102 being his only century. He has taken 106 wickets at 16.30 with three five wicket hauls and a best of 5-29. He won the 1st Ryder Award in 1993-94, the 3rd X1 Ryder Award in 2008-09 and the 4th X1 Ryder Award in 2012-13 as the best player in those X1s. In 1994-95 he won the 1st X1 Bowling Award and in 2012-13 took out the 4th X1 Batting Award. His finest season was the 1996-97 season where he won the George Moloney Junior Trophy as Club Champion after taking 18 wickets and making 341 runs in the 1st X1. His 149 partnership with Matt Perkins for the 5th wicket in 2012-13 is a record for that wicket in the 4th X1.

Well done Paul on finally getting to the 100 game milestone. YPCC hopes your involvement with the Club continues for many a year to come.

Matches	Runs	Average	High Score	Wickets	Average	Best Bowling	Catches	Runouts
100	2588	26.69	102	106	16.30	5-29	30	9



The Under 12D team and supporters in celebration of their premiership.

Mercantile Cricket Association - D Grade

Round GF - Sat 19 Mar 2016 (11:00AM)

Gunbower United

def by

Youlden Parkville

Venue: Fawkner Park 2

Result: Youlden Parkville WON FIRST INNINGS

Toss won by Youlden Parkville Batted first: Youlden Parkville

1st Innings - Youlden Parkville								
		R	4s	6s				
AJ Steward	c J Clayton b M Caspi	4	0	0				
*MJ Perkins	b M Caspi	20	2	0				
S Akhtar	c S Sandri b R Eriksson	26	2	1				
MW van Run	b R Higgins	61	5	4				
S Noss	c J Clayton b R Eriksson	74	5	5				
KD Silva	c D Watson b S Sandri	30	1	3				
RJ Phelps	c P Czabotar b R Eriksson	10	0	1				
+DS Pizzey	c W Cumming b C Rowe	8	1	0				
SG Herbert	not out	11	0	0				
A Rusjan	c & b R Eriksson	1	0	0				
MT Leeder	run out (M Caspi)	0	0	0				
T McGregor	dnb							
	Extras	8						
	(nb 2, w 4, b 1, lb 1)							
	Total	253						
	Overs	44.4						

FOW: 26 (MJ Perkins) 32 (AJ Steward) 103 (S Akhtar) 125 (MW van Run) 191 (KD Silva) 225 (RJ Phelps) 231 (S Noss) 246 (DS Pizzey) 250 (A Rusjan) 253 (MT Leeder)

Bowling	0	М	w	R	Nb	Wd
C Rowe	9.0	0	1	23	0	2
D Barnes	3.0	0	0	11	0	1
M Caspi	9.0	2	2	33	1	0
J Stuart	4.0	0	0	36	0	0
W Cumming	1.0	0	0	18	0	0
R Eriksson	8.4	0	4	50	1	1
R Higgins	7.0	0	1	58	0	0
*S Sandri	3.0	0	1	22	0	0

1st Innings - Gunbower United

		R	4s	6s
*S Sandri	c AJ Steward b S Akhtar	46	6	0
P Czabotar	b MW van Run	28	3	0
R Eriksson	st DS Pizzey b S Akhtar	19	0	0
D Watson	c RJ Phelps b S Akhtar	3	0	0
C Rowe	st DS Pizzey b S Akhtar	4	0	0
M Caspi	b KD Silva	19	0	3
+J Clayton	c DS Pizzey b KD Silva	6	0	0
G Cvetkovic	c JR Corrigan (sub) b KD Silva	17	2	1
R Higgins	not out	12	1	0
D Barnes	b AJ Steward	0	0	0
J Stuart	b AJ Steward	1	0	0
W Cumming	dnb			
	Extras	8		
	(nb 0, w 5, b 1, lb 2)			
	Total	163		
	Overs	38.1		

FOW: 53 (P Czabotar) 96 (R Eriksson) 99 (S Sandri) 101 (D Watson) 118 (C Rowe) 127 (M Caspi) 136 (J Clayton) 157 (G Cvetkovic) 157 (D Barnes) 163 (J Stuart)

Bowling	0	М	w	R	Nb	Wd
MT Leeder	6.0	1	0	17	0	1
SG Herbert	5.0	0	0	31	0	1
MW van Run	6.0	1	1	27	0	0
S Akhtar	9.0	0	4	23	0	1
KD Silva	8.0	1	3	48	0	2
AJ Steward	4.1	0	2	13	0	0

Man of the Match: S Akhtar












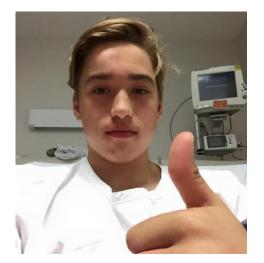































SEASON SUMMARY 2015-16

Season win/loss record

Team	Mat	W1	W2	Draw	L1	L2	%Win
A Grade	14	7	1	1	4	1	57%
A Reserve	17	12	0	2	1	2	71%
C Grade	21	11	0	4	6	0	52%
D Grade	23	14	0	2	7	0	61%
D Sunday Grade	20	9	0	2	9	0	45%
Total	95	53	1	11	27	3	56%

Season batting statistics

Team	Runs	Wkts	Runs/Wkt	Overs	Runrate	100s	50s	Ducks
A Grade	3168	141	22.47	894	3.54	1	13	24
A Reserve	3264	154	21.19	922	3.54	1	9	24
C Grade	2339	139	16.83	638	3.67	1	6	23
D Grade	3109	155	20.06	742	4.19	0	13	26
D Sunday Grade	2898	168	17.25	795	3.64	2	6	32
	14778	757	19.52	3991	3.70	5	47	129

Season bowling statistics

Team	Wkts	Runs	Runs/Wkt	Overs	Runrate	FiveW
A Grade	139	2746	19.76	773	3.55	5
A Reserve	156	2495	15.99	852	2.93	2
C Grade	153	2171	14.19	644	3.37	2
D Grade	184	2580	14.03	786	3.28	2
D Sunday Grade	119	2783	23.39	695	4.00	0
	751	12775	17.01	3750	3.41	11

Legend	
W1	Number of 1st innings wins
W2	Number of outright wins
Draw	Number of Draws and Ties
L1	Number of 1st innings losses
L2	Number of outright losses
100s	Number of hundreds scored for this team
50s	Number of fifties scored for this team
0s	Number of ducks scored for this team
FiveW	Number of five wickets in an innings taken for this team



www.ypcc.org.au