# YOULDEN

# CRICKETER'S ALMANAC 2023-24



A STATISTICAL REVIEW OF YOULDEN PARKVILLE C.C. FOR THE SEASON 2023-24

### **FOREWORD**

The 2023-24 season marked the end of an era. For all but a very small number of players the Ryder pavilion has been a constant in their time at YP but its time, and that of the newer changerooms, has come to an end with both being demolished after the completion of the season. A brand-new facility is now in the process of being constructed that will (hopefully) better cater for the club that has expanded from three Men's teams in 1997 when the old pavilion was opened to 8 Men's teams, 3 Women's teams, 12 Junior teams and a number of other programs including Cricket Blast and an All-Abilities program!

On the field the Seniors YP once again fielded 8 Men's teams but added a 3<sup>rd</sup> Women's team to the club due to an influx of players. The new Women's team was captained by Jo Guiney. Aside from that I took over the captaincy of the 2<sup>nd</sup> X1 from Derek Dewey, Ryan Wandal took over the 3<sup>rd</sup> X1 from me, Jack Murphy captained a team for the first time taking over from Silva as the 5<sup>th</sup> X1 captain, Farhan UI Haq took on the role as 6<sup>th</sup> X1 captain from Vince Murphy in a team that moved from D Grade to C Sunday, Greg Banova took over from Mark Ryan as the 7<sup>th</sup> X1 captain in a team that moved from D Sunday to D Grade and Mark Ryan took the reins of 8<sup>th</sup> X1 from Paul Sinclair in a team that moved from D Grade to D Sunday. Four of the senior teams played finals with the first Women's team finishing the season in second place before being defeated in a close semi-final by Maribyrnong Park St Marys. In the MCA, despite being made up of fill ins for most of the season the 4<sup>th</sup> X1 finished in 4<sup>th</sup> spot on the ladder before bowing out in a one-sided semi-final to the eventual premier Powerhouse. The 5<sup>th</sup> X1 also finished the season in 4<sup>th</sup> spot and were defeated in the semi final by Parkville Districts 3<sup>rd</sup> X1 in a low scoring game. Finally, the 1<sup>st</sup> X1 returned to the finals, winning their first final in eight seasons, before eventually losing to eventual premier South Yarra in the preliminary final. For both the 1<sup>st</sup> X1 and 5<sup>th</sup> X1's those two finals defeats were the only game they played against that opposition all season.

The Powerful Owls program continued to build on their success from the previous year with approximately 118 (down 7) children strutting their stuff in YP teams or as part of the Blasters program. The Club fielded 10 junior teams for the season, plus two combined girls team with Kensington Juniors CC and Brunswick CC which was up two on last season. Eight of the nine competition teams made the finals. Unfortunately, just one of those teams, under 12 girls team, making it to the big dance where they were eventually defeated. It was the first time in five seasons the junior program had not delivered at least one flag! Several of the juniors did well enough to win association awards. Max West won the batting award in under 12(4), Harsh Sinha won the fielding award in under 16(3), Ben Aldridge won the Under 14A bowling award, Baxter Payne won the Under 16(1) bowing award, Edie Kellaway won the All girls Under 12 North bowling award and Jude Parsons won the batting and bowling awards for the VMCU R Allen Under 14 Shield carnival.

A whopping 180 senior players strutted their stuff for YP, nineteen more than last season and thirty nine more than two seasons ago! All of them are featured in this almanac. We had 54 players who made their YPCC debuts this season, of which just 26 played four or more games. Another 7 from the junior program (Dylan Goss, Archie Jones, Armaan Sen, William Storrs, Oscar Trinchi, Samuel Wilson and Tristian West) made their senior debut, making it 92 in the last nine seasons.

Individual highlights occurred regularly throughout the season in the seniors. John Pearce took over from Anthony Steward as the leading run scorer across all grades since the start of the 1984-85 season. Maz Stonehouse set a new mark for the highest score in the WT20 comp for YP when she bludgeoned 92 off 77 deliveries against Brunswick to surpass the previous best of 88\* set by Keira Offer during the 2019-20 season. Alex Avraam took out the MCA A Grade MVP award and Vincent Bush won the MCA B Sunday batting average. A negative highlight was the 2<sup>nd</sup> X1 equalling the team lowest score by a YP Men's team in at least 40 seasons when it was dismissed for just 28 against Melbourne City!

There were, what is likely a club record, 10 centuries scored during the season. Daniel Shepherd made the highest score of the season when he made 127 against Indigos in B North in round 15 on McAlister oval. On the same day in B Sunday on Ryder Vincent Bush made his second century for the season when he made 124 not out against Sunrise. Vince's first ton came four rounds earlier in B Sunday when he made 108 against Footscray United. Both of Vince's hundreds were made as a 15 year old and, interestingly, in both games Vince made hundreds an opposition player also made a ton! Vince wasn't the youngest player to make a hundred though with a just turned 14 year old Medhansh Bhosle smashing an even 100 in round 4 in B North against Brunswick. Mukund Sivakumar and Siddhant Godbole both made centuries in A Grade. Mukund made 105 against Royal Park Reds in round 3, the first game played by A Grade for the season, and Sid made 105 not out in round 7 against National. In D Grade Rik Brown (100) and Matthew Perkins (101) made hundreds in successive weeks against Sacred Heart and Williamstown Colts respectively in the first two games after Christmas. It was Matt's first games for the season after missing the first half of the season travelling the world. In A Reserve Angus Ross capped off a consistent season by making his first Senior century when he scored an unbeaten 100 against Parkville District in round 17. The final century for the season was made by Jack Giacomo who made 108 opening the batting against Sunrise in B Sunday in round 19. Two games earlier Jack also claimed the best figures for the season when he took 6-20 in B Sunday against Footscray United. In round 4 Xavier Murphy took the seasons only hat trick when he claimed 5-19 against Sacred Heart. Ten other five wicket hauls were achieved. In A Reserve Jack Giacomo took 5-35 against Melbourne Falcons, Freddy Stringer took 5-43 against Melbourne City, Arvind Bazaz took 5-26 against Flemington and Irfan Azam took 5-18 against Melbourne City. In B North Eamon Pizzey took 5-48 against Royal Park Reds. In B Sunday Tarun Talwar took 5-39 against Brunswick and Ashwin Kumar took 5-57 against Moonee Valley. In C Grade Farhan Ul Haq took 5-20 against Emerald Hill and Sanjeev Sinha took 5-36 against South Yarra. Finally in D Grade Paul Le Sueur took 5-35 against Sacred Heart.

There are so many more stories to come out of 2023-24, so read on to refresh your memory. – Barney

## BEST CLUBPERSON – Matt and Erika Hopcraft The Tom Harrington Memorial Trophy

Matt and Erika Hopcraft are the winners of this year's Best Club Person Award. In doing they have become the first joint winners of arguably the Clubs most prestigious award. Ever since their son Lachlan (last year's coaches award recipient) first joined YP they have been constants around the club. They are regulars at Lachies games, have helped out for years with BBQs, and catered social events. This season that involvement stepped up a level when they ran the Thursday night Senior BBQ pretty much every week without fail! The chicken schnitzel rolls were always perfectly prepared, and the bar area left in a much better state than it normally is. A lot of people who were supposed to be on BBQ duty were "saved" by the hard work of Matt and Erika.



Welcome to YPCC honour roll Matt and Erika, you are a well-deserved winners!

### <u>SENIOR MEN'S CLUB CHAMPION – 1019 POINTS</u>

# The George Moloney Jnr. Trophy Vincent Bush




After finishing third last season, Vincent Bush has become the first current junior player, and as such the youngest player, to win the Men's Club Champion Award. All up Vince made 760 runs, 240 more than anyone else amongst the men, took 22 wickets, 7 catches and completed a run out. His total of 1019 points was the most in the awards history! Finishing 205 points back in second, Alex Avraam had a season that would have won the award in all bar two other seasons making 520 runs, taking 24 wickets and taking 7 catches, all in A Grade. He moved up from sixth spot las season. Finishing a further 82 points back in third place was C Sunday captain Farhan Ulhaq, improving from 35th in 2022-23 season, courtesy of 30 unassisted wickets.

Congratulations Vince on your first George Moloney Jnr Trophy.

## SENIOR WOMEN'S CLUB CHAMPION – 468 POINTS

# The Paul Sinclair Trophy Maz Stonehouse



Maz has finally done it! After finishing runner up in the Club Champion in each of the four seasons of the Women's program, Maz has finally taken out the award for the first time! During the home and away season she took 4 wickets, three catches, completed four assisted run outs, one unassisted run out, and made the second most runs of any of the women during the home and away season with 377 runs at an average of 53.86! Falling just 5 points short of winning her 4<sup>th</sup> straight Club Champion award was Georgina Connelly in 2<sup>nd</sup> place, whilst up and comer Twinkle Raut finished a further 89 points back in 3<sup>rd</sup> place, improving on her 6<sup>th</sup> placed finish from last season.

Congratulations Maz on taking out your third Paul Sinclair Trophy.

### SENIOR BATTING AND BOWLING WINNERS

	FIRST ELEVEN		
Brian O'Reilly Trophy	Batting	Alex Avraam	45.08
Max Nicholls Trophy	Bowling	Andrew Skate	15.84
	SECOND ELEVEN		
Armstrong Biggs Fallon Trophy	Batting	Angus Ross	53.14
John Wood Memorial Trophy	Bowling	Arvind Bazaz	14.33
	THIRD ELEVEN		
<b>Bob Gration Trophy</b>	Batting	Medhansh Bhosle	29.10
Ken Spargo Trophy	Bowling	Eamon E Pizzey	24.31
	FOURTH ELEVEN		
George Moloney Snr. Trophy	Batting	Vincent Bush	79.00
Steven Carroll Trophy	Bowling	Tarun Talwar	19.94
	FIFTH ELEVEN		
Gavin Down Trophy	Batting	John Pearce	28.25
Michael Stringer Trophy	Bowling	Sanjeev Sinha	12.69
	SIXTH ELEVEN		
Greame Anderson Trophy	Batting	Farhan Ulhaq	20.00
David Blake Trophy	Bowling	Farhan Ulhaq	18.00
	SEVENTH ELEVEN		
Bendigo Bank Trophy	Batting	Rik Brown	82.67
Geoff Sinclair Trophy	Bowling	Paul Le Sueur	23.81
	EIGHTH ELEVEN		
	Batting	Oliver Fortescue	27.33
	Bowling	Mark Ryan	14.73
	<b>WOMENS T20 (1)</b>		
Sue Wood Trophy	Batting	Maz Stonehouse	56.29
Mary Sinclair Trophy	Bowling	Twinkle Raut	18.27
	<b>WOMENS T20 (2)</b>		
Sophie Newing Trophy	Batting	Georgina Connelly	98.75
Ciara Boyle Trophy	Bowling	Alana Watson	16.75
	<b>WOMENS T20 (3)</b>		
	Batting	Emma Kingdon	152.00
	Bowling	Sanjana SV	10.33

### JUNIOR BATTING, BOWLING AND COACHES WINNERS

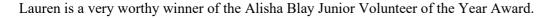
<b>UNDER 16(1)</b>			<b>UNDER 16(3)</b>		
Batting	Vincent Bush	56.38	Batting	Harsh Sinha	94.75
Bowling	Baxter Payne	15.53	Bowling	Alexander Cooper	17.60
Coaches	Jaiharish Anandaraj		Coaches	Joseph White	
UNDER 14A			UNDER 14(1)		
Batting	Jude Parsons	38.86	Batting	Jude Parsons	71.00
Bowling	Ben Aldridge	11.27	Bowling	Raf Longo	16.57
Coaches	Fynn Paz		Coaches	Oscar Trinchi	
UNDER 14(4)			UNDER 14 GIRLS		
Batting	Gabriel Gorman-Jacobs	39.60	Batting	Edith Crouch	130+
Bowling	Hamish Cope	14.22	Bowling	Daisy Fredrickson	14.57
Coaches	Saket Boorisetty				
UNDER 12(2)			UNDER 12(4)		
Batting	Theodore Lugg	29.00	Batting	Max West	47.20
Bowling	Manthan Biwas	15.40	Bowling	Karthik Kasaraneni	14.17
Coaches	Zachary Topliss		Coaches	Daniel Martin	
UNDER 12 GIRLS					
Batting	Ella Smith	144+			
Bowling	Edie Kellaway	10.38			
Coaches	Lillian Malone				

<sup>+</sup> Highest Aggregate for the season

### <u>Alicia Blay Award – Lauren Holland</u>

Alisha Blay was a young mother of one of YP's junior players. She died suddenly three days after our junior presentation event a couple of years ago. She was a person who loved to get in and help and was always active serving people in the club canteen, cleaning it within an inch of its life! She was a good person who enjoyed the life of the YP community. This award is given to a junior parent who has been an outstanding volunteer.

Lauren Holland was the Team Manager for U12 (4) where she helped support the coach and the team which included welcoming new players and families to both the club and cricket. She never missed a beat communicating details of the venue and the batting order. Always early to the games to help set up, support the coach, wrangle with PlayHQ each week - wearing the yellow Team Manager Bib with pride! On top of her Team Manager role, Lauren picked up the bread and meat nearly every week for the Monday BBQ which was a huge help to all the teams.





## YOULDEN RISING STAR – Tem Farrell The Justin J. O'Connor Memorial Trophy

Justin O'Connor was a charismatic and gregarious person and an explosive YP cricketer. He was known as JOC. Justin died tragically at the age of 28 while working for National Pile who were a company subcontracted by Transfield-Obayashi to help build City Link. On 12 May 1997, JOC fell backwards into a drill hole as he cleaned the drill. He was trapped in the hole as it filled with water. He died two days later in hospital. Transfield and National Pile were fined \$25 000 after pleading guilty to providing an unsafe workplace.



YP awards the Justin O'Connor Rising Star Award - a handsome shield - to a first-year senior player who encapsulates some of the enthusiasm for life and YP that JOC had.

In 2023-24 Tem Farrell navigated the step up from Under 16 cricket into full time 2<sup>nd</sup> and 1<sup>st</sup> XI with great aplomb. Right from the start of pre-season Tem quickly stood out with his 100% commitment to training, his willingness to take on advice to improve his all-round game and how enthusiastic he was in the field whatever the game situation. On a number of occasions, in the first XI he made crucial runs against high quality opposition especially when our top order had struggled to assert themselves on the game. Both on and off the field Tem is an extremely positive and encouraging person to have around. He is a great positive role model for both senior and junior players in the way he plays the game and carries himself. Always willing to help out before and after the game Tem is a great addition to the list of JoC winners. Congratulations Tem!

### The JOHN T. RACKSTRAW MEDAL

### <u>Voted by the Players for the Players</u> <u>Vincent Bush – 300 votes</u>

The top three in the Club Champion award also filled the top three in the Rackstraw medal. The just turned 16-year-old Vincent Bush added to his Club Champion award by going back to back in the John T. Rackstraw Medal as the Club's most valuable Senior Men's player as voted by his teammates! He polled votes in 20 of the 25 games he played during the voting period, receiving votes in the 1<sup>st</sup>, 3<sup>rd</sup> and 4<sup>th</sup> X1's. C Sunday captain Farhan Ulhaq finished second 49 points adrift of Vince, whilst Alex Avraam had an incredibly consistent season, playing exclusively in the first X1, to finish in third a further 5 points back polling in 14 of the 16 games he played.



Congratulations Vince on your second Rackstraw Medal.

### The TOP 40 in the JOHN T. RACKSTRAW MEDAL

	\". (B.)	000	- 4	0.1. 5."	445
1	Vincent Bush	300	21	Salman Butt	115
2	Farhan Ul Haq	251	22	John D'Alessandro	111
3	Alex Avraam	246	23	Troy West	108
4	Jack Giacomo	246	24	Derek Dewey	105
5	Xavier Murphy	230	25	Paul Le Sueur	103
6	Joseph White	229	26	Mohammad Ilyas Nadeem	102
7	Mark Ryan	229	27	Angus Ross	101
8	Andy Skate	228	28	Daniel Shepherd	101
9	Andrew Phillips	174	29	Siddhant Godbole	98
10	Muneeb Khan	164	30	Alexander Cooper	97
11	Jack Perkins	163	31	Jack Murphy	95
12	Archie Jones	148	32	Divyank Tiwari	94
13	Sanjeev Sinha	143	33	Medhansh Bhosle	94
14	Rod Aldridge	139	34	Oliver Fortescue	94
15	Arvind Bazaz	138	35	Tem Farrell	93
16	Tarun Talwar	138	36	Yash Balyan	92
17	John Pearce	136	37	Ashwin Kumar	88
18	Jude Parsons	131	38	Santosh Dommety	88
19	Rik Brown	131	39	Ben Aldridge	84
20	Daniel Jumpertz	122	40	Honey Raut	84

# The Lesley Rhodes MEDAL Voted by the Players for the Players GEORGINA CONNELLY – 126 votes

After missing out on a fourth consecutive Club Champion award by a just five vote, Georgina Connelly has won the Senior Female player of the year as voted by her teammates for the third time! Georgina polled in all ten games she played, with 414 runs at 82.80, the most runs in the WT20 teams, took three wickets and completed fielding dismissals. Georgina won by just 7 votes from this seasons Club Champion Maz Stonehouse, with last year's winner Twinkle Raut a further 11 votes back in third position.



Congratulations Georgina on yet another fantastic season that has been acknowledged by your peers yet again!

### The voting in the Lesley Rhodes MEDAL

1	Georgina Connelly	126	20	Hanneke Raaijmakers	35
2	Maz Štonehouse Î	119	21	Maria Barbetti	35
3	Twinkle Raut	108	22	Anne White	31
4	Ada Collins	97	23	Sarah Guiney	27
5	Louisa Read	84	24	Molly Tancred	24
6	Aphra Hughes-Fortescue	79	25	Mandy Coulson	23
7	Emma Kingdon	78	26	Caitlin Maher-Gale	14
8	Amelia Metherall	66	27	Cressida McDermott	12
9	Michele Lewis	63	28	Dayle Jones	10
10	Georgia Freer	62	29	Mrinal Asija	7
11	Sanjana SV	62	30	Chloe Paquient	7
12	Ciara Boyle	61	31	Eliza Caldecott	7
13	Zoe Sharman	46	32	Manisha Kumari	5
14	Rachel Grinham	45	33	Anna Tesch	3
15	Jess Boyd	44	34	Emma Fearn	3
16	Jo Guiney	41	35	Seema Bhosle	2
17	Nicole Porter	41	36	Rachel Grey	1
18	Alana Watson	38	37	Sophie Barnsley	1
19	Grayceson Bishop	35			

### SENIOR MEN'S CLUB CHAMPIONSHIP STANDINGS

				Last						Last
	Player	Games	<b>Points</b>	Season	_		Player	Games	<b>Points</b>	Season
1	Bush, Vincent	26	1019	3		69	Azam, Irfam	8	199	RE
2	Avraam, Alexander	16	814	6		70	Thakur, Ashish	7	199	105
3	Ulhaq, Farhan	19	732	35		71	Tak, Aneesh	14	188	56
4	Giacomo, Jack	17	677	80		72	Malik, Amit	10	185	
5	White, Joseph	21	661	62		73	Jumpertz, Mick	15	176	93
6	Murphy, Xavier	28	631	76		74	McLeod, Jack	8	164	67
7	Skate, Andrew	19	592	1		75	Tucker, Adam	14	162	81
8	Ryan, Mark	20	585	4		76	Murphy, Vince	13	157	14
9	Perkins, Jack	16	568	63		77	Hassan, Syed Sabah	12	150	
10	Phillips, Andrew	19	563	25		78	Fornito, David	6	149	27
11	Talwar, Tarun	24	528	28		79	Tyagi, Ayush	14	144	
12	Proud, Blake	17	517	5		80	Graham, Jonathan	4	137	
13	Pearce, John	16	510	24		81	Wandel, Ryan	12	136	18
14	Tiwari, Divyank	16	496	36		82	Pearce, Hamish	7	132	10
15		21	470	58		83	Valenti, Steve	5	131	10
16	Van Beek, Tony	28	469	56 52		84	•	8	130	
	Raza, Hasan			52 55		85	Sen, Armaan			G.F.
17	Murphy, Jack	18	468				Sharma, Anuj	10	129	65 445
18	Bazaz, Arvind	16	454	15		86	Ulhaq, Ammar	15	128	115
19	Dewey, Derek	14	445	43		87	Singh, Arshdeep	9	124	
20	Ross, Angus	14	440	19		88	Rizvi, Syed Shabber Abbas	5	124	
21	Butt, Salman	16	424	66		89	Campbell, Ewan	13	116	114
22	Aldridge, Rod	18	416	64		90	Bhosle, Shivraj	10	108	88
23	D Silva, Kavirathna	13	413	68		91	Wilson, Samuel	9	105	
24	Godbole, Siddhant	10	411	34		92	Khan, Irfan	3	103	
25	Demelis, Nick	13	405	7		93	Storrs, William	9	101	
26	Khan, Muneeb	12	403	RE		94	Warmington, Jarrod	5	98	31
27	Brown, Rik	14	392	60		95	Paevere, Jasper	6	87	54
28	Sivakumar, Mukund	12	386	11		96	Brennan, Michael	5	86	
29	Sinha, Sanjeev	21	385	13		97	Boyle, Fionnan	3	84	30
30	Eicher, Simon	18	382	53		98	Watson, Thomas	3	78	RE
31	Shepherd, Daniel	10	380	20		99	Haseeb Rahi, Abdul	11	76	
32	Le Sueur, Paul	16	377	23		100	D'Alessandro, Anthony	8	76	RE
33	Bhosle, Medhansh	18	374	89		101	Skate, Theodore	9	72	90
34	Parsons, Jude	13	374	98		102	Ansari, Muhammad Farzan	3	61	
35	Nadeem, Mohammad Ilyas	15	348			103	Almond, Hugh	3	58	110
36	Sinha, Harsh	25	346	50		104	Ahmer, Zeeshan	5	54	79
37	D'Alessandro, John	17	340	RE		105	Jhajj, Deep	11	50	RE
38	Gopalan, Ashwin Kumar	21	336	74		106	Muhammad, Arham	4	47	
39	Dommety, Santosh	15	336	73		107	Mullan, Bede	8	47	112
40	Farrell, Tem	15	335	38		108	Ryan, Jay	2	47	40
41	Bagi, Vinod	17	325	48		109	Chandelia, Ashish	2	46	-
42	Banova, Greg	11	324	87		110	Aslam, Fahad	6	42	
43	Hopcraft, Lachlan	18	304	46		111	Coulson Wiegard, Henry	4	38	91
44	West, Troy	14	301	45		112	Irfan, Huzaifah	5	35	٠.
45	Pearce, Archie	16	300	72		113	Thakkar, Kartik	2	34	
46	Arora, Gaurav	17	300	16		114	Allman, Liam	1	31	39
47	Balyan, Yash	13	297	10		115	Clark, Matt	i	28	00
48	Aldridge, William	14	290	83		116	Corrigan, John	11	24	104
49	Jones, Archie	12	285	00		117	Trinchi, Oscar	4	24	104
50	Tak, Asheet	13	282	26		118	Bhardwaj, Siddharth	1	23	
51	Raut, Honey	15	279	97		119	Anthony, Alex	1	21	
52	Stringer, Michael	14	272	29		120	Mathew, Stefann	6	21	
53	Jumpertz, Daniel	16	268	RE		121	Boyle, Daniel	3	20	101
54	Fortescue, Oliver	11	267	106		122	Goela, Ddhruv	2	20	101
55	Paevere, Ari	14	265	77		123		2	20	
56				12			Aga, Adil			02
57	Rout, Sibasish Medell, Ashley	10 9	264 263	57		124 125	Bestha, Ramesh Sinclair, Paul	6 1	18 14	92 41
										41
58	Betts, Adrian	15	259	33		126	West, Tristan	2	11	DE
59	Blackmore, Nicholas	13 15	256	94 50		127	Mott, Daniel	1	10	RE
60	Aldridge, Joshua	15 12	250	59		128	Thakkar, Tanush	2	9	DE
61	Newing, Henry	12	247	61 425		129	Shepherd, Darcy	1	7	RE
62	Aldridge, Ben	14	246	125		130	Price, Jackson	1	7	
63	Kabier, Tabark	13	242	RE		131	Hirst, Daniel	1	7	
64 65	Jones, Rufus	8	234	21		132	Goss, Dylan	1	7	00
65	Cooper, Alexander	12	229	116		133	Singh, Ankit	1	6	96
66	Perkins, Matthew	6	218	107		134	Pfeffer, Jordan	1	5	47
67	Pizzey, Eamon	17	215	51		135	Wahab, Abdul	3	3	78
68	Reddy, Mahendra	12	203	44		136	Pemmaraju, Piyush	1	2	17

### SENIOR WOMEN'S CLUB CHAMPIONSHIP STANDINGS

				Last
	Player	Games	<b>Points</b>	Season
1	Stonehouse, Marion	12	468	2
2	Connelly, Georgina	11	463	1
3	Raut, Twinkle	17	374	6
4	Freer, Georgia	12	254	3
5	Kingdon, Emma	9	240	
6	Collins, Ada	11	213	
7	Sharman, Zoe	12	205	4
8	Read, Louisa	8	197	5
9	Boyle, Ciara	13	195	8
10	Hughes-Fortescue, Aphra	11	187	14
11	Grinham, Rachel	13	182	7
12	Watson, Alana	13	181	10
13	Guiney, Johanna	14	171	13
14	Lewis, Michele	12	161	
15	Coulson, Mandy	15	147	16
16	Raaijmakers, Hanneke	14	144	
17	SV, Sanjana	10	140	9
18	Boyd, Jessica	8	136	19
19	Barbetti, Maria	16	123	18
20	Metherall, Amelia	9	122	
21	Porter, Nicole	5	115	

				Last
	Player	Games	Points	Season
22	Bishop, Grayceson	11	112	15
23	Tancred, Molly	9	82	11
24	Guiney, Sarah	5	78	RE
25	White, Anne	9	68	17
26	Jones, Dayle	5	59	RE
27	Caldecott, Eliza	6	45	12
28	Maher-Gale, Caitlin	2	40	
29	McDermott, Cressida	10	35	
30	Asija, Mrinal	7	21	
31	Kumari, Manisha	6	17	
32	Hopcraft, Erika	2	16	
33	Gray, Rachel	1	12	
34	Tancred, Jade	1	12	
35	Srinivasan, Poongothai	1	11	23
36	Paquient, Chloe	2	10	
37	Tesch, Anna	3	9	
38	Barnsley, Sophie	1	7	
39	Bhosle, Seema Shivraj	2	5	21
40	Al-Mashari, Shadha	1	5	
41	Fearn, Emma	1	4	

### Senior Men's Coaches Award - Simon Eicher

With an infectious enthusiasm for the game, his 100% involvement in the club both on and off the field, faultless training attendance and the extra time taken to work with other players to develop their game as well as his own enabled this player to just shade a Melbourne Cup field to win my coaches award this year and it is Simon Eicher.

A very consistent wicket taker over the last few seasons he continued to take crucial wickets each week, and through hard work in the nets and many hours of throw downs, went from a 3 balls wicket early into the season to all- rounder classification averaging 22 by the end of the season. Simon played a number of crucial innings – vs Parkville Districts to tie before Xmas, and a tense ninth wicket partnership with Blake



Proud to get us over the line in the semi-final vs Willy Colts on the last ball being two innings that highlighted how much his batting had improved as a direct result of all his hard work in the nets.

A top quality club person I look forward to working with Simon again next season.

### Senior Women's Coaches Award – Johanna Guiney

Jo Guinney really stepped up this year, amidst our introduction of a third team. She led a group of new, young, and inexperienced players so well! She also would always let the coaches know whether she could get to training or not, was always open to feedback and wanted to improve, and was constantly giving her teammates encouragement and positive reinforcement Finally, she never failed to put a smile on my face with her sense of humour and her kindness.

Congratulations Jo on winning the Coaches award for the 2023-24 season. Well deserved.



### CRITERIA USED FOR THE SENIOR CLUB CHAMPIONS

It's based on a points system as follows:-

- 1. One point for each run scored.
- 2. Fourteen points for an unassisted wicket, eg. Bowled, LBW, Caught and Bowled, Hit wicket.
- 3. Seven points for an assisted wicket, eg. Caught, Stumped, Run Out. In the case of an assisted wicket, seven points each goes to both the bowler and the fielder involved.
- 4. Fourteen points for a direct hit for a run out which is essentially an unassisted wicket.

The Club Champion and Best Player voting does not include the finals but only up until the end of the home and away games. If all eight men's teams or both women's teams make the finals, then these would be included in the Club Champion award up to the point where all teams were no longer involved.

### CLUB RYDER AND RANSFORD AWARDS

#### FOR BEST PLAYER IN EACH OF THE SENIOR TEAMS

All players give votes (3, 2 and 1) at the completion of each game (can't vote for themselves). Votes obtained in the finals do not count towards the Rackstraw or Lesley Rhodes medal unless all teams participate in finals on that weekend.

WT20(1) Ransford Votes



WT20(2) Ransford Votes



WT20(3) Ransford Votes



Sophie Barnsley

1

Maz Stonehouse	130	Georgina Connelly	125	Emma Kingdon	72
Louisa Read	97	Ada Collins	60	Michele Lewis	52
Twinkle Raut	92	Amelia Metherall	50	Ada Collins	37
Georgia Freer	62	Zoe Sharman	37	Nicole Porter	37
Aphra Hughes-Fortescue	61	Alana Watson	32	Hanneke Raaijmakers	28
Rachel Grinham	48	Jo Guiney	29	Sarah Guiney	26
Ciara Boyle	37	Sanjana SV	28	Sanjana SV	24
Caitlin Maher-Gale	14	Anne White	25	Maria Barbetti	23
Zoe Sharman	13	Jess Boyd	22	Jess Boyd	21
Sanjana SV	13	Grayceson Bishop	22	Amelia Metherall	16
Molly Tancred	12	Twinkle Raut	21	Ciara Boyle	16
Alana Watson	6	Aphra Hughes-Fortescue	18	Mandy Coulson	16
Nicole Porter	4	Molly Tancred	12	Grayceson Bishop	13
Michele Lewis	2	Ciara Boyle	11	Jo Guiney	12
Georgina Connelly	1	Maria Barbetti	11	Dayle Jones	10
Jess Boyd	1	Michele Lewis	9	Cressida McDermott	8
Maria Barbetti	1	Hanneke Raaijmakers	7	Mrinal Asija	7
		Mandy Coulson	7	Chloe Paquient	7
		Rachel Grinham	6	Anne White	6
		Emma Kingdon	6	Eliza Caldecott	5
		Cressida McDermott	4	Manisha Kumari	5
		Eliza Caldecott	2	Anna Tesch	3
		Sarah Guiney	1	Emma Fearn	3
		Rachel Grey	1	Seema Bhosle	2
				0 11 5 1	

#### 1st X1 Ryder Votes



#### 2nd X1 Ryder Votes



#### 3rd X1 Ryder Votes



Hamish Pearce

Joshua Aldridge

Derek Dewey

Ddhruv Goela

Rod Aldridge

**Hugh Almond** 

13

12

10

9

9

7

48

33

29

28

26

23

Alex Avraam	248	Andrew Phillips	118	Muneeb Khan	137
Andy Skate	219	Angus Ross	100	John D'Alessandro	105
Siddhant Godbole	131	Santosh Dommety	88	Medhansh Bhosle	94
Vincent Bush	101	Arvind Bazaz	86	Sanjeev Sinha	90
Ari Paevere	80	Michael Stringer	77	Eamon Pizzey	76
Jack Perkins	79	Jack Giacomo	74	Adrian Betts	69
Mukund Sivakumar	73	Tem Farrell	62	Daniel Shepherd	55
Simon Eicher	71	Asheet Tak	61	Derek Dewey	48
Nick Demelis	55	Irfan Azam	49	Xavier Murphy	44
Blake Proud	40	Sibasish Rout	49	Joseph White	43
Tabark Kabier	38	Daniel Shepherd	46	Ashwin Kumar	41
Tem Farrell	31	Joshua Aldridge	34	Joshua Aldridge	33
Jack Giacomo	13	Jack Perkins	27	Salman Butt	33
Arvind Bazaz	4	Ashley Medell	27	Andrew Phillips	32
Hamish Pearce	3	Jasper Paevere	26	Adam Tucker	32
Angus Ross	1	Siddhant Godbole	25	Divyank Tiwari	29
Syed Raza	1	Ashwin Kumar	21	Honey Raut	24
		Finn Boyle	20	Nick Madden	24
		Jarrod Warmington	19	Tarun Talwar	23
		Aneesh Tak	16	Syed Sabah Hassan	21
		Muneeb Khan	10	Vinod Bagi	20
		Harsh Sinha	9	Vincent Bush	18
		John D'Alessandro	6	Ashley Medell	16
		Xavier Murphy	4	Harsh Sinha	16
		Adrian Betts	2	Ryan Wandel	12
				Syed Raza	8
				Hugh Almond	4
				Darcy Shepherd	3
				Michael Stringer	1
				Theo Skate	1

#### 4th X1 Ryder Votes



		David Fornito	21	Michael Stringer	6
		Syed Sabah Hassan	20	Finn Boyle	5
Vincent Bush	181	Harsh Sinha	19	Andrew Phillips	3
Jack Giacomo	154	Ashley Medell	17	Simon Eicher	3
Xavier Murphy	121	Muneeb Khan	17	Adrian Betts	2
Tarun Talwar	86	Sanjeev Sinha	17	Divyank Tiwari	2
Salman Butt	82	Farhan UI Haq	16	Steve Valenti	2
Jack Perkins	65	Vinod Bagi	15	Aneesh Tak	1
Syed Raza	60	Alex Anthony	13	Deep Jhaajj	1

Arvind Bazaz

Blake Proud

Andy Skate

Ashwin Kumar

Arshdeep Singh

William Aldridge

#### 5th X1 Ryder Votes



#### 7th X1 Ryder Votes



#### 8th X1 Ryder Votes



Syed Shabber Abbas Risvi

Ashsish Chandelia

Mahendra Reddy

Zeeshan Ahmer

William Storrs

Ben Aldridge

10

8

7

6

6

6

John Pearce	136	Rik Brown	117	Mark Ryan	203
Joseph White	106	Troy West	108	Mohammad Ilyas Nadeem	102
Jack Murphy	94	Paul Le Sueur	103	Alexander Cooper	97
Archie Pearce	92	Daniel Jumpertz	100	Oliver Fortescue	94
Archie Jones	82	Nicholas Blackmore	82	Jude Parsons	60
Sanjeev Sinha	55	Amit Malik	64	Armaan Sen	58
Rod Aldridge	50	Lachlan Hopcraft	61	Ashish Thakur	54
Farhan Ul Haq	46	Tony Van Beek	58	Syed Shabber Abbas Risvi	50
Vince Murphy	45	Greg Banova	57	Anuj Sharma	36
Derek Dewey	44	Ewan Campbell	35	Mahendra Reddy	33
Xavier Murphy	40	Jude Parsons	33	Samuel Wilson	33
Gus Newing	33	Honey Raut	33	Steve Valenti	30
Matthew Perkins	29	Jon Graham	31	Oscar Trinchi	30
Honey Raut	27	Matthew Perkins	30	Jon Graham	29
Rufus Jones	27	Ben Aldridge	26	Michael Brennan	29
Jack Giacomo	24	Mark Ryan	25	Ben Aldridge	28
Syed Sabah Hassan	24	Denith Silva	24	Liam Allman	24
Ben Aldridge	24	Michael Jumpertz	24	Gaurav Arora	19
Daniel Jumpertz	22	Christopher Chapman	23	Lachlan Hopcraft	18
Divyank Tiwari	21	Vince Murphy	19	Archie Jones	15
Mahendra Reddy	20	Shivraj Bhosle	10	Ewan Campbell	15
Matt Clark	20	Ayush Tyagi	6	Ayush Tyagi	13
Denith Silva	15	William Storrs	5	Jack McLeod	10
Tony Van Beek	15	John Corrigan	5	Rik Brown	9
Hamish Pearce	12	Theo Skate	2	Henry Coulson Wiegard	9
Vinod Bagi	9	Bede Mullan	2	Anthony D'Alessandro	5
Tom Watson	8	Gaurav Arora	1	Jay Ryan	4
Adam Tucker	7	Kartik Thakkar	1	Ramesh Bestha	4
Rik Brown	4	Tanush Thakkar	1	William Storrs	3
Theo Skate	2			Kartik Thakkar	3
Mark Ryan	1			Nicholas Blackmore	2
				Shivraj Bhosle	2
				Theo Skate	1

#### 6th X1 Ryder Votes



		Rufus Jones	23	Ashish Thakur	5
		Andrew Phillips	21	Tony Van Beek	3
Farhan Ul Haq	207	Gus Newing	20	Derek Dewey	3
Joseph White	105	Doug Skate	18	Sanjeev Sinha	2
Yash Balyan	92	Abdul Haseeb Rahi	16	Jack Murphy	2
Rod Aldridge	80	Arham Muhammad	15	Rik Brown	1
Archie Jones	51	Jack McLeod	14	Joshua Aldridge	1
Gaurav Arora	49	Huzaifah Irfan	14	Adam Tucker	1
Divyank Tiwari	44	Irfan Khan	11	Stefann Mathew	1
Ammar UI Haq	40	Muhammad Farzan Ansari	11		

38

36

34

31

30

24

Jude Parsons

Xavier Murphy

Tarun Talwar

Denith Silva

Vinod Bagi

Theo Skate

## 1st XI BATTING PERFORMANCES

<u>1</u>	Player <u>Avraam, Alexander</u>	MAT <u>18</u>	INN <u>18</u>	NO <u>6</u>	100s <u>0</u>	50s <u>5</u>	0s <u>0</u>	4s <u>55</u>	6s <u>2</u>	HS <u>67</u>	RUNS <u>541</u>	AVE <u>45.08</u>
2	Sivakumar, Mukund	14	14	0	1	1	2	43	3	105	347	24.79
3	Godbole, Siddhant	11	11	1	1	1	1	31	3	105*	342	34.20
4	Bush, Vincent	18	15	3	0	1	0	24	4	61	311	25.92
5	Demelis, Nick	15	13	2	0	2	2	31	8	59	284	25.82
6	Skate, Andrew	18	13	3	0	0	0	25	6	49	277	27.70
7	Proud, Blake	15	14	2	0	0	1	34	9	40	277	23.08
8	Perkins, Jack	13	10	0	0	1	1	20	12	59	241	24.10
9	Kabier, Tabark	15	13	1	0	0	4	26	11	38	223	18.58
10	Farrell, Tem	8	5	1	0	0	1	11	1	33	94	23.50
11	Eicher, Simon	18	10	6	0	0	1	3	0	16*	69	17.25
12	Paevere, Ari	16	8	2	0	0	3	6	2	31	55	9.17
13	Ross, Angus	3	3	0	0	0	0	3	0	21	40	13.33
14	Giacomo, Jack	2	1	0	0	0	0	3	2	31	31	31.00
15	Pearce, Hamish	3	1	0	0	0	0	1	2	28	28	28.00
16	Bazaz, Arvind	3	2	0	0	0	0	2	1	19	23	11.50
17	Raza, Hasan	7	3	2	0	0	0	0	1	10*	17	17.00
18	Azam, Irfam	1	0	0	0	0	0	0	0	0	0	NA

## 1st XI BOWLING PERFORMANCES

	Player	MAT	0	M	R	W	5Wi	BBI	AVE.	STR.	ECN.
<u>1</u>	Skate, Andrew	<u>18</u>	<u>125.3</u>	<u>15</u>	<u>491</u>	<u>31</u>	<u>o</u>	<u>3\9</u>	<u>15.84</u>	<u>24.29</u>	<u>3.91</u>
2	Eicher, Simon	18	106	16	455	26	0	3\16	17.50	24.46	4.29
3	Avraam, Alexander	18	118.1	18	466	26	0	4\35	17.92	27.27	3.94
4	Bush, Vincent	18	90.2	6	458	17	0	2\15	26.94	31.88	5.07
5	Paevere, Ari	16	103.4	8	486	17	0	4\37	28.59	36.59	4.69
6	Godbole, Siddhant	11	73.4	5	331	14	0	3\31	23.64	31.57	4.49
7	Demelis, Nick	15	49.3	5	239	8	0	2\13	29.88	37.12	4.83
8	Bazaz, Arvind	3	14.3	1	73	5	0	3\29	14.60	17.40	5.03
9	Giacomo, Jack	2	6	1	10	2	0	2\10	5.00	18.00	1.67
10	Farrell, Tem	8	7	0	49	2	0	2\32	24.50	21.00	7.00
11	Raza, Hasan	7	37.2	3	176	2	0	1\22	88.00	112.00	4.71
12	Perkins, Jack	13	4	0	25	1	0	1\21	25.00	24.00	6.25
13	Azam, Irfam	1	5	1	18	0	0	0\18	NA	NA	3.60





## **2nd XI BATTING PERFORMANCES**

	Player	MAT	INN	NO	100s	50s	0s	4s	6s	HS	RUNS	AVE
<u>1</u>	Ross, Angus	<u>9</u>	<u>9</u>	<u>2</u>	<u>1</u>	<u>2</u>	<u>1</u>	<u>36</u>	<u>2</u>	<u>100*</u>	<u>372</u>	<u>53.14</u>
2	Dommety, Santosh Kumar	14	12	0	0	<b>2</b> 2	1	22	11	99	280	23.33
3	Tak, Asheet	11	10	0	0	2	0	28	0	83	243	24.30
4	Rout, Sibasish	10	10	0	0	2	0	25	0	71	236	23.60
5	Shepherd, Daniel	8	8	1	0	1	2	20	2	54	142	20.29
6	Farrell, Tem	6	6	0	0	0	1	12	1	45	122	20.33
7	Tak, Aneesh	11	10	0	0	0	0	12	0	26	117	11.70
8	Azam, Irfam	6	5	2	0	0	2	4	2	49*	80	26.67
9	Perkins, Jack	1	1	1	0	1	0	2	9	76*	76	NA
10	Giacomo, Jack	6	5	0	0	0	0	3	3	30	58	11.60
11	Phillips, Andrew	16	12	5	0	0	1	5	0	15*	55	7.86
12	Stringer, Michael	10	8	1	0	0	3	7	2	20*	55	7.86
13	Warmington, Jarrod	5	5	4	0	0	1	1	0	20*	49	49.00
14	Medell, Ashley	4	4	0	0	0	0	5	0	34	47	11.75
15	Bazaz, Arvind	10	8	0	0	0	2	5	0	18	44	5.50
16	Boyle, Fionnan	2	2	0	0	0	0	4	0	26	41	20.50
17	Betts, Adrian	4	4	0	0	0	0	1	0	21	31	7.75
18	Butt, Salman	3	3	0	0	0	1	2	2	21	29	9.67
19	Khan, Muneeb	1	1	0	0	0	0	1	1	24	24	24.00
20	Aldridge, Joshua	10	7	2	0	0	0	0	0	8	23	4.60
21	D'Alessandro, John	3	3	0	0	0	0	2	1	13	23	7.67
22	Bhosle, Medhansh	3	3	0	0	0	1	1	0	15	16	5.33
23	Murphy, Xavier	1	1	0	0	0	0	0	2	15	15	15.00
24	Paevere, Jasper	5	3	1	0	0	0	0	0	6	9	4.50
25	Sinha, Harsh	3	3	0	0	0	1	0	0	7	9	3.00
26	Aldridge, William	2	2	0	0	0	0	1	0	4	7	3.50
27	Gopalan, Ashwin Kumar	5	5	4	0	0	0	0	0	2*	5	5.00
28	Eicher, Simon	1	1	0	0	0	0	1	0	4	4	4.00
29	Talwar, Tarun	2	2	1	0	0	0	0	0	3*	4	4.00
30	Pemmaraju, Piyush	1	1	0	0	0	0	0	0	2	2	2.00
31	Godbole, Siddhant	1	1	0	0	0	1	0	0	0	0	0.00
32	Raza, Hasan	2	1	0	0	0	1	0	0	0	0	0.00



## **2nd XI BOWLING PERFORMANCES**

	Player	MAT	0	M	R	W	5Wi	BBI	AVE.	STR.	ECN.
1	Phillips, Andrew	16	126	17	436	29	0	4\27	15.03	26.07	3.46
<u>2</u>	Bazaz, Arvind	<u>10</u>	<u>66.5</u>	<u>9</u>	<u> 258</u>	<u>18</u>	<u>1</u>	<u>5\26</u>	<u>14.33</u>	<u>22.28</u>	<u>3.86</u>
3	Giacomo, Jack	6	49	4	187	14	1	5\35	13.36	21.00	3.82
4	Stringer, Michael	10	79	8	334	12	1	5\43	27.83	39.50	4.23
5	Azam, Irfam	6	37	4	253	11	1	5\18	23.00	20.18	6.84
6	Aldridge, Joshua	10	76.4	5	406	9	0	3\26	45.11	51.11	5.30
7	Paevere, Jasper	5	44	4	167	5	0	3\29	33.40	52.80	3.80
8	Godbole, Siddhant	1	6.1	1	19	4	0	4\19	4.75	9.25	3.08
9	Gopalan, Ashwin Kumar	5	32.1	4	153	4	0	2\21	38.25	48.25	4.76
10	Warmington, Jarrod	5	31	2	196	4	0	2\24	49.00	46.50	6.32
11	Raza, Hasan	2	13	0	94	3	0	2\44	31.33	26.00	7.23
12	Boyle, Fionnan	2	12	2	46	2	0	2\25	23.00	36.00	3.83
13	D'Alessandro, John	3	8	0	62	2	0	1\30	31.00	24.00	7.75
14	Farrell, Tem	6	16	1	107	2	0	1\18	53.50	48.00	6.69
15	Eicher, Simon	1	2.4	1	7	1	0	1\7	7.00	16.00	2.62
16	Murphy, Xavier	1	5	0	14	1	0	1\14	14.00	30.00	2.80
17	Rout, Sibasish	10	4	0	17	1	0	1\17	17.00	24.00	4.25
18	Khan, Muneeb	1	6	1	18	1	0	1\18	18.00	36.00	3.00
19	Talwar, Tarun	2	3	0	22	0	0	0\22	NA	NA	7.33
20	Dommety, santosh kumar	14	11.1	0	51	0	0	0/0	NA	NA	4.57



## **3rd XI BATTING PERFORMANCES**

	Player	MAT	INN	NO	100s	50s	0s	4s	6s	HS	RUNS	AVE
<u>1</u> 2	Bhosle, Medhansh	<u>11</u>	<u>11</u>	1	<u>1</u> 0	<u>1</u> 2	<u>0</u>	<u>36</u>	<u>3</u>	<u>100</u>	<u>291</u>	<u>29.10</u>
	Khan, Muneeb	9	9	0			1	28	6	66	238	26.44
3	Shepherd, Daniel	2	2	0	1	1	0	27	5	127	182	91.00
4	Betts, Adrian	9	9	2	0	1	1	16	2	52*	180	25.71
5	D'Alessandro, John	10	10	3	0	0	0	14	6	33	165	23.57
6	Sinha, Harsh	13	13	1	0	0	0	9	0	30	155	12.92
7	Murphy, Xavier	11	9	2	0	0	1	11	2	26*	137	19.57
8	Dewey, Derek	4	4	0	0	1	0	13	0	51	115	28.75
9	Butt, Salman	6	6	0	0	0	1	9	0	42	91	15.17
10	Raut, Honey	9	9	0	0	0	1	8	0	23	88	9.78
11	Wandel, Ryan	12	12	0	0	0	1	8	0	18	87	7.25
12	Tiwari, Divyank	8	8	1	0	0	0	7	2	27*	84	12.00
13	Talwar, Tarun	6	6	1	0	0	1	11	2	45	84	16.80
14	Tucker, Adam	12	11	0	0	0	3	7	0	27	73	6.64
15	Medell, Ashley	3	3	0	0	0	0	5	1	34	55	18.33
16	Gopalan, Ashwin Kumar	10	5	3	0	0	0	3	0	17	42	21.00
17	Hassan, Syed Sabah	6	4	1	0	0	1	1	0	26*	36	12.00
18	Pizzey, Eamon	16	11	6	0	0	3	2	0	9*	26	5.20
19	Sinha, Sanjeev	8	5	1	0	0	1	2	0	8	19	4.75
20	Madden, Nicholas	1	1	0	0	0	0	1	0	17	17	17.00
21	White, Joseph	7	6	3	0	0	0	2	0	4*	14	4.67
22	Aldridge, Joshua	2	2	1	0	0	0	1	0	9*	13	13.00
23	Raza, Hasan	2	1	0	0	0	0	1	1	10	10	10.00
24	Bush, Vincent	1	1	1	0	0	0	0	0	2*	2	NA
25	D SILVA, KAVIRATHNA	1	1	0	0	0	0	0	0	2	2	2.00
26	Boyle, Daniel	1	1	0	0	0	0	0	0	1	1	1.00
27	Aldridge, Rod	2	2	0	0	0	1	0	0	1	1	0.50
28	Phillips, Andrew	1	0	0	0	0	0	0	0	0	0	NA
29	Bagi, Vinod	1	0	0	0	0	0	0	0	0	0	NA
30	Shepherd, Darcy	1	0	0	0	0	0	0	0	0	0	NA
31	Tak, Asheet	1	1	0	0	0	1	0	0	0	0	0.00
32	Stringer, Michael	1	0	0	0	0	0	0	0	0	0	NA
33	Skate, Theodore	1	1	0	0	0	1	0	0	0	0	0.00
34	Ross, Angus	1	1	0	0	0	1	0	0	0	0	0.00
35	Aldridge, William	1	1	0	0	0	1	0	0	0	0	0.00
36	Almond, Hugh	1	0	0	0	0	0	0	0	0	0	NA
37	Tak, Aneesh	1	1	0	0	0	1	0	0	0	0	0.00



## **3rd XI BOWLING PERFORMANCES**

	Player	MAT	0	М	R	W	5Wi	BBI	AVE.	STR.	ECN.
<u>1</u>	Pizzey, Eamon	<u>16</u>	<u>82.3</u>	<u>8</u>	<u> 389</u>	<u>16</u>	<u>1</u>	<u>5\48</u>	<u>24.31</u>	<u>30.94</u>	<u>4.72</u>
2	Sinha, Sanjeev	8	54	10	173	14	0	3\13	12.36	23.14	3.20
3	White, Joseph	7	48	8	212	11	0	4\19	19.27	26.18	4.42
4	Khan, Muneeb	9	44	7	198	10	0	4\34	19.80	26.40	4.50
5	Gopalan, Ashwin Kumar	10	65	7	316	10	0	3\37	31.60	39.00	4.86
6	D'Alessandro, John	10	49.2	5	255	9	0	3\25	28.33	32.89	5.17
7	Tiwari, Divyank	8	36.1	2	188	7	0	3\43	26.86	31.00	5.20
8	Aldridge, Joshua	2	16	1	53	6	0	4\10	8.83	16.00	3.31
9	Murphy, Xavier	11	45.5	5	229	6	0	2\15	38.17	45.83	5.00
10	Phillips, Andrew	1	3.2	0	13	4	0	4\13	3.25	5.00	3.90
11	Bagi, Vinod	1	7.2	1	23	4	0	4\23	5.75	11.00	3.14
12	Tucker, Adam	12	22	0	174	4	0	2\24	43.50	33.00	7.91
13	Butt, Salman	6	19	2	104	3	0	1\31	34.67	38.00	5.47
14	Raut, Honey	9	26	0	145	3	0	1\13	48.33	52.00	5.58
15	Hassan, Syed Sabah	6	30.5	1	158	3	0	1\23	52.67	61.67	5.12
16	Bush, Vincent	1	2	0	11	2	0	2\11	5.50	6.00	5.50
17	Talwar, Tarun	6	10	1	55	2	0	1\9	27.50	30.00	5.50
18	D SILVA, KAVIRATHNA	1	4	1	20	1	0	1\20	20.00	24.00	5.00
19	Wandel, Ryan	12	9	3	30	1	0	1\8	30.00	54.00	3.33
20	Bhosle, Medhansh	11	2	0	34	1	0	1\34	34.00	12.00	17.00
21	Shepherd, Darcy	1	8	0	38	1	0	1\38	38.00	48.00	4.75
22	Raza, Hasan	2	5	0	49	1	0	1\36	49.00	30.00	9.80
23	Betts, Adrian	9	2	1	7	0	0	0\0	NA	NA	3.50
24	Sinha, Harsh	13	2	0	8	0	0	0\0	NA	NA	4.00
25	Stringer, Michael	1	3	0	13	0	0	0\13	NA	NA	4.33
26	Skate, Theodore	1	3	0	21	0	0	0\21	NA	NA	7.00
27	Almond, Hugh	1	3	0	23	0	0	0\23	NA	NA	7.67



## 4th XI BATTING PERFORMANCES

2       Aldridge, William       12       12       1       0       0       0       33       3       47       257       23.23       23.66         4       Perkins, Jack       4       4       0       0       2       0       16       16       88       216       54.00         5       Talwar, Tarun       16       12       1       0       1       1       26       0       53       176       16.00         6       Butt, Salman       18       13       3       0       0       2       13       4       30       133       13.30         9       Proud, Blake       4       4       4       4       4       4       36       36       99       9.00         10       Murphy, Xavier       13       13       2       0       0       0       12       2       28*       109       NA         11       Bazaz, Arvind       3       2       0       0       0       1       6       4       36*       99       9.00         12       Sinha, Harsh       8       6       2       0       0       0       3       2       2		Player	MAT	INN	NO	100s	50s	0s	4s	6s	HS	RUNS	AVE
3   Giacomo, Jack   9   7   1   1   1   1   23   10   108   232   38.67     4   Perkins, Jack   4   4   0   0   2   0   16   16   88   216   54.00     5   Talwar, Tarun   16   12   1   0   1   1   26   0   53   176   16.00     6   Butt, Salman   7   6   0   0   2   0   14   1   51   150   25.00     7   Raza, Hasan   18   13   3   0   0   0   2   19   0   40   123   12.30     8   Singh, Arshdeep   10   10   0   0   0   0   2   19   0   40   123   12.30     9   Proud, Blake   4   4   4   0   0   0   0   12   2   28°   109   NA     10   Murphy, Xavier   13   13   2   0   0   0   0   13   0   40   72   36.00     11   Bazaz, Arvind   3   2   0   0   0   0   13   0   40   72   36.00     12   Sinha, Harsh   8   6   2   0   0   0   0   13   0   40   72   36.00     13   Medell, Ashley   2   2   2   0   0   0   0   1   6   1   40°   61   31.50     14   Dewey, Derek   4   4   1   0   0   0   1   6   1   40°   61   31.50     15   Fornito, David   7   7   7   0   0   0   4   7   2   33   58   8.29     16   Tak, Aneesh   2   2   0   0   0   0   0   5   0   34   43   21.50     18   Aslam, Fahad   6   4   0   0   0   0   0   0   3   0   34   43   21.50     19   Skate, Andrew   2   1   0   0   0   0   0   0   1   3   1   35   8.75     20   Bhosle, Medhansh   4   3   0   0   0   0   0   0   1   0   19   20   10.00     21   Bagi, Vinod   8   4   1   0   0   0   0   0   0   1   0   1   1		Bush, Vincent	<u>9</u>	<u>9</u>	<u>3</u>		<u>2</u>	<u>0</u>	<u>44</u>	<u>9</u>	<u>124*</u>	<u>474</u>	<u>79.00</u>
Perkins, Jack		_											
5         Talwar, Tarun         16         12         1         0         1         1         26         0         53         176         16.00           6         Butt, Salman         7         6         0         0         2         0         14         1         51         150         25.00           7         Raza, Hasan         18         13         3         0         0         2         13         4         30         133         13.30           8         Singh, Arshdeep         10         10         0         0         0         2         19         0         40         123         12.30           9         Proud, Blake         4         4         4         0         0         0         13         0         40         72         36.00           11         Bazaz, Arvind         3         2         0         0         0         13         0         40         72         36.00         15         36.00         17.50         36.00         17.50         36.00         17.50         36.00         17.50         36.00         17.50         36.00         30         31.50         40         40 <td></td> <td></td> <td></td> <td></td> <td></td> <td>1</td> <td></td> <td>=</td> <td></td> <td></td> <td></td> <td></td> <td></td>						1		=					
6         Butt, Salman         7         6         0         0         2         0         14         1         51         150         25.00           7         Raza, Hasan         18         13         3         0         0         2         19         0         40         123         13.3         13.3         13.3         13.3         13.3         13.3         13.3         13.3         13.3         13.3         13.0         0         0         0         12         2         28°         109         NA           10         Mudply, Xavier         13         13         2         0         0         0         0         13         0         40         72         36.00           11         Bazz, Arvind         3         2         0         0         0         15         5         5         70         17.50         15         15         15         15         15         15         15         15         15         12         13         0         0         0         0         3         2         26         0         0         0         1         40°         1         20°         2         1						0							
7         Raza, Hasan         18         13         3         0         0         2         13         4         30         133         13.30           8         Singh, Arshdeep         10         10         0         0         0         12         2         28         109         NA           10         Murphy, Xavier         13         13         13         2         0         0         0         12         2         28         109         NA           11         Bazza, Arvind         3         2         0         0         0         13         0         40         72         36.00           12         Sinha, Harsh         8         6         2         0         0         1         0         5         1         54         63         31.50           13         Medell, Ashley         2         2         0         0         0         1         6         1         40'         61         20.33         58         8.29           16         Tak, Aneesh         2         2         0         0         0         0         3         0         14         35         8.75						0	1	1	26	0			
8 Singh, Arshdeep         10         10         0         0         0         2         19         0         40         123         12,30           19 Proud, Blake         4         4         4         0         0         0         12         2         28°         109         NA           10 Murphy, Xavier         13         13         2         0         0         0         13         36°         99         9.00           11 Bazaz, Arvind         3         2         0         0         0         0         13         0         40         72         36.00           12 Sinha, Harsh         8         6         2         0         0         1         0         4         <	6	•				0	2			1			
9 Proud, Blake	7	Raza, Hasan			3	0	0			4		133	
10 Murphy, Xavier 13 13 2 0 0 0 1 6 4 36* 99 9.00 11 Bazaz, Arvind 3 2 0 0 0 0 1 3 0 40 72 36.00 12 Sinha, Harsh 8 6 2 0 0 0 3 3 2 26 70 17.50 13 Medell, Ashley 2 2 2 0 0 0 1 0 5 1 54 63 31.50 14 Dewey, Derek 4 4 1 0 0 0 1 6 1 40* 61 20.33 15 Fornito, David 7 7 7 0 0 0 4 7 2 33 58 8.29 16 Tak, Aneesh 2 2 2 0 0 0 0 0 5 0 34 43 21.50 17 Aldridge, Rod 2 2 2 0 0 0 0 0 3 3 0 33 40 20.00 18 Aslam, Fahad 6 4 0 0 0 0 3 3 0 33 40 20.00 18 Aslam, Fahad 6 4 0 0 0 0 3 3 0 32 32 32 32.00 20 Bhosle, Medhansh 4 3 0 0 0 0 1 3 3 1 27 32 10.67 19 Skate, Andrew 2 1 1 0 0 0 0 0 6 0 32 32 32 32.00 20 Bhosle, Medhansh 4 3 0 0 0 0 1 3 3 1 27 32 10.67 21 Almond, Hugh 2 2 2 2 0 0 0 0 0 0 1 3 1 2 21 7.00 23 Anthony, Alex 1 1 0 0 0 0 0 0 1 0 12 21 7.00 24 Betts, Adrian 2 2 0 0 0 0 0 1 1 3 1 1 6 16 16.00 25 Goela, Ddhruv 2 2 2 0 0 0 0 1 1 1 1 16 16 16.00 26 Bhardwaj, Siddharth 1 1 0 0 0 0 0 1 1 1 1 16 16 16.00 27 Jhaji, Deep 11 5 2 0 0 0 1 1 1 0 0 9 15 5.00 28 Jones, Rufus 1 1 0 0 0 0 0 0 0 0 0 0 1 1 1 1 10.00 29 Tak, Asheet 1 1 0 0 0 0 0 0 0 0 0 0 0 1 1 1 1 10.00 31 Blardwaj, Siddharth 1 1 0 0 0 0 0 0 0 0 0 0 0 0 0 0 0 0 0		•			0	0	0	2		0			
11         Bazaz, Arvind         3         2         0         0         0         0         13         0         40         72         36.00           12         Sinha, Harsh         8         6         2         0         0         0         3         2         26         70         17.50           13         Medell, Ashley         2         2         0         0         1         0         5         1         54         63         31.50           14         Dewey, Derek         4         4         1         0         0         1         6         1         40°         61         20.33         58         8.29           16         Tak, Aneesh         2         2         0         0         0         3         0         34         43         21.50           17         Aldridge, Rod         2         2         0         0         0         3         0         33         40         20.00           18         Aste, Andrew         2         1         0         0         0         1         3         1         27         32         10.67           15         Skate,	9	Proud, Blake				0	0	0		2		109	
12 Sinha, Harsh	10	Murphy, Xavier				0	0	1					
13         Medell, Ashley         2         2         0         0         1         0         5         1         54         63         31.50           14         Dewey, Derek         4         4         1         0         0         1         6         1         40°         61         20.33           15         Fornito, David         7         7         0         0         0         4         7         2         33         58         8.29           16         Tak, Aneesh         2         2         0         0         0         0         3         0         33         40         20.00           17         Aldridge, Rod         2         2         0         0         0         0         3         0         14         35         8.75           19         Skate, Andrew         2         1         0         0         0         1         1         35         8.75         1         1.06         32         32         30.00         1         1         3         1         27         32         10.67           21         Almond, Hugh         2         2         2         0 <td>11</td> <td></td> <td>3</td> <td></td> <td></td> <td>0</td> <td>0</td> <td>0</td> <td></td> <td></td> <td>40</td> <td>72</td> <td></td>	11		3			0	0	0			40	72	
14         Dewey, Derek         4         4         1         0         0         1         6         1         40°         61         20.33           15         Fornito, David         7         7         0         0         0         4         7         2         33         58         8.29           16         Tak, Aneesh         2         2         0         0         0         5         0         34         32         2.00           17         Aldridge, Rod         2         2         0         0         0         0         3         0         34         43         2.00           18         Aslam, Fahad         6         4         0         0         0         6         32         32         32.00           20         Bhosle, Medhansh         4         3         0         0         0         1         3         1         27         32         31.067           21         Almond, Hugh         2         2         2         0         0         0         0         12         21         21.00           24         Bett, Arinon, Alex         1         1         0		Sinha, Harsh			2	0	0	0		2			
15         Fornito, David         7         7         0         0         0         4         7         2         33         58         8.29           16         Tak, Aneesh         2         2         0         0         0         5         0         34         43         21.50           17         Aldridge, Rod         2         2         0         0         0         0         3         0         34         42         20.00           18         Aslam, Fahad         6         4         0         0         0         0         6         0         32         32         32.00           19         Skate, Andrew         2         1         0         0         0         6         0         32         32         32.00         3         10.27         32         10.60           21         Almond, Hugh         2         2         2         0         0         0         0         12         21         7.00           23         Anthony, Alex         1         1         0         0         0         0         0         12         21         7.00           24         Betts	13		2		0	0	1	0	5	1		63	31.50
16         Tak, Aneesh         2         2         0         0         0         5         0         34         43         21.50           17         Aldridge, Rod         2         2         0         0         0         3         0         33         40         20.00           18         Aslam, Fahad         6         4         0         0         0         0         3         0         14         35         8.75           19         Skate, Andrew         2         1         0         0         0         0         6         0         32         32         32.00           20         Bhosle, Medhansh         4         3         0         0         0         1         3         1         27         32         10.67           21         Almond, Hugh         2         2         2         0         0         0         0         12         21         7.00           22         Bagi, Vinod         8         4         1         0         0         0         0         12         21         21         21.00           24         Betts, Adrian         2         2	14	Dewey, Derek	4	4	1	0	0	1	6	1	40*	61	20.33
17         Aldridge, Rod         2         2         0         0         0         0         3         0         33         40         20.00           18         Aslam, Fahad         6         4         0         0         0         0         3         0         14         35         8.75           19         Skate, Andrew         2         1         0         0         0         0         6         0         32         32         32.00           20         Bhosle, Medhansh         4         3         0         0         0         0         12         21         32         10.67           21         Almond, Hugh         2         2         2         0         0         0         0         12         21         7.00           23         Anthony, Alex         1         1         0         0         0         0         12         21         21         20.00           24         Betts, Adrian         2         2         0         0         0         1         0         19         20         10.00           25         Goela, Ddhruv         2         2         0	15	Fornito, David	7	7	0	0	0	4	7	2	33	58	8.29
18         Aslam, Fahad         6         4         0         0         0         0         14         35         8.75           19         Skate, Andrew         2         1         0         0         0         0         6         0         32         32         32.00           20         Bhosle, Medhansh         4         3         0         0         0         1         3         1         27         32         10.67           21         Almond, Hugh         2         2         2         0         0         0         0         12         21         7.00           23         Anthony, Alex         1         1         0         0         0         0         12         21         7.00           23         Anthony, Alex         1         1         0         0         0         0         12         21         7.00           24         Betts, Adrian         2         2         0         0         0         1         1         1         10.00           25         Goela, Ddhruv         2         2         0         0         0         1         1         16	16	Tak, Aneesh	2		0	0	0	0	5	0		43	21.50
19         Skate, Andrew         2         1         0         0         0         6         0         32         32         32.00           20         Bhosle, Medhansh         4         3         0         0         0         1         3         1         27         32         10.67           21         Almond, Hugh         2         2         2         0         0         0         2         0         18*         23         NA           22         Bagi, Vinod         8         4         1         0         0         0         0         0         12         21         7.00           23         Anthony, Alex         1         1         1         0         0         0         0         12         21         21         21.00           24         Betts, Adrian         2         2         0         0         0         1         19         20         10.00           25         Goela, Ddhruv         2         2         0         0         0         1         1         16         16.00           27         Jhaij, Deep         11         1         0         0	17		2	2	0	0	0	0	3	0	33	40	20.00
20         Bhosle, Medhansh         4         3         0         0         0         1         3         1         27         32         10.67           21         Almond, Hugh         2         2         2         0         0         0         0         18*         23         NA           22         Bagi, Vinod         8         4         1         0         0         0         0         0         12         21         7.00           23         Anthony, Alex         1         1         0         0         0         0         1         0         19         20         10.00           24         Betts, Adrian         2         2         0         0         0         1         1         20         20         10.00           25         Goela, Ddhruv         2         2         0         0         0         1         1         16         16.00           25         Goela, Ddhruv         2         2         0         0         0         1         1         11.00         0         0         0         1         1         1         10.00         0         0         1	18		6	4	0	0	0	0	3	0	14	35	8.75
21       Almond, Hugh       2       2       2       0       0       0       2       0       18*       23       NA         22       Bagi, Vinod       8       4       1       0       0       0       0       0       12       21       7.00         23       Anthony, Alex       1       1       0       0       0       0       0       12       21       21.00         24       Betts, Adrian       2       2       0       0       0       1       0       19       20       10.00         25       Goela, Ddhruv       2       2       0       0       0       1       1       16       16.00         27       Jhaij, Deep       11       5       2       0       0       1       1       16       16.00         27       Jhaij, Deep       11       5       2       0       0       1       1       16       16.00         27       Jhaij, Deep       11       1       0       0       0       0       0       14       14       14.00         29       Tak, Asheet       1       1       0       0	19	Skate, Andrew	2	1	0	0	0	0	6	0	32	32	32.00
22         Bagi, Vinod         8         4         1         0         0         0         0         12         21         7.00           23         Anthony, Alex         1         1         0         0         0         0         4         0         21         21         21.00           24         Betts, Adrian         2         2         0         0         0         1         0         19         20         10.00           25         Goela, Ddhruv         2         2         0         0         0         1         1         0         20         20         10.00           26         Bhardwaj, Siddharth         1         1         0         0         0         1         1         16         16.00           27         Jhajj, Deep         11         5         2         0         0         1         1         16         16.00           28         Jones, Rufus         1         1         0         0         0         0         0         14         14         14.00           29         Tak, Asheet         1         1         0         0         0         0 <td< td=""><td>20</td><td>Bhosle, Medhansh</td><td>4</td><td>3</td><td>0</td><td>0</td><td>0</td><td>1</td><td>3</td><td>1</td><td>27</td><td>32</td><td>10.67</td></td<>	20	Bhosle, Medhansh	4	3	0	0	0	1	3	1	27	32	10.67
23         Anthony, Alex         1         1         0         0         0         4         0         21         21         21.00           24         Betts, Adrian         2         2         0         0         0         1         0         19         20         10.00           25         Goela, Ddhruv         2         2         0         0         0         1         2         0         20         20         10.00           26         Bhardwaj, Siddharth         1         1         0         0         0         1         1         16         16.00           27         Jhajj, Deep         11         5         2         0         0         1         1         16         16.00           28         Jones, Rufus         1         1         0         0         0         0         0         11         14         14         14         14         14         14         14         10         0         0         0         0         11         11         11         11         11         11         11         11         11         11         11         11         11         11	21	Almond, Hugh	2	2	2	0	0	0	2	0	18*	23	NA
24         Betts, Adrian         2         2         0         0         0         1         0         19         20         10.00           25         Goela, Ddhruv         2         2         0         0         0         1         2         0         20         20         10.00           26         Bhardwaj, Siddharth         1         1         0         0         0         1         1         16         16         10.00           27         Jhajj, Deep         11         5         2         0         0         1         1         16         16         16.00           28         Jones, Rufus         1         1         0         0         0         0         0         14         14         10.00           29         Tak, Asheet         1         1         0         0         0         0         0         11         11         11.00           30         Eicher, Simon         1         1         0         0         0         0         0         8         8         8.00           31         Hassan, Syed Sabah         5         4         1         0         0	22	Bagi, Vinod	8	4	1	0	0	0	0	0	12	21	7.00
25         Goela, Ddhruv         2         2         0         0         0         1         2         0         20         20         10.00           26         Bhardwaj, Siddharth         1         1         0         0         0         0         1         1         16         16.00           27         Jhajj, Deep         11         5         2         0         0         1         1         0         9         15         5.00           28         Jones, Rufus         1         1         0         0         0         0         0         14         14         14.00           28         Jones, Rufus         1         1         0         0         0         0         0         14         14         14.00           30         Eicher, Simon         1         1         0         0         0         0         0         4         7         2.33           32         Singh, Ankit         1         1         1         0         0         0         0         6         6         6.00           33         Boyle, Daniel         1         1         0         0         0 </td <td>23</td> <td>Anthony, Alex</td> <td>1</td> <td>1</td> <td>0</td> <td>0</td> <td>0</td> <td>0</td> <td>4</td> <td>0</td> <td>21</td> <td>21</td> <td>21.00</td>	23	Anthony, Alex	1	1	0	0	0	0	4	0	21	21	21.00
26         Bhardwaj, Siddharth         1         1         0         0         0         1         1         16         16         16.00           27         Jhajj, Deep         11         5         2         0         0         1         1         0         9         15         5.00           28         Jones, Rufus         1         1         0         0         0         0         0         14         14         14.00           29         Tak, Asheet         1         1         0         0         0         0         0         11         11         11.00           30         Eicher, Simon         1         1         0         0         0         0         0         8         8         8.00           31         Hassan, Syed Sabah         5         4         1         0         0         0         0         0         4         7         2.33           32         Singh, Ankit         1         1         0         0         0         0         0         5         5         5.00           34         Ulhaq, Farhan         1         1         1         0         0	24	Betts, Adrian	2	2	0	0	0	0	1	0	19	20	10.00
27         Jhajj, Deep         11         5         2         0         0         1         1         0         9         15         5.00           28         Jones, Rufus         1         1         0         0         0         0         0         14         14         14.00           29         Tak, Asheet         1         1         0         0         0         0         0         11         11         11.00           30         Eicher, Simon         1         1         0         0         0         0         0         0         8         8         8.00           31         Hassan, Syed Sabah         5         4         1         0         0         0         0         0         4         7         2.33           32         Singh, Ankit         1         1         0         0         0         0         0         6         6         6.00           33         Boyle, Daniel         1         1         1         0         0         0         0         5         5         5.00           34         Ulhaq, Farhan         1         1         1         0	25	Goela, Ddhruv	2	2	0	0	0	1	2	0	20	20	10.00
28         Jones, Rufus         1         1         0         0         0         0         14         14         14.00           29         Tak, Asheet         1         1         0         0         0         0         2         0         11         11         11.00           30         Eicher, Simon         1         1         0         0         0         0         0         0         8         8         8.00           31         Hassan, Syed Sabah         5         4         1         0         0         0         0         0         4         7         2.33           32         Singh, Ankit         1         1         0         0         0         0         0         6         6         6.00           33         Boyle, Daniel         1         1         0         0         0         0         0         5         5         5.00           34         Ulhaq, Farhan         1         1         1         0         0         0         0         3**         3         NA           35         Gopalan, Ashwin Kumar         4         2         1         0         0<	26	Bhardwaj, Siddharth	1	1	0	0	0	0	1	1	16	16	16.00
29       Tak, Asheet       1       1       0       0       0       0       2       0       11       11       11.00         30       Eicher, Simon       1       1       0       0       0       0       0       0       8       8       8.00         31       Hassan, Syed Sabah       5       4       1       0       0       0       0       0       4       7       2.33         32       Singh, Ankit       1       1       0       0       0       0       0       6       6       6.00         33       Boyle, Daniel       1       1       0       0       0       0       0       5       5       5.00         34       Ulhaq, Farhan       1       1       1       0       0       0       0       0       3*       3       NA         35       Gopalan, Ashwin Kumar       4       2       1       0       0       0       0       2*       2       2.00         36       Sinha, Sanjeev       2       1       0       0       0       0       0       1       1       1.00         37       Boy	27		11	5	2	0	0	1	1	0	9	15	5.00
30         Eicher, Simon         1         1         0         0         0         0         0         0         8         8         8.00           31         Hassan, Syed Sabah         5         4         1         0         0         0         0         4         7         2.33           32         Singh, Ankit         1         1         0         0         0         0         0         6         6         6.00           33         Boyle, Daniel         1         1         0         0         0         0         0         5         5         5.00           34         Ulhaq, Farhan         1         1         1         0         0         0         0         0         3*         3         NA           35         Gopalan, Ashwin Kumar         4         2         1         0         0         0         0         0         2*         2         2.00           36         Sinha, Sanjeev         2         1         0         0         0         0         0         1         1         1.00           37         Boyle, Fionnan         1         1         0         0 </td <td>28</td> <td>Jones, Rufus</td> <td>1</td> <td>1</td> <td>0</td> <td>0</td> <td>0</td> <td>0</td> <td>0</td> <td>0</td> <td>14</td> <td>14</td> <td>14.00</td>	28	Jones, Rufus	1	1	0	0	0	0	0	0	14	14	14.00
31         Hassan, Syed Sabah         5         4         1         0         0         0         0         4         7         2.33           32         Singh, Ankit         1         1         0         0         0         0         0         6         6         6.00           33         Boyle, Daniel         1         1         0         0         0         0         0         5         5         5.00           34         Ulhaq, Farhan         1         1         1         0         0         0         0         0         3*         3         NA           35         Gopalan, Ashwin Kumar         4         2         1         0         0         0         0         0         2*         2         2.00           36         Sinha, Sanjeev         2         1         0         0         0         0         0         1         1         1.00           37         Boyle, Fionnan         1         1         0         0         0         0         0         1         1         1.00           38         Khan, Muneeb         2         2         0         0         0 <td>29</td> <td>Tak, Asheet</td> <td>1</td> <td>1</td> <td>0</td> <td>0</td> <td>0</td> <td>0</td> <td>2</td> <td>0</td> <td>11</td> <td>11</td> <td>11.00</td>	29	Tak, Asheet	1	1	0	0	0	0	2	0	11	11	11.00
32         Singh, Ankit         1         1         0         0         0         0         0         6         6         6.00           33         Boyle, Daniel         1         1         0         0         0         0         0         5         5         5.00           34         Ulhaq, Farhan         1         1         1         0         0         0         0         3*         3         NA           35         Gopalan, Ashwin Kumar         4         2         1         0         0         0         0         0         2*         2         2.00           36         Sinha, Sanjeev         2         1         0         0         0         0         0         1         1         1.00           37         Boyle, Fionnan         1         1         0         0         0         0         0         1         1         1.00           38         Khan, Muneeb         2         2         0         0         0         0         1         1         1.00           39         Phillips, Andrew         1         1         1         0         0         0         0	30	Eicher, Simon	1	1	0	0	0	0	0	0	8	8	8.00
33         Boyle, Daniel         1         1         0         0         0         0         0         5         5         5.00           34         Ulhaq, Farhan         1         1         1         0         0         0         0         3*         3         NA           35         Gopalan, Ashwin Kumar         4         2         1         0         0         1         0         0         2*         2         2.00           36         Sinha, Sanjeev         2         1         0         0         0         0         0         1         1         1.00           37         Boyle, Fionnan         1         1         0         0         0         0         0         1         1         1.00           38         Khan, Muneeb         2         2         0         0         0         0         1         1         1.00           39         Phillips, Andrew         1         1         1         0         0         0         0         1         1         1.00           40         Pearce, Hamish         1         1         1         0         0         0         0 <td>31</td> <td>Hassan, Syed Sabah</td> <td>5</td> <td>4</td> <td>1</td> <td>0</td> <td>0</td> <td>0</td> <td>0</td> <td>0</td> <td>4</td> <td>7</td> <td>2.33</td>	31	Hassan, Syed Sabah	5	4	1	0	0	0	0	0	4	7	2.33
34         Ulhaq, Farhan         1         1         1         0         0         0         0         3*         3         NA           35         Gopalan, Ashwin Kumar         4         2         1         0         0         1         0         0         2*         2         2.00           36         Sinha, Sanjeev         2         1         0         0         0         0         0         1         1         1.00           37         Boyle, Fionnan         1         1         0         0         0         0         0         1         1         1.00           38         Khan, Muneeb         2         2         2         0         0         0         0         1         1         1.00           39         Phillips, Andrew         1         1         1         0         0         0         0         1*         1         0.50           39         Phillips, Andrew         1         1         1         0         0         0         0         1*         1         0.50           40         Pearce, Hamish         1         1         0         0         0 <td< td=""><td>32</td><td>Singh, Ankit</td><td>1</td><td>1</td><td>0</td><td>0</td><td>0</td><td>0</td><td>0</td><td>0</td><td>6</td><td>6</td><td>6.00</td></td<>	32	Singh, Ankit	1	1	0	0	0	0	0	0	6	6	6.00
35         Gopalan, Ashwin Kumar         4         2         1         0         0         1         0         0         2*         2         2.00           36         Sinha, Sanjeev         2         1         0         0         0         0         0         1         1         1.00           37         Boyle, Fionnan         1         1         0         0         0         0         0         1         1         1.00           38         Khan, Muneeb         2         2         0         0         0         1         1         1.00           39         Phillips, Andrew         1         1         1         0         0         0         0         1         1         1.00           40         Pearce, Hamish         1         1         1         0         0         0         0         0         1         1         1.00           41         Stringer, Michael         3         0         0         0         0         0         0         0         0         NA           42         Aldridge, Joshua         2         0         0         0         0         0 <t< td=""><td>33</td><td></td><td>1</td><td>1</td><td>0</td><td>0</td><td>0</td><td>0</td><td>0</td><td>0</td><td></td><td>5</td><td>5.00</td></t<>	33		1	1	0	0	0	0	0	0		5	5.00
36         Sinha, Sanjeev         2         1         0         0         0         0         0         1         1         1.00           37         Boyle, Fionnan         1         1         0         0         0         0         0         1         1         1.00           38         Khan, Muneeb         2         2         2         0         0         0         1         1         1.00           39         Phillips, Andrew         1         1         1         0         0         0         0         1         1         NA           40         Pearce, Hamish         1         1         1         0         0         0         0         0         1         1         1.00           41         Stringer, Michael         3         0         0         0         0         0         0         0         0         NA           42         Aldridge, Joshua         2         0         0         0         0         0         0         0         NA           43         Valenti, Steve         2         0         0         0         0         0         0         0	34	Ulhaq, Farhan	1	1	1	0	0	0	0	0	3*	3	NA
37         Boyle, Fionnan         1         1         0         0         0         0         0         1         1         1.00           38         Khan, Muneeb         2         2         0         0         0         1         1         0.50           39         Phillips, Andrew         1         1         1         0         0         0         0         0         1*         1         NA           40         Pearce, Hamish         1         1         0         0         0         0         0         1         1         1.00           41         Stringer, Michael         3         0         0         0         0         0         0         0         0         0         0         NA           42         Aldridge, Joshua         2         0         0         0         0         0         0         0         0         NA           43         Valenti, Steve         2         0         0         0         0         0         0         0         NA           45         D'Alessandro, John         3         2         0         0         0         0         0	35	Gopalan, Ashwin Kumar	4	2	1	0	0	1	0	0	2*	2	2.00
38         Khan, Muneeb         2         2         0         0         0         1         0         0         1         1         0.50           39         Phillips, Andrew         1         1         1         0         0         0         0         0         1*         1         NA           40         Pearce, Hamish         1         1         0         0         0         0         0         0         1         1         1.00           41         Stringer, Michael         3         0 <td< td=""><td>36</td><td>Sinha, Sanjeev</td><td>2</td><td>1</td><td>0</td><td>0</td><td>0</td><td>0</td><td>0</td><td>0</td><td>1</td><td>1</td><td>1.00</td></td<>	36	Sinha, Sanjeev	2	1	0	0	0	0	0	0	1	1	1.00
39 Phillips, Andrew       1       1       1       0       0       0       0       1*       1       NA         40 Pearce, Hamish       1       1       0       0       0       0       0       0       1       1       1.00         41 Stringer, Michael       3       0 <t< td=""><td>37</td><td>Boyle, Fionnan</td><td>1</td><td>1</td><td>0</td><td>0</td><td>0</td><td>0</td><td>0</td><td>0</td><td>1</td><td>1</td><td>1.00</td></t<>	37	Boyle, Fionnan	1	1	0	0	0	0	0	0	1	1	1.00
40       Pearce, Hamish       1       1       0       0       0       0       0       1       1       1.00         41       Stringer, Michael       3       0	38	Khan, Muneeb	2	2	0	0	0	1	0	0	1	1	0.50
41       Stringer, Michael       3       0	39	Phillips, Andrew	1	1	1	0	0	0	0	0	1*	1	NA
42       Aldridge, Joshua       2       0	40	Pearce, Hamish	1	1	0	0	0	0	0	0	1	1	1.00
43       Valenti, Steve       2       0	41	Stringer, Michael	3	0	0	0	0	0	0	0	0	0	NA
44       Pizzey, Eamon       1       0	42	Aldridge, Joshua	2	0	0	0	0	0	0	0	0	0	NA
45       D'Alessandro, John       3       2       0       0       0       2       0	43	Valenti, Steve	2	0	0	0	0	0	0	0	0	0	NA
46       Dommety, santosh kumar       1       0       0       0       0       0       0       0       0       0       NA         47       Ahmer, Zeeshan       1       0       0       0       0       0       0       0       0       0       0       NA         48       Ross, Angus       1       0       0       0       0       0       0       0       0       NA	44	Pizzey, Eamon	1	0	0	0	0	0	0	0	0	0	NA
47       Ahmer, Zeeshan       1       0       0       0       0       0       0       0       0       0       NA         48       Ross, Angus       1       0       0       0       0       0       0       0       0       NA	45	D'Alessandro, John	3	2	0	0	0	2	0	0	0	0	0.00
48 Ross, Angus 1 0 0 0 0 0 0 0 NA	46	Dommety, santosh kumar	1	0	0	0	0	0	0	0	0	0	NA
·	47	Ahmer, Zeeshan	1	0	0	0	0	0	0	0	0	0	NA
49 Azam Irfam 1 0 0 0 0 0 0 0 0 NA	48	Ross, Angus	1	0	0	0	0	0	0	0	0	0	NA
1 0 0 0 0 0 0 1MA	49	Azam, Irfam	1	0	0	0	0	0	0	0	0	0	NA
50 Tiwari, Divyank 1 1 0 0 0 1 0 0 0 0.00	50	Tiwari, Divyank	1	1	0	0	0	1	0	0	0	0	0.00
51 Farrell, Tem 1 1 0 0 0 1 0 0 0 0.00	51	Farrell, Tem	1	1	0	0	0	1	0	0	0	0	0.00

## 4th XI BOWLING PERFORMANCES

	Player	MAT	0	M	R	W	5Wi	BBI	AVE.	STR.	ECN.
1	Talwar, Tarun	<u>16</u>	<u>56.3</u>	1	328	<u>17</u>	1	<u>5\39</u>	<u>19.29</u>	<u>19.94</u>	<u>5.81</u>
2	Murphy, Xavier	13	80	3	345	15	0	4\15 2\20	23.00	32.00	4.31
3	Raza, Hasan	18	81	1	473	15	0	3/30	31.53	32.40	5.84
4	Giacomo, Jack	9	50.1	7	212	11	1	6\20	19.27	27.36	4.23
5	Gopalan, Ashwin Kumar	4	34	4	173	8	1	5\57	21.62	25.50	5.09
6	Bagi, Vinod	8	51	2	272	8	0	3\37	34.00	38.25	5.33
7	Stringer, Michael	3	26	3	103	7	0	3\54	14.71	22.29	3.96
8	Bush, Vincent	9	35	3	159	5	0	4\32	31.80	42.00	4.54
9	Hassan, Syed Sabah	5	34	0	207	5	0	2\22	41.40	40.80	6.09
10	Aldridge, Joshua	2	13	1	53	4	0	3\30	13.25	19.50	4.08
11	Sinha, Sanjeev	2	9	2	43	3	0	2\11	14.33	18.00	4.78
12	Bazaz, Arvind	3	16	0	90	3	0	1\5	30.00	32.00	5.62
13	Butt, Salman	7	18	4	97	3	0	2\37	32.33	36.00	5.39
14	Fornito, David	7	19	1	121	3	0	2\44	40.33	38.00	6.37
15	Skate, Andrew	2	8.3	2	22	2	0	2\22	11.00	25.50	2.59
16	Almond, Hugh	2	4	0	31	2	0	2\31	15.50	12.00	7.75
17	Perkins, Jack	4	0.1	0	0	1	0	1\0	0.00	1.00	0.00
18	Valenti, Steve	2	2.1	0	8	1	0	1\8	8.00	13.00	3.69
19	Eicher, Simon	1	4	1	10	1	0	1\10	10.00	24.00	2.50
20	Pizzey, Eamon	1	3	0	13	1	0	1\13	13.00	18.00	4.33
21	Boyle, Fionnan	1	9	2	14	1	0	1\14	14.00	54.00	1.56
22	Bhardwaj, Siddharth	1	6	1	16	1	0	1\16	16.00	36.00	2.67
23	Khan, Muneeb	2	9	3	19	1	0	1\19	19.00	54.00	2.11
24	Ulhaq, Farhan	1	9	2	44	1	0	1\44	44.00	54.00	4.89
25	Jhajj, Deep	11	34	0	214	1	0	1\19	214.00	204.00	6.29
26	Phillips, Andrew	1	8	1	29	0	0	0\29	NA	NA	3.62
27	Pearce, Hamish	1	8	2	13	0	0	0\13	NA	NA	1.62
28	D'Alessandro, John	3	1	0	12	0	0	0\12	NA	NA	12.00
29	Jones, Rufus	1	1	0	14	0	0	0\14	NA	NA	14.00
30	Goela, Ddhruv	2	4	0	25	0	0	0\25	NA	NA	6.25
31	Tak, Asheet	1	3	0	23	0	0	0\23	NA	NA	7.67
32	Anthony, Alex	1	4	0	34	0	0	0\34	NA	NA	8.50
33	Azam, Irfam	1	0.5	0	2	0	0	0\2	NA	NA	2.40
34	Singh, Arshdeep	10	3	0	23	0	0	8/0	NA	NA	7.67
35	Tiwari, Divyank	1	6	1	18	0	0	0\18	NA	NA	3.00
36	Farrell, Tem	1	1	0	11	0	0	0\11	NA	NA	11.00





## 5th XI BATTING PERFORMANCES

	Player	МАТ										
4	Dograd John	MAT	INN 17	NO 1	100s	50s	0s	4s	6s	HS	RUNS	AVE 28.25
<u>1</u> 2	<u>Pearce, John</u> Murphy, Jack	<u>17</u> 16	<u>17</u> 16	<u>1</u> 3	<u>0</u> 0	<u>3</u> 1	<u>1</u> 1	<b>45</b> 15	<u>1</u> 2	<u><b>81*</b></u> 51	<u><b>452</b></u> 247	19.00
3	Pearce, Archie	16	15	0	0	1	2	21	0	54	247	16.33
4	Dewey, Derek	6	6	0	0	1	0	15	1	85	164	27.33
5	Aldridge, Rod	9	9	2	0	1	2	18	0	63*	158	22.57
6	White, Joseph	8	8	1	0	0	2	10	0	43	124	17.71
7	Murphy, Vince	13	13	0	0	0	3	7	1	28	119	9.15
8	Perkins, Matthew	6	6	1	0	0	1	5	1	27	112	22.40
9	Jones, Archie	8	6	3	0	1	0	11	3	50*	108	36.00
10	Watson, Thomas	3	3	0	0	0	0	11	0	33	78	26.00
11	Jones, Rufus	5 6	6	2	0	0	1	4	4	38	73	18.25
12		6	6	1	0	0	1	7	1	36 24*	73 70	14.00
13	D SILVA, KAVIRATHNA	3	2	=	0	1	1	, 11		62	62	31.00
14	Tiwari, Divyank	5 5		0				2	1 0	32	53	13.25
15	Raut, Honey		5	1	0	0	0 2		4	32 27	53 51	
	Reddy, Mahendra	4	4	1	0	0		6				17.00
16	Pearce, Hamish	3	2	0	0	0	0	1	1	29	33	16.50
17	Clark, Matt	1	1	0	0	0	0	2	1	28	28	28.00
18	Brown, Rik	3	3	0	0	0	1	2	0	14	26	8.67
19	Newing, Henry	6	6	0	0	0	0	2	0	9	23	3.83
20	Giacomo, Jack	1	1	0	0	0	0	2	0	20	20	20.00
21	Van Beek, Tony	6	4	1	0	0	2	2	0	18*	19	6.33
22	Sinha, Sanjeev	9	3	2	0	0	1	1	0	18*	18	18.00
23	Murphy, Xavier	3	3	2	0	0	0	1	0	8*	16	16.00
24	Valenti, Steve	2	2	0	0	0	0	1	0	9	13	6.50
25	D'Alessandro, John	1	1	0	0	0	0	1	0	12	12	12.00
26	Mott, Daniel	1	1	0	0	0	0	1	0	10	10	10.00
27	Arora, Gaurav	3	2	0	0	0	1	1	0	8	8	4.00
28	Paevere, Jasper	1	1	0	0	0	0	2	0	8	8	8.00
29	Skate, Theodore	4	2	2	0	0	0	0	0	5*	5	NA
30	Bagi, Vinod	1	1	0	0	0	0	0	0	4	4	4.00
31	Aldridge, Ben	4	2	1	0	0	0	0	0	2*	3	3.00
32	Hassan, Syed Sabah	1	1	0	0	0	0	0	0	2	2	2.00
33	Ryan, Mark	2	1	1	0	0	0	0	0	2*	2	NA
34	Tucker, Adam	1	1	0	0	0	0	0	0	1	1	1.00
35	Parsons, Jude	1	1	0	0	0	0	0	0	1	1	1.00
36	Blackmore, Nicholas	1	1	1	0	0	0	0	0	1*	1	NA
37	Ulhaq, Farhan	4	0	0	0	0	0	0	0	0	0	NA
38	Jumpertz, Daniel	1	1	0	0	0	1	0	0	0	0	0.00
39	Gopalan, Ashwin Kumar	2	0	0	0	0	0	0	0	0	0	NA
40	Sinha, Harsh	1	0	0	0	0	0	0	0	0	0	NA
41	Storrs, William	1	1	0	0	0	1	0	0	0	0	0.00
42	Ulhaq, Ammar	1	0	0	0	0	0	0	0	0	0	NA
43	Nadeem, Mohammad Ilyas	1	0	0	0	0	0	0	0	0	0	NA



## 5th XI BOWLING PERFORMANCES

4	Player	MAT	0	M	R	W	5Wi	BBI	AVE.	STR.	ECN.
<u>1</u> 2	Sinha, Sanjeev White, Joseph	<u>9</u> 8	<b>68.1</b> 49	<u>15</u> 4	<b>203</b> 194	<u>16</u> 13	<u>1</u> 0	<u>5\36</u> 4\24	<b>12.69</b> 14.92	<b>25.56</b> 22.62	<b>2.98</b> 3.96
3	Murphy, Jack	16	54.1	5	246	13	0	4\24 3\4	18.92	25.00	3.90 4.54
4	Ulhaq, Farhan	4	36	8	84	11	1	5\20	7.64	19.64	2.33
5	Murphy, Xavier	3	20.4	5	53	9	1	5\20 5\19	5.89	13.78	2.56
6	Newing, Henry	6	34	2	146	8	0	2\14	18.25	25.50	4.29
7	Van Beek, Tony	6	36	5	168	8	0	3\20	21.00	27.00	4.67
8	D Silva, Kavirthna	6	33.2	1	134	7	0	3\33	19.14	28.57	4.02
9	Aldridge, Ben	4	28	3	100	5	0	3\25	20.00	33.60	3.57
10	Jones, Archie	8	47	5	196	5	0	2\12	39.20	56.40	4.17
11	Giacomo, Jack	1	5.4	2	19	4	0	4\19	4.75	8.50	3.35
12	Hassan, Syed Sabah	1	9	3	24	3	0	3\24	8.00	18.00	2.67
13	Tiwari, Divyank	3	14	2	42	3	0	2\24	14.00	28.00	3.00
14	Raut, Honey	5	20	3	59	3	0	2\6	19.67	40.00	2.95
15	Reddy, Mahendra	4	21	4	81	3	0	2\23	27.00	42.00	3.86
16	Pearce, Archie	16	14.2	0	88	3	0	1\2	29.33	28.67	6.14
17	Jumpertz, Daniel	1	4	0	7	2	0	2\7	3.50	12.00	1.75
18	Tucker, Adam	1	3.2	0	14	2	0	2\14	7.00	10.00	4.20
19	Pearce, Hamish	3	9	1	30	2	0	2\30	15.00	27.00	3.33
20	Murphy, Vince	13	6	0	39	2	0	1\8	19.50	18.00	6.50
21	Gopalan, Ashwin Kumar	2	13.5	1	51	2	0	2\22	25.50	41.50	3.69
22	Bagi, Vinod	1	7	1	23	1	0	1\23	23.00	42.00	3.29
23	Pearce, John	17	8.4	1	44	1	0	1\15	44.00	52.00	5.08
24	Jones, Rufus	6	12	3	51	1	0	1\33	51.00	72.00	4.25
25	Arora, Gaurav	3	13	0	56	1	0	1\23	56.00	78.00	4.31
26	D'Alessandro, John	1	3	0	23	0	0	0\23	NA	NA	7.67
27	Parsons, Jude	1	8	0	43	0	0	0\43	NA	NA	5.38
28	Ulhaq, Ammar	1	5	0	18	0	0	0\18	NA	NA	3.60
29	Paevere, Jasper	1	3.2	0	9	0	0	0\9	NA	NA	2.70
30	Skate, Theodore	4	28	4	104	0	0	0\21	NA	NA	3.71
31	Aldridge, Rod	9	1	0	1	0	0	0/0	NA	NA	1.00
32	Watson, Thomas	3	2	0	12	0	0	0\4	NA	NA	6.00
33	Ryan, Mark	2	14	4	35	0	0	0\11	NA	NA	2.50



## 6th XI BATTING PERFORMANCES

	Player	MAT	INN	NO	100s	50s	0s	4s	6s	HS	RUNS	AVE
<u>1</u>	<u>Ulhaq, Farhan</u>	<u>16</u>	<u>15</u>	<u>5</u>	<u>0</u>	<u>0</u>	<u>4</u>	<u>19</u>	<u>1</u> 1	<u>45*</u>	<u>200</u>	<u>20.00</u>
2	Balyan, Yash	13	14	0	0	1	1	20		55	192	13.71
3	Aldridge, Rod	5	5	1	0	1	1	21	0	94	168	42.00
4	Arora, Gaurav	12	12	0	0	0	1	13	0	32	150	12.50
5	White, Joseph	7	7	0	0	1	1	4	0	55	117	16.71
6	Ulhaq, Ammar	13	11	2	0	1	1	10	0	59*	105	11.67
7	Newing, Henry	5	5	0	0	0	0	1	0	42	90	18.00
8	Tiwari, Divyank	6	6	0	0	0	0	7	0	34	84	14.00
9	Reddy, Mahendra	7	8	0	0	0	0	7	3	26	77	9.62
10	Haseeb Rahi, Abdul	11	11	1	0	0	2	4	1	25	69	6.90
11	Khan, Irfan	3	4	1	0	0	0	8	4	20	68	22.67
12	Jones, Archie	4	4	1	0	0	0	4	0	28	60	20.00
13	Skate, Doug	1	1	1	0	1	0	1	0	54	54	54.00
14	McLeod, Jack	3	3	0	0	0	0	4	0	38	51	17.00
15	Parsons, Jude	4	4	2	0	0	0	2	0	28*	49	24.50
16	Jones, Rufus	2	2	0	0	0	1	6	0	49	49	24.50
17	Talwar, Tarun	1	1	0	0	0	0	0	0	42	42	42.00
18	Ahmer, Zeeshan	4	4	1	0	0	1	6	0	27	40	13.33
19	Skate, Theodore	2	2	0	0	0	0	3	0	19	31	15.50
20	Storrs, William	2	2	0	0	0	0	0	0	18	31	15.50
21	Bagi, Vinod	7	7	1	0	0	1	2	0	8	29	4.83
22	Ansari, Muhammad Farzan	3	3	0	0	0	0	1	0	10	26	8.67
23	Murphy, Jack	3	4	1	0	0	2	3	0	20*	25	8.33
24	D Silva, Kavirthna	2	2	0	0	0	0	2	1	22	23	11.50
25	Mathew, Stefann	6	6	2	0	0	2	0	0	9*	21	5.25
26	Chandelia, Ashish	2	2	0	0	0	0	0	0	11	18	9.00
27	Brown, Rik	1	1	0	0	0	0	1	0	18	18	18.00
28	Thakur, Ashish	3	3	0	0	0	1	2	0	10	16	5.33
29	Aga, Adil	2	2	1	0	0	0	0	0	8*	13	13.00
30	Skate, Andrew	1	1	0	0	0	0	0	0	12	12	12.00
31	Aldridge, Ben	2	2	1	0	0	1	1	0	9*	9	9.00
32	Rizvi, Syed Shabber Abbas	2	2	0	0	0	0	0	0	6	7	3.50
33	Murphy, Xavier	1	1	0	0	0	0	0	1	6	6	6.00
34	Malik, Amit	1	1	0	0	0	0	1	0	6	6	6.00
35	Muhammad, Arham	4	2	1	0	0	0	0	0	5	5	5.00
36	Sinha, Sanjeev	2	2	0	0	0	1	1	0	5	5	2.50
37	Nadeem, Mohammad Ilyas	2	2	0	0	0	1	0	0	5	5	2.50
38	Van Beek, Tony	2	2	1	0	0	1	1	0	4*	4	4.00
39	Aldridge, Joshua	1	1	0	0	0	0	0	0	4	4	4.00
40	Tucker, Adam	1	1	0	0	0	0	0	0	4	4	4.00
41	Phillips, Andrew	1	1	1	0	0	0	0	0	3*	3	NA
42	WAHAB, ABDUL	1	1	0	0	0	0	0	0	2	2	2.00
43	Dewey, Derek	1	1	0	0	0	0	0	0	2	2	2.00
44	Irfan, Huzaifah	5	2	0	0	0	2	0	0	0	0	0.00
45	Boyle, Daniel	1	0	0	0	0	0	0	0	0	0	NA
46	West, Troy	1	1	0	0	0	1	0	0	0	0	0.00
47	Blackmore, Nicholas	3	2	0	0	0	2	0	0	0	0	0.00
48	Pearce, Archie	1	1	0	0	0	1	0	0	0	0	0.00

## 6th XI BOWLING PERFORMANCES

1	Player Ulhaq, Farhan	MAT	O 106.5	M 10	R <u>468</u>	W 26	5Wi	BBI 4\55	AVE. 18.00	STR. 24.65	ECN. 4.38
<u>1</u> 2	White, Joseph	<u>16</u> 7	39	3	214	11	<u>0</u> 0	4\53 4\52	19.45	<u>24.03</u> 21.27	<del>4.38</del> 5.49
3	Bagi, Vinod	7	52.3	6	246	9	0	4\44	27.33	35.00	4.69
4	Balyan, Yash	13	15.1	1	69	6	0	3\35	11.50	15.17	4.55
5	Parsons, Jude	4	21	2	97	6	0	3\35	16.17	21.00	4.62
6	Arora, Gaurav	12	36.2	2	155	6	0	3\25	25.83	36.33	4.27
7	D SILVA, KAVIRATHNA	2	12.4	1	61	5	0	3\21	12.20	15.20	4.82
8	Murphy, Xavier	1	6	0	36	4	0	4\36	9.00	9.00	6.00
9	Ansari, Muhammad Farzan	3	10	0	72	4	0	2\20	18.00	15.00	7.20
10	Newing, Henry	5	20.1	0	120	4	0	2\17	30.00	30.25	5.95
11	Tiwari, Divyank	6	23	1	134	4	0	2\16	33.50	34.50	5.83
12	Aldridge, Rod	5	1.5	0	7	3	0	3∖7	2.33	3.67	3.82
13	Rizvi, Syed Shabber Abbas	2	6	1	30	3	0	2\12	10.00	12.00	5.00
14	Muhammad, Arham	4	9	0	51	3	0	3\21	17.00	18.00	5.67
15	Khan, Irfan	3	14	1	79	3	0	2\26	26.33	28.00	5.64
16	Ulhaq, Ammar	13	16	0	114	3	0	2\16	38.00	32.00	7.12
17	Phillips, Andrew	1	7	3	7	2	0	2\7	3.50	21.00	1.00
18	Van Beek, Tony	2	8	2	28	2	0	2\11	14.00	24.00	3.50
19	Jones, Rufus	2	8	0	56	2	0	2\19	28.00	24.00	7.00
20	Irfan, Huzaifah	5	11	0	71	2	0	2\20	35.50	33.00	6.45
21	Chandelia, Ashish	2	16	0	99	2	0	2\37	49.50	48.00	6.19
22	Jones, Archie	4	20.2	2	99	2	0	1\17	49.50	61.00	4.87
23	Skate, Doug	1	9	3	12	1	0	1\12	12.00	54.00	1.33
24	Murphy, Jack	3	2	0	15	1	0	1\15	15.00	12.00	7.50
25	Talwar, Tarun	1	4	0	23	1	0	1\23	23.00	24.00	5.75
26	Aga, Adil	2	4	0	41	1	0	1\20	41.00	24.00	10.25
27	Reddy, Mahendra	7	8	1	42	1	0	1\16	42.00	48.00	5.25
28	Skate, Theodore	2	8	0	46	1	0	1\24	46.00	48.00	5.75
29	Aldridge, Ben	2	7	0	47	1	0	1\47	47.00	42.00	6.71
30	Sinha, Sanjeev	2	9	0	75	1	0	1\32	75.00	54.00	8.33
31	Haseeb Rahi, Abdul	11	9	0	69	0	0	0/0	NA	NA	7.67
32	Pearce, Archie	1	1	0	12	0	0	0\12	NA	NA	12.00
33	Tucker, Adam	1	7	0	36	0	0	0\36	NA	NA	5.14



Farhan won both the batting and bowling awards in the 6<sup>th</sup> X1 this season.

## 7th XI BATTING PERFORMANCES

	Player	MAT	INN	NO	100s	50s	0s	4s	6s	HS	RUNS	AVE
<u>1</u>	Brown, Rik	<u>6</u>	<u>6</u>	3	<u>1</u>	<u>1</u>	<u>0</u>	<u>15</u>	<u>1</u>	100*	248	82.67
2	West, Troy	13	13	1	0	<u>-</u>	3	26	0	55*	224	18.67
3	Blackmore, Nicholas	8	8	1	0	1	0	30	2	51*	219	31.29
4	Banova, Greg	10	10	2	0	1	1	20	0	59*	188	23.50
5	Malik, Amit	8	7	1	0	1	1	16	0	59*	140	23.33
6	Jumpertz, Mick	15	16	2	0	0	2	6	0	29	120	8.57
7	Van Beek, Tony	12	9	0	0	0	1	9	0	34	118	13.11
8	Hopcraft, Lachlan	12	12	1	0	1	3	8	0	51*	117	10.64
9	D SILVA, KAVIRATHNA	4	4	1	0	1	0	11	6	64*	103	34.33
10	Perkins, Matthew	1	1	1	1	0	0	12	0	101*	101	NA
11	Le Sueur, Paul	16	14	4	0	0	4	3	0	22	90	9.00
12	Parsons, Jude	2	2	0	0	1	0	10	0	68	76	38.00
13	Graham, Jonathan	3	3	0	0	0	0	6	0	25	66	22.00
14	Jumpertz, Daniel	15	11	4	0	0	1	2	0	28	65	9.29
15	Raut, Honey	1	1	1	0	0	0	3	1	47*	47	NA
16	Bhosle, Shivraj	2	2	0	0	0	0	1	0	34	40	20.00
17	Ryan, Mark	2	1	0	0	0	0	5	0	31	31	31.00
18	Murphy, Vince	1	1	0	0	0	0	2	0	31	31	31.00
19	Corrigan, John	9	8	1	0	0	3	0	0	8	24	3.43
20	Tyagi, Ayush	12	8	4	0	0	2	0	0	7	23	5.75
21	Bagi, Vinod	1	1	1	0	0	0	0	0	19*	19	NA
22	Chapman, Christopher	1	1	0	0	0	0	2	0	14	14	14.00
23	Mullan, Bede	8	5	1	0	0	0	1	0	7	12	3.00
24	Thakkar, Kartik	1	1	0	0	0	0	0	1	11	11	11.00
25	West, Tristan	2	2	0	0	0	0	0	0	7	11	5.50
26	Storrs, William	1	1	0	0	0	0	1	0	10	10	10.00
27	Campbell, Ewan	3	3	0	0	0	1	0	0	3	6	2.00
28	Thakkar, Tanush	1	1	0	0	0	0	0	0	5	5	5.00
29	D'Alessandro, Anthony	1	1	0	0	0	0	0	0	2	2	2.00
30	Newing, Henry	1	1	0	0	0	0	0	0	1	1	1.00
31	Skate, Theodore	1	1	1	0	0	0	0	0	1*	1	NA
32	Aldridge, Ben	2	1	0	0	0	1	0	0	0	0	0.00
33	Arora, Gaurav	1	1	0	0	0	1	0	0	0	0	0.00
34	Bestha, Ramesh	1	0	0	0	0	0	0	0	0	0	NA
35	Hirst, Daniel	1	1	0	0	0	1	0	0	0	0	0.00
36	Van Beek, Daniel	1	0	0	0	0	0	0	0	0	0	NA
37	Nadeem, Mohammad Ilyas	1	1	0	0	0	1	0	0	0	0	0.00
38	Banova, Gabriel	1	1	0	0	0	1	0	0	0	0	0.00



## 7th XI BOWLING PERFORMANCES

	Player	MAT	0	M	R	W	5Wi	BBI	AVE.	STR.	ECN.
<u>1</u>	Le Sueur, Paul	<u>16</u>	<u>99</u>	<u>7</u>	<u>500</u>	<u>21</u>	<u>1</u>	<u>5\35</u>	<u>23.81</u>	<u>28.29</u>	<u>5.05</u>
2	Van Beek, Tony	12	59	2	307	14	0	3\29	21.93	25.29	5.20
3	Jumpertz, Daniel	15	116.5	18	376	14	0	3\15	26.86	50.07	3.22
4	Hopcraft, Lachlan	12	36	0	215	7	0	3\20	30.71	30.86	5.97
5	Tyagi, Ayush	12	74	4	341	7	0	2\38	48.71	63.43	4.61
6	Aldridge, Ben	2	14	2	47	6	0	3\20	7.83	14.00	3.36
7	Campbell, Ewan	3	7	0	50	6	0	4\20	8.33	7.00	7.14
8	Banova, Greg	10	27.4	2	127	6	0	3\5	21.17	27.67	4.59
9	Mullan, Bede	8	40	3	199	4	0	2\28	49.75	60.00	4.98
10	Parsons, Jude	2	12	0	44	3	0	3\24	14.67	24.00	3.67
11	Ryan, Mark	2	18	1	74	3	0	2\43	24.67	36.00	4.11
12	Jumpertz, Mick	15	16	1	106	3	0	3\14	35.33	32.00	6.62
13	Blackmore, Nicholas	8	4	1	26	2	0	2\26	13.00	12.00	6.50
14	Raut, Honey	1	6	1	37	2	0	2\37	18.50	18.00	6.17
15	Chapman, Christopher	1	6	1	25	2	0	2\25	12.50	18.00	4.17
16	D SILVA, KAVIRATHNA	4	31	2	129	2	0	1\19	64.50	93.00	4.16
17	Newing, Henry	1	0.1	0	0	1	0	1\0	0.00	1.00	0.00
18	Arora, Gaurav	1	4	0	11	1	0	1\11	11.00	24.00	2.75
19	Bestha, Ramesh	1	6	1	29	1	0	1\29	29.00	36.00	4.83
20	Graham, Jonathan	3	10	0	66	1	0	1\26	66.00	60.00	6.60
21	Perkins, Matthew	1	4	0	25	0	0	0\25	NA	NA	6.25
22	Murphy, Vince	1	2	0	8	0	0	8/0	NA	NA	4.00
23	West, Troy	13	5	0	49	0	0	0/0	NA	NA	9.80
24	Skate, Theodore	1	4	0	18	0	0	0\18	NA	NA	4.50
25	Bagi, Vinod	1	5	1	10	0	0	0\10	NA	NA	2.00
26	Nadeem, Mohammad Ilyas	1	3	0	18	0	0	0\18	NA	NA	6.00
27	Thakkar, Tanush	1	4	0	28	0	0	0\28	NA	NA	7.00



## 8th XI BATTING PERFORMANCES

	-											
	Player	MAT	INN	NO	100s	50s	0s	4s	6s	HS	RUNS	AVE
1	Fortescue, Oliver	11	<u>11</u>	<u>2</u>	<u>0</u>	1	1	<u>32</u>	<u>2</u>	<u>51*</u>	<u>246</u>	<u>27.33</u>
2	Nadeem, Mohammad Ilyas	11	11	1	0	0	1	18	4	46 20*	175	17.50
3	Ryan, Mark	16	13	3	0	0	1	25	0	38*	174	17.40
4	Cooper, Alexander	12	11	2	0	0	0	6	0	34*	124	13.78
5	Sharma, Anuj	10	9	0	0	0	0	11	0	32	94	10.44
6	Valenti, Steve	1	1	1	0	1 1	0 1	8 9	0	90* 67*	90 87	NA
7	Parsons, Jude	6	5 4	1	0	•		9 12	0	51	85	21.75 21.25
8 9	Thakur, Ashish Sen, Armaan	4 8	4 7	0 1	0 0	1 0	0 1	5	0 0	39	60	10.00
10	Storrs, William	o 5	, 5	0		0	0	4		39 19	53	10.60
11		5 7	5 7	0	0 0	0	1	6	0 2	22	53 53	7.57
12	D'Alessandro, Anthony Graham, Jonathan	1	1	0		1	0	6	1	50	50	50.00
13	•	1 8	8	1	0 0	0	1	7	1	17	47	6.71
14	Bhosle, Shivraj	0 1	o 1	1	_	0	0	3	4	47*	47 47	NA
15	Reddy, Mahendra	6	5	1	0 0	0	0	3 2	0	47 16	47 45	11.25
16	Aldridge, Ben McLeod, Jack	5	5 5		0	0	1	3	0	17	36	7.20
17	Arora, Gaurav	5 1	5 1	0 0	0	0	0	3 4	0	30	30	30.00
18	Hopcraft, Lachlan	6	4	0	0	0	0	4	0	10	26	6.50
19	Brennan, Michael	5	5	0	0	0	0	2	0	12	23	4.60
20	Brown, Rik	4	4	0	0	0	1	0	0	19	23	5.75
21	Rizvi, Syed Shabber Abbas	3	3	0	0	0	1	1	0	12	23 19	6.33
22	Ryan, Jay	2	2	0	0	0	0	0	0	10	19	9.50
23	Allman, Liam	1	1	0	0	0	0	1	0	17	17	17.00
24	Malik, Amit	1	1	0	0	0	0	1	0	11	11	11.00
25	Coulson Wiegard, Henry	4	4	0	0	0	0	0	0	5	10	2.50
26	Banova, Greg	1	1	0	0	0	0	0	0	10	10	10.00
27	Trinchi, Oscar	4	3	0	0	0	1	0	0	7	10	3.33
28	Tyagi, Ayush	2	1	1	0	0	0	2	0	9*	9	NA
29	Thakkar, Kartik	1	1	1	0	0	0	1	0	9*	9	NA
30	Wilson, Samuel	9	4	0	0	0	2	1	0	6	7	1.75
31	Price, Jackson	1	1	0	0	0	0	0	0	7	7	7.00
32	Campbell, Ewan	10	6	3	0	0	2	0	0	2*	, 5	1.67
33	Pfeffer, Jordan	1	1	0	0	0	0	0	0	5	5	5.00
34	D SILVA, KAVIRATHNA	1	1	0	0	0	0	1	0	5	5	5.00
35	Bestha, Ramesh	5	2	0	0	0	0	0	0	3	4	2.00
36	Thakkar, Tanush	1	1	0	0	0	0	1	0	4	4	4.00
37	Ulhaq, Ammar	1	1	0	0	0	0	0	0	2	2	2.00
38	Blackmore, Nicholas	1	1	1	0	0	0	0	0	_ 1*	1	NA
39	WAHAB, ABDUL	2	2	0	0	0	1	0	0	1	1	0.50
40	Sinclair, Paul	1	1	0	0	0	1	0	0	0	0	0.00
41	Jones, Archie	1	1	0	0	0	1	0	0	0	0	0.00
42	Skate, Theodore	1	0	0	0	0	0	0	0	0	0	NA
43	Van Beek, Tony	1	0	0	0	0	0	0	0	0	0	NA
44	Goss, Dylan	1	1	1	0	0	0	0	0	0*	0	NA
45	Fryer, Connor	1	1	1	0	0	0	0	0	0*	0	NA
46	Corrigan, John	2	2	0	0	0	2	0	0	0	0	0.00
. •		_	_	-	•	•	_	-	•	•	•	5.00



## 8th XI BOWLING PERFORMANCES

	Player	MAT	0	М	R	W	5Wi	вы	AVE.	STR.	ECN.
<u>1</u>	Ryan, Mark	<u>16</u>	<u>106</u>	<u>16</u>	<u>383</u>	<u> 26</u>	<u>o</u>	<u>4\22</u>	<u>14.73</u>	<u>24.46</u>	<u>3.61</u>
2	Nadeem, Mohammad Ilyas	11	44.4	3	181	13	0	3\12	13.92	20.62	4.05
3	Wilson, Samuel	9	25.2	1	175	8	0	4\19	21.88	19.00	6.91
4	Cooper, Alexander	12	43	2	231	8	0	2\28	28.88	32.25	5.37
5	Rizvi, Syed Shabber Abbas	3	20	7	51	7	0	4\20	7.29	17.14	2.55
6	Thakur, Ashish	4	23	2	84	6	0	2\16	14.00	23.00	3.65
7	Sen, Armaan	8	23	1	126	6	0	2\16	21.00	23.00	5.48
8	Campbell, Ewan	10	43	0	285	6	0	2\34	47.50	43.00	6.63
9	Hopcraft, Lachlan	6	19	0	96	5	0	3\30	19.20	22.80	5.05
10	Sharma, Anuj	10	18	1	95	4	0	2\45	23.75	27.00	5.28
11	Tyagi, Ayush	2	9	1	34	3	0	3\21	11.33	18.00	3.78
12	Parsons, Jude	6	29	3	94	3	0	1\14	31.33	58.00	3.24
13	Ryan, Jay	2	7	1	29	2	0	2\29	14.50	21.00	4.14
14	Brennan, Michael	5	4.4	0	31	2	0	1\2	15.50	14.00	6.64
15	Bhosle, Shivraj	8	15	1	93	2	0	1\13	46.50	45.00	6.20
16	Aldridge, Ben	6	31	4	116	2	0	1\14	58.00	93.00	3.74
17	Sinclair, Paul	1	1	1	0	1	0	1\0	0.00	6.00	0.00
18	Jones, Archie	1	3	1	6	1	0	1\6	6.00	18.00	2.00
19	Skate, Theodore	1	3	1	11	1	0	1\11	11.00	18.00	3.67
20	Allman, Liam	1	5	1	21	1	0	1\21	21.00	30.00	4.20
21	Van Beek, Tony	1	3	0	27	1	0	1\27	27.00	18.00	9.00
22	Goss, Dylan	1	3	0	32	1	0	1\32	32.00	18.00	10.67
23	Coulson Wiegard, Henry	4	13.3	0	72	1	0	1\6	72.00	81.00	5.33
24	Bestha, Ramesh	5	25	1	137	1	0	1\11	137.00	150.00	5.48
25	Ulhaq, Ammar	1	4	1	11	0	0	0\11	NA	NA	2.75
26	Reddy, Mahendra	1	3	0	11	0	0	0\11	NA	NA	3.67
27	D'Alessandro, Anthony	7	10	0	74	0	0	0\7	NA	NA	7.40
28	D SILVA, KAVIRATHNA	1	4	0	31	0	0	0\31	NA	NA	7.75
29	Thakkar, Tanush	1	2	0	14	0	0	0\14	NA	NA	7.00
30	Arora, Gaurav	1	2	0	17	0	0	0\17	NA	NA	8.50



## **WOMEN'S T20(1) BATTING PERFORMANCES**

	Player	MAT	INN	NO	100s	50s	0s	4s	6s	HS	RUNS	AVE
<u>1</u>	Stonehouse, Marion	<u>10</u>	<u>10</u>	<u>3</u>	<u>0</u>	<u>3</u>	<u>0</u>	<u>52</u>	<u>4</u>	<u>92</u>	<u>394</u>	<u>56.29</u>
2	Raut, Twinkle	12	12	6	0	0	1	14	0	24*	158	26.33
3	Freer, Georgia	11	11	2	0	0	1	19	0	40	135	15.00
4	Grinham, Rachel	11	11	2	0	0	1	7	0	27	117	13.00
5	Read, Louisa	7	7	5	0	0	1	7	1	34*	111	55.50
6	Hughes-Fortescue, Aphra	9	9	1	0	0	1	8	1	30	102	12.75
7	Boyle, Ciara	9	9	5	0	0	1	8	0	45*	91	22.75
8	Sharman, Zoe	7	7	3	0	0	0	8	0	32*	79	19.75
9	Tancred, Molly	4	4	2	0	0	1	2	0	13*	28	14.00
10	Watson, Alana	5	5	2	0	0	1	1	0	9*	20	6.67
11	Maher-Gale, Caitlin	2	2	1	0	0	0	1	0	15*	19	19.00
12	Connelly, Georgina	1	1	0	0	0	0	4	0	19	19	19.00
13	SV, Sanjana	3	3	1	0	0	0	0	0	10*	16	8.00
14	Lewis, Michele	2	2	2	0	0	0	1	0	12*	14	NA
15	Porter, Nicole	1	1	1	0	0	0	2	0	12*	12	NA
16	Bishop, Grayceson	1	1	0	0	0	0	1	0	7	7	7.00
17	Boyd, Jessica	1	1	0	0	0	0	1	0	5	5	5.00
18	Barbetti, Maria	1	1	1	0	0	0	0	0	3*	3	NA
19	Caldecott, Eliza	1	1	0	0	0	1	0	0	0	0	0.00

## **WOMEN'S T20(1) BOWLING PERFORMANCES**

4	Player	MAT	0	M	R 201	W	5Wi	BBI	AVE.	STR.	ECN.
1	Raut, Twinkle	<u>12</u>	<u>38</u>	<u>2</u>	<u>201</u>	<u>11</u>	<u>0</u>	<u>2\13</u>	<u>18.27</u>	<u>20.73</u>	<u>5.29</u>
2	Freer, Georgia	11	33.2	4	179	7	0	1\3	25.57	28.57	5.37
3	Read, Louisa	7	22	2	105	5	0	3\6	21.00	26.40	4.77
4	Stonehouse, Marion	10	22	1	126	5	0	2\6	25.20	26.40	5.73
5	Sharman, Zoe	7	14	0	103	4	0	1\10	25.75	21.00	7.36
6	Hughes-Fortescue, Aphra	9	20	2	106	4	0	2\7	26.50	30.00	5.30
7	Grinham, Rachel	11	20	0	144	4	0	1\9	36.00	30.00	7.20
8	SV, Sanjana	3	10	0	64	3	0	2\12	21.33	20.00	6.40
9	Watson, Alana	5	14	0	95	3	0	1\5	31.67	28.00	6.79
10	Maher-Gale, Caitlin	2	6	0	37	2	0	2\23	18.50	18.00	6.17
11	Caldecott, Eliza	1	2	0	10	1	0	1\10	10.00	12.00	5.00
12	Tancred, Molly	4	9	0	59	1	0	1\7	59.00	54.00	6.56
13	Lewis, Michele	2	2	0	16	0	0	0\16	NA	NA	8.00
14	Boyd, Jessica	1	2	0	7	0	0	0\7	NA	NA	3.50
15	Porter, Nicole	1	2	0	11	0	0	0\11	NA	NA	5.50
16	Bishop, Grayceson	1	2	0	13	0	0	0\13	NA	NA	6.50





## **WOMEN'S T20(2) BATTING PERFORMANCES**

	Player	MAT	INN	NO	100s	50s	0s	4s	6s	HS	RUNS	AVE
<u>1</u>	Connelly, Georgina	<u>9</u>	<u>9</u>	<u>5</u>	<u>o</u>	<u>2</u>	<u>o</u>	<u>61</u>	<u>0</u>	<u>72*</u>	<u>395</u>	<u>98.75</u>
2	Sharman, Zoe	3	3	2	0	0	0	5	0	28*	66	66.00
3	Raaijmakers, Hanneke	6	6	3	0	0	0	9	0	20*	59	19.67
4	Barbetti, Maria	9	9	2	0	0	1	2	0	9	54	7.71
5	White, Anne	6	6	5	0	0	1	3	0	17*	49	49.00
6	Boyd, Jessica	4	4	1	0	0	0	4	1	19	45	15.00
7	Metherall, Amelia	6	6	3	0	0	3	2	0	25*	40	13.33
8	Collins, Ada	7	7	5	0	0	0	3	0	14*	39	19.50
9	Kingdon, Emma	3	3	1	0	0	1	6	0	23	39	19.50
10	Tancred, Molly	2	2	0	0	0	0	3	0	18	33	16.50
11	Boyle, Ciara	1	1	1	0	0	0	1	0	32*	32	NA
12	Coulson, Mandy	4	4	2	0	0	0	1	0	12*	31	15.50
13	Raut, Twinkle	2	2	0	0	0	0	3	0	22	28	14.00
14	Guiney, Johanna	3	3	3	0	0	0	0	0	10*	27	NA
15	Bishop, Grayceson	4	4	1	0	0	2	3	0	18	25	8.33
16	Watson, Alana	5	5	1	0	0	2	2	0	13	21	5.25
17	Grinham, Rachel	1	1	1	0	0	0	2	0	20*	20	NA
18	Hughes-Fortescue, Aphra	2	2	0	0	0	0	3	0	14	20	10.00
19	Lewis, Michele	2	2	2	0	0	0	0	0	8*	13	NA
20	Gray, Rachel	1	1	0	0	0	0	3	0	12	12	12.00
21	Tancred, Jade	1	1	0	0	0	0	2	0	12	12	12.00
22	Stonehouse, Marion	1	1	0	0	0	0	2	0	9	9	9.00
23	SV, Sanjana	2	2	1	0	0	0	1	0	7	9	9.00
24	McDermott, Cressida	2	2	1	0	0	0	0	0	5*	8	8.00
25	Guiney, Sarah	1	1	1	0	0	0	0	0	5*	5	NA
26	Asija, Mrinal	2	2	1	0	0	1	0	0	3*	3	3.00
27	Jones, Dayle	1	1	0	0	0	0	0	0	1	1	1.00
28	Tesch, Anna	1	1	0	0	0	0	0	0	1	1	1.00
29	Caldecott, Eliza	1	1	0	0	0	1	0	0	0	0	0.00
30	Porter, Nicole	0	0	0	0	0	0	0	0	0	0	NA



## **WOMEN'S T20(2) BOWLING PERFORMANCES**

	Player	MAT	0	M	W	R	5Wi	BBI	AVE.	STR.	ECN.
1	Collins, Ada	7	25	0	221	6	0	2\33	36.83	25.00	8.84
<u>2</u>	Watson, Alana	<u>5</u>	<u>14</u>	<u>0</u>	<u>67</u>	<u>4</u>	<u>0</u>	<u>2\23</u>	<u> 16.75</u>	<u>21.00</u>	<u>4.79</u>
3	Bishop, Grayceson	4	8	0	74	3	0	2\10	24.67	16.00	9.25
4	Connelly, Georgina	9	21	0	194	3	0	2\9	64.67	42.00	9.24
5	Guiney, Johanna	3	10	0	70	3	0	2\17	23.33	20.00	7.00
6	SV, Sanjana	2	4	0	15	3	0	2\5	5.00	8.00	3.75
7	Metherall, Amelia	6	20	0	128	2	0	1\22	64.00	60.00	6.40
8	Sharman, Zoe	3	9	0	22	2	0	1\7	11.00	27.00	2.44
9	Boyd, Jessica	4	14	0	86	1	0	1\17	86.00	84.00	6.14
10	Caldecott, Eliza	1	2	0	10	1	0	1\10	10.00	12.00	5.00
11	Coulson, Mandy	4	9	0	68	1	0	1\12	68.00	54.00	7.56
12	Grinham, Rachel	1	2	0	8	1	0	1\8	8.00	12.00	4.00
13	Hughes-Fortescue, Aphra	2	7	0	40	1	0	1\21	40.00	42.00	5.71
14	Kingdon, Emma	3	5	0	39	1	0	1\14	39.00	30.00	7.80
15	Lewis, Michele	2	6	0	32	1	0	1\17	32.00	36.00	5.33
16	Raut, Twinkle	2	4	0	36	1	0	1\15	36.00	24.00	9.00
17	Tancred, Molly	2	4.5	0	66	1	0	1\45	66.00	29.00	13.66
18	Asija, Mrinal	2	5	0	25	0	0	0\11	NA	NA	5.00
19	Gray, Rachel	1	4	0	36	0	0	0\36	NA	NA	9.00
20	Jones, Dayle	1	2	0	14	0	0	0\14	NA	NA	7.00
21	McDermott, Cressida	2	4	0	38	0	0	0\16	NA	NA	9.50
22	Raaijmakers, Hanneke	6	8	0	63	0	0	0\10	NA	NA	7.88
23	Stonehouse, Marion	1	3	0	20	0	0	0\20	NA	NA	6.67
24	Tancred, Jade	1	2.5	0	23	0	0	0\23	NA	NA	8.12
25	White, Anne	6	14	0	87	0	0	0\2	NA	NA	6.21




## **WOMEN'S T20(3) BATTING PERFORMANCES**

	Player	MAT	INN	NO	100s	50s	0s	4s	6s	HS	RUNS	AVE
<u>1</u>	Kingdon, Emma	<u>4</u>	<u>4</u>	<u>3</u>	<u>0</u>	<u>1</u>	<u>0</u>	<u>20</u>	<u>0</u>	<u>55*</u>	<u>152</u>	<u>152.00</u>
2	Coulson, Mandy	8	8	4	0	0	0	1	0	13*	67	16.75
3	Lewis, Michele	5	5	3	0	0	0	2	0	16*	57	28.50
4	Porter, Nicole	2	2	2	0	0	0	4	0	28*	54	NA
5	Boyd, Jessica	1	1	1	0	1	0	9	0	51*	51	NA
6	Raaijmakers, Hanneke	5	5	1	0	0	0	6	0	18	50	12.50
7	Guiney, Johanna	8	8	5	0	0	0	2	0	11*	46	15.33
8	Jones, Dayle	3	3	2	0	0	0	3	0	8*	37	37.00
9	Barbetti, Maria	2	2	2	0	0	0	3	0	21*	31	NA
10	Boyle, Ciara	1	1	1	0	0	0	5	0	30*	30	NA
11	Collins, Ada	2	2	2	0	0	0	0	0	15*	27	NA
12	Guiney, Sarah	3	3	0	0	0	0	3	0	18	24	8.00
13	Metherall, Amelia	1	1	1	0	0	0	2	0	19*	19	NA
14	Bishop, Grayceson	2	2	1	0	0	0	2	0	11*	17	17.00
15	Caldecott, Eliza	1	1	1	0	0	0	2	0	17*	17	NA
16	SV, Sanjana	2	2	2	0	0	0	0	0	12*	13	NA
17	McDermott, Cressida	4	4	1	0	0	0	1	0	5	13	4.33
18	Paquient, Chloe	1	1	0	0	0	0	1	0	10	10	10.00
19	Tesch, Anna	2	2	1	0	0	0	0	0	7*	8	8.00
20	Bhosle, Seema Shivraj	1	1	0	0	0	0	0	0	0	5	5.00
21	Al-Mashari, Shadha	1	1	1	0	0	0	0	0	5*	5	NA
22	White, Anne	1	1	0	0	0	0	1	0	5	5	5.00
23	Srinivasan, Poongothai	1	1	1	0	0	0	0	0	4*	4	NA
24	Fearn, Emma	1	1	1	0	0	0	0	0	4*	4	NA
25	Asija, Mrinal	4	4	0	0	0	1	0	0	2	4	1.00
26	Kumari, Manisha	3	3	2	0	0	1	0	0	3*	3	3.00
27	Hopcraft, Erika	1	1	0	0	0	0	0	0	2	2	2.00
28	Barnsley, Sophie	1	1	1	0	0	0	0	0	0*	0	NA



## **WOMEN'S T20(3) BOWLING PERFORMANCES**

Player	MAT	0	M	W	R	5Wi	BBI	AVE.	STR.	ECN.
Lewis, Michele	5	18	0	109	6	0	3\15	18.17	18.00	6.06
Coulson, Mandy	8	21	0	178	4	0	2\31	44.50	31.50	8.48
<u>SV, Sanjana</u>	<u>2</u>	<u>8</u>	<u>o</u>	<u>31</u>	<u>3</u>	<u>o</u>	<u>3\7</u>	<u>10.33</u>	<u>16.00</u>	<u>3.88</u>
Collins, Ada	2	8	0	43	3	0	2\24	14.33	16.00	5.38
Porter, Nicole	2	8	1	46	3	0	2\12	15.33	16.00	5.75
Guiney, Johanna	8	24	0	141	3	0	1\9	47.00	48.00	5.88
Kingdon, Emma	4	13	1	95	3	0	2\30	31.67	26.00	7.31
Bishop, Grayceson	2	7	0	33	2	0	1\13	16.50	21.00	4.71
Srinivasan, Poongothai	1	2	0	16	1	0	1\16	16.00	12.00	8.00
Hopcraft, Erika	1	2	0	21	1	0	1\21	21.00	12.00	10.50
Metherall, Amelia	1	3	0	22	1	0	1\22	22.00	18.00	7.33
Jones, Dayle	3	6	0	46	1	0	1\13	46.00	36.00	7.67
Kumari, Manisha	3	6	0	39	1	0	1\13	39.00	36.00	6.50
McDermott, Cressida	4	11	0	74	1	0	1\18	74.00	66.00	6.73
Asija, Mrinal	4	12	1	48	1	0	1\22	48.00	72.00	4.00
Fearn, Emma	1	2	0	13	0	0	0\13	NA	NA	6.50
Paquient, Chloe	1	3	1	4	0	0	0\4	NA	NA	1.33
Caldecott, Eliza	1	4	0	15	0	0	0\15	NA	NA	3.75
Barbetti, Maria	2	2	0	13	0	0	0\0	NA	NA	6.50
Bhosle, Seema Shivraj	1	2	0	8	0	0	8/0	NA	NA	4.00
Al-Mashari, Shadha	1	2	0	37	0	0	0\37	NA	NA	18.50
Tesch, Anna	2	4	0	25	0	0	0\11	NA	NA	6.25
Raaijmakers, Hanneke	5	4	0	40	0	0	0\0	NA	NA	10.00
Boyd, Jessica	1	2	0	10	0	0	0\10	NA	NA	5.00
White, Anne	1	2	0	16	0	0	0\16	NA	NA	8.00
Barnsley, Sophie	1	4	0	27	0	0	0\27	NA	NA	6.75
	Lewis, Michele Coulson, Mandy SV, Sanjana Collins, Ada Porter, Nicole Guiney, Johanna Kingdon, Emma Bishop, Grayceson Srinivasan, Poongothai Hopcraft, Erika Metherall, Amelia Jones, Dayle Kumari, Manisha McDermott, Cressida Asija, Mrinal Fearn, Emma Paquient, Chloe Caldecott, Eliza Barbetti, Maria Bhosle, Seema Shivraj Al-Mashari, Shadha Tesch, Anna Raaijmakers, Hanneke Boyd, Jessica White, Anne	Lewis, Michele Coulson, Mandy 8 SV, Sanjana Collins, Ada Porter, Nicole Guiney, Johanna Kingdon, Emma Bishop, Grayceson Srinivasan, Poongothai Hopcraft, Erika Metherall, Amelia Jones, Dayle Kumari, Manisha McDermott, Cressida Asija, Mrinal Fearn, Emma Paquient, Chloe Caldecott, Eliza Barbetti, Maria Bhosle, Seema Shivraj Al-Mashari, Shadha Tesch, Anna Raaijmakers, Hanneke Boyd, Jessica White, Anne	Lewis, Michele       5       18         Coulson, Mandy       8       21         SV, Sanjana       2       8         Collins, Ada       2       8         Porter, Nicole       2       8         Guiney, Johanna       8       24         Kingdon, Emma       4       13         Bishop, Grayceson       2       7         Srinivasan, Poongothai       1       2         Hopcraft, Erika       1       2         Metherall, Amelia       1       3         Jones, Dayle       3       6         Kumari, Manisha       3       6         McDermott, Cressida       4       11         Asija, Mrinal       4       12         Fearn, Emma       1       2         Paquient, Chloe       1       3         Caldecott, Eliza       1       4         Barbetti, Maria       2       2         Bhosle, Seema Shivraj       1       2         Al-Mashari, Shadha       1       2         Tesch, Anna       2       4         Raaijmakers, Hanneke       5       4         Boyd, Jessica       1       2	Lewis, Michele       5       18       0         Coulson, Mandy       8       21       0         SV, Sanjana       2       8       0         Collins, Ada       2       8       0         Porter, Nicole       2       8       1         Guiney, Johanna       8       24       0         Kingdon, Emma       4       13       1         Bishop, Grayceson       2       7       0         Srinivasan, Poongothai       1       2       0         Hopcraft, Erika       1       2       0         Metherall, Amelia       1       3       0         Jones, Dayle       3       6       0         Kumari, Manisha       3       6       0         McDermott, Cressida       4       11       0         Asija, Mrinal       4       12       1         Fearn, Emma       1       2       0         Paquient, Chloe       1       3       1         Caldecott, Eliza       1       4       0         Barbetti, Maria       2       2       0         Bhosle, Seema Shivraj       1       2       0 <tr< td=""><td>Lewis, Michele       5       18       0       109         Coulson, Mandy       8       21       0       178         SV, Sanjana       2       8       0       31         Collins, Ada       2       8       0       43         Porter, Nicole       2       8       1       46         Guiney, Johanna       8       24       0       141         Kingdon, Emma       4       13       1       95         Bishop, Grayceson       2       7       0       33         Srinivasan, Poongothai       1       2       0       16         Hopcraft, Erika       1       2       0       16         Hopcraft, Erika       1       2       0       21         Metherall, Amelia       1       3       0       22         Jones, Dayle       3       6       0       46         Kumari, Manisha       3       6       0       39         McDermott, Cressida       4       11       0       74         Asija, Mrinal       4       12       1       48         Fearn, Emma       1       2       0       13       4</td><td>Lewis, Michele         5         18         0         109         6           Coulson, Mandy         8         21         0         178         4           SV, Sanjana         2         8         0         31         3           Collins, Ada         2         8         0         43         3           Porter, Nicole         2         8         1         46         3           Guiney, Johanna         8         24         0         141         3           Kingdon, Emma         4         13         1         95         3           Bishop, Grayceson         2         7         0         33         2           Srinivasan, Poongothai         1         2         0         16         1           Hopcraft, Erika         1         2         0         16         1           Hopcraft, Erika         1         2         0         21         1           Metherall, Amelia         1         3         6         0         46         1           Kumari, Manisha         3         6         0         46         1           Kumari, Manisha         4         12         1&lt;</td><td>Lewis, Michele         5         18         0         109         6         0           Coulson, Mandy         8         21         0         178         4         0           SV, Sanjana         2         8         0         43         3         0           Collins, Ada         2         8         0         43         3         0           Porter, Nicole         2         8         1         46         3         0           Guiney, Johanna         8         24         0         141         3         0           Kingdon, Emma         1         2         0         16         1         0           Hopcraft, Erika         1         2         0         16         1         0           Metherall, Amelia</td><td>Lewis, Michele         5         18         0         109         6         0         3\15           Coulson, Mandy         8         21         0         178         4         0         2\31           SV, Sanjana         2         8         0         31         3         0         3\7           Collins, Ada         2         8         0         43         3         0         2\24           Porter, Nicole         2         8         1         46         3         0         2\12           Guiney, Johanna         8         24         0         141         3         0         2\12           Guiney, Johanna         8         24         0         141         3         0         2\12           Guiney, Johanna         8         24         0         141         3         0         2\12           Guiney, Johanna         8         24         0         141         3         0         2\12           Guiney, Johanna         8         24         0         141         3         0         2\13           Kingdon, Emma         1         1         2         0         16         1<!--</td--><td>Lewis, Michele         5         18         0         109         6         0         3\15         18.17           Coulson, Mandy         8         21         0         178         4         0         2\31         44.50           SV, Sanjana         2         8         0         31         3         0         3\7         10.33           Collins, Ada         2         8         0         43         3         0         2\24         14.33           Porter, Nicole         2         8         1         46         3         0         2\12         15.33           Guiney, Johanna         8         24         0         141         3         0         2\12         15.33           Guiney, Johanna         8         24         0         141         3         0         2\12         15.33           Guiney, Johanna         8         24         0         141         3         0         2\12         1         0         1\9         47.00           Kingdon, Emma         1         13         1         95         3         0         2\30         31.67           Bishop, Grayceson         2         7<td>Lewis, Michele         5         18         0         109         6         0         3\15         18.17         18.00           Coulson, Mandy         8         21         0         178         4         0         2\31         44.50         31.50           SV, Sanjana         2         8         0         31         3         0         2\24         14.33         16.00           Collins, Ada         2         8         0         43         3         0         2\24         14.33         16.00           Porter, Nicole         2         8         1         46         3         0         2\24         14.33         16.00           Guiney, Johanna         8         24         0         141         3         0         2\24         15.33         16.00           Guiney, Johanna         8         24         0         141         3         0         2\21         14.00         48.00           Kingdon, Emma         4         13         1         95         3         0         2\30         31.67         26.00           Bishop, Grayceson         2         7         0         33         2         0</td></td></td></tr<>	Lewis, Michele       5       18       0       109         Coulson, Mandy       8       21       0       178         SV, Sanjana       2       8       0       31         Collins, Ada       2       8       0       43         Porter, Nicole       2       8       1       46         Guiney, Johanna       8       24       0       141         Kingdon, Emma       4       13       1       95         Bishop, Grayceson       2       7       0       33         Srinivasan, Poongothai       1       2       0       16         Hopcraft, Erika       1       2       0       16         Hopcraft, Erika       1       2       0       21         Metherall, Amelia       1       3       0       22         Jones, Dayle       3       6       0       46         Kumari, Manisha       3       6       0       39         McDermott, Cressida       4       11       0       74         Asija, Mrinal       4       12       1       48         Fearn, Emma       1       2       0       13       4	Lewis, Michele         5         18         0         109         6           Coulson, Mandy         8         21         0         178         4           SV, Sanjana         2         8         0         31         3           Collins, Ada         2         8         0         43         3           Porter, Nicole         2         8         1         46         3           Guiney, Johanna         8         24         0         141         3           Kingdon, Emma         4         13         1         95         3           Bishop, Grayceson         2         7         0         33         2           Srinivasan, Poongothai         1         2         0         16         1           Hopcraft, Erika         1         2         0         16         1           Hopcraft, Erika         1         2         0         21         1           Metherall, Amelia         1         3         6         0         46         1           Kumari, Manisha         3         6         0         46         1           Kumari, Manisha         4         12         1<	Lewis, Michele         5         18         0         109         6         0           Coulson, Mandy         8         21         0         178         4         0           SV, Sanjana         2         8         0         43         3         0           Collins, Ada         2         8         0         43         3         0           Porter, Nicole         2         8         1         46         3         0           Guiney, Johanna         8         24         0         141         3         0           Kingdon, Emma         1         2         0         16         1         0           Hopcraft, Erika         1         2         0         16         1         0           Metherall, Amelia	Lewis, Michele         5         18         0         109         6         0         3\15           Coulson, Mandy         8         21         0         178         4         0         2\31           SV, Sanjana         2         8         0         31         3         0         3\7           Collins, Ada         2         8         0         43         3         0         2\24           Porter, Nicole         2         8         1         46         3         0         2\12           Guiney, Johanna         8         24         0         141         3         0         2\12           Guiney, Johanna         8         24         0         141         3         0         2\12           Guiney, Johanna         8         24         0         141         3         0         2\12           Guiney, Johanna         8         24         0         141         3         0         2\12           Guiney, Johanna         8         24         0         141         3         0         2\13           Kingdon, Emma         1         1         2         0         16         1 </td <td>Lewis, Michele         5         18         0         109         6         0         3\15         18.17           Coulson, Mandy         8         21         0         178         4         0         2\31         44.50           SV, Sanjana         2         8         0         31         3         0         3\7         10.33           Collins, Ada         2         8         0         43         3         0         2\24         14.33           Porter, Nicole         2         8         1         46         3         0         2\12         15.33           Guiney, Johanna         8         24         0         141         3         0         2\12         15.33           Guiney, Johanna         8         24         0         141         3         0         2\12         15.33           Guiney, Johanna         8         24         0         141         3         0         2\12         1         0         1\9         47.00           Kingdon, Emma         1         13         1         95         3         0         2\30         31.67           Bishop, Grayceson         2         7<td>Lewis, Michele         5         18         0         109         6         0         3\15         18.17         18.00           Coulson, Mandy         8         21         0         178         4         0         2\31         44.50         31.50           SV, Sanjana         2         8         0         31         3         0         2\24         14.33         16.00           Collins, Ada         2         8         0         43         3         0         2\24         14.33         16.00           Porter, Nicole         2         8         1         46         3         0         2\24         14.33         16.00           Guiney, Johanna         8         24         0         141         3         0         2\24         15.33         16.00           Guiney, Johanna         8         24         0         141         3         0         2\21         14.00         48.00           Kingdon, Emma         4         13         1         95         3         0         2\30         31.67         26.00           Bishop, Grayceson         2         7         0         33         2         0</td></td>	Lewis, Michele         5         18         0         109         6         0         3\15         18.17           Coulson, Mandy         8         21         0         178         4         0         2\31         44.50           SV, Sanjana         2         8         0         31         3         0         3\7         10.33           Collins, Ada         2         8         0         43         3         0         2\24         14.33           Porter, Nicole         2         8         1         46         3         0         2\12         15.33           Guiney, Johanna         8         24         0         141         3         0         2\12         15.33           Guiney, Johanna         8         24         0         141         3         0         2\12         15.33           Guiney, Johanna         8         24         0         141         3         0         2\12         1         0         1\9         47.00           Kingdon, Emma         1         13         1         95         3         0         2\30         31.67           Bishop, Grayceson         2         7 <td>Lewis, Michele         5         18         0         109         6         0         3\15         18.17         18.00           Coulson, Mandy         8         21         0         178         4         0         2\31         44.50         31.50           SV, Sanjana         2         8         0         31         3         0         2\24         14.33         16.00           Collins, Ada         2         8         0         43         3         0         2\24         14.33         16.00           Porter, Nicole         2         8         1         46         3         0         2\24         14.33         16.00           Guiney, Johanna         8         24         0         141         3         0         2\24         15.33         16.00           Guiney, Johanna         8         24         0         141         3         0         2\21         14.00         48.00           Kingdon, Emma         4         13         1         95         3         0         2\30         31.67         26.00           Bishop, Grayceson         2         7         0         33         2         0</td>	Lewis, Michele         5         18         0         109         6         0         3\15         18.17         18.00           Coulson, Mandy         8         21         0         178         4         0         2\31         44.50         31.50           SV, Sanjana         2         8         0         31         3         0         2\24         14.33         16.00           Collins, Ada         2         8         0         43         3         0         2\24         14.33         16.00           Porter, Nicole         2         8         1         46         3         0         2\24         14.33         16.00           Guiney, Johanna         8         24         0         141         3         0         2\24         15.33         16.00           Guiney, Johanna         8         24         0         141         3         0         2\21         14.00         48.00           Kingdon, Emma         4         13         1         95         3         0         2\30         31.67         26.00           Bishop, Grayceson         2         7         0         33         2         0



## **UNDER 16(1) BATTING PERFORMANCES**

	Player	MAT	INN	NO	100s	50s	0s	HS	RUNS	AVE
<u>1</u>	Bush, Vincent	<u>12</u>	<u>10</u>	<u>2</u>	<u>0</u>	<u>3</u>	<u>0</u>	<u>94</u>	<u>451</u>	<u>56.38</u>
2	Aldridge, Joshua	12	11	6	0	2	0	51	211	42.20
3	Harris, Aiden	12	10	5	0	1	1	50*	170	34.00
4	Pearce, Archie	12	9	1	0	0	0	46	157	19.63
5	Anandaraj, Jaiharish	12	12	4	0	0	0	30	148	18.50
6	Jones, Archie	11	9	1	0	1	1	54*	135	16.88
7	Newing, Henry	12	8	3	0	0	0	40	130	26.00
8	Storrs, William	12	8	4	0	0	1	34	106	26.50
9	McLeod, Jack	12	9	3	0	0	0	34	93	15.50
10	Payne, Baxter	12	8	3	0	0	1	31	90	18.00
11	Ryan, Jay	11	7	1	0	0	0	36*	86	14.33
12	Skate, Theodore	11	9	1	0	0	3	23	61	7.63

## **UNDER 16(1) BOWLING PERFORMANCES**

<u>1</u>	Player <u>Payne, Baxter</u>	MAT <u>12</u>	O <u>39.1</u>	M <u>1</u>	R <u>264</u>	W <u>17</u>	5Wi <u>1</u>	BBI <u>5\19</u>	AVE. <u>15.53</u>	STR. 13.82	ECN. <u>6.74</u>
2	Anandaraj, Jaiharish	12	35	0	199	11	0	4\32	18.09	19.09	5.69
3	Jones, Archie	11	28	2	161	7	0	3\5	23.00	24.00	5.75
4	Bush, Vincent	12	51	2	225	7	0	2\12	32.14	43.71	4.41
5	Aldridge, Joshua	12	31	5	124	6	0	3\30	20.67	31.00	4.00
6	Storrs, William	12	10	1	63	5	0	3\4	12.60	12.00	6.30
7	Newing, Henry	12	29	0	174	5	0	2\16	34.80	34.80	6.00
8	Pearce, Archie	12	19	0	155	4	0	1\11	38.75	28.50	8.16
9	Skate, Theodore	11	38	3	186	3	0	1\5	62.00	76.00	4.89
10	McLeod, Jack	12	8	0	44	2	0	2\11	22.00	24.00	5.50
11	Harris, Aiden	12	11	0	79	1	0	1\22	79.00	66.00	7.18
12	Ryan, Jay	11	35	0	245	1	0	1\11	245.00	210.00	7.00



## **UNDER 16(3) BATTING PERFORMANCES**

	Player	MAT	INN	NO	100s	50s	0s	HS	RUNS	AVE
<u>1</u>	<u>Sinha, Harsh</u>	<u>11</u>	<u>11</u>	<u>7</u>	<u>0</u>	<u>1</u>	<u>1</u>	<u>51*</u>	<u>379</u>	<u>94.75</u>
2	Bhosle, Medhansh	9	9	5	0	2	0	52*	225	56.25
3	Sen, Armaan	11	11	3	0	0	0	24*	137	17.13
4	White, Joseph	9	9	3	0	1	2	55*	109	18.17
5	Wilson, Samuel	11	10	2	0	0	2	27	107	13.38
6	Cooper, Alexander	11	9	4	0	0	1	26*	83	16.60
7	Mornement, Alexander	11	10	6	0	0	1	20	67	16.75
8	Coulson Wiegard, Henry	11	9	1	0	0	0	14	54	6.75
9	Mastos, Thomas	9	6	2	0	0	1	16	27	6.75
10	Raut, Twinkle	11	9	2	0	0	4	9	26	3.71
11	Goss, Dylan	11	5	2	0	0	1	5	10	3.33
12	Wyithe, Tian-Ming	1	0	0	0	0	0	0	0	NA

## **UNDER 16(3) BOWLING PERFORMANCES**

	Player	MAT	0	M	R	W	5Wi	BBI	AVE.	STR.	ECN.
<u>1</u>	Cooper, Alexander	<u>11</u>	<u>39</u>	<u>3</u>	<u>176</u>	<u>10</u>	<u>o</u>	<u>2\11</u>	<u> 17.60</u>	<u>23.40</u>	<u>4.51</u>
2	Sen, Armaan	11	33	1	180	6	0	2\39	30.00	33.00	5.45
3	Coulson Wiegard, Henry	11	20	2	129	5	0	1\11	25.80	24.00	6.45
4	Sinha, Harsh	11	22	1	158	5	0	2\17	31.60	26.40	7.18
5	Mornement, Alexander	11	13	1	117	4	0	2\14	29.25	19.50	9.00
6	White, Joseph	9	19	2	83	3	0	1\6	27.67	38.00	4.37
7	Raut, Twinkle	11	21	1	148	3	0	2\15	49.33	42.00	7.05
8	Goss, Dylan	11	24	3	164	3	0	1\7	54.67	48.00	6.83
9	Bhosle, Medhansh	9	23	2	104	2	0	1\12	52.00	69.00	4.52
10	Mastos, Thomas	9	5	1	46	1	0	1\9	46.00	30.00	9.20
11	Wilson, Samuel	11	10	0	76	1	0	1\14	76.00	60.00	7.60
12	Wyithe, Tian-Ming	1	2	0	15	0	0	0\15	NA	NA	7.50



## **UNDER 14(1) BATTING PERFORMANCES**

	Player	MAT	INN	NO	100s	50s	0s	HS	RUNS	AVE
<u>1</u>	Parsons, Jude	<u>12</u>	<u>13</u>	<u>8</u>	<u>0</u>	<u>2</u>	<u>0</u>	<u>67</u>	<u>355</u>	<u>71.00</u>
2	Paz, Fynn	11	9	5	0	2	0	53*	185	46.25
3	Aldridge, Ben	12	11	6	0	0	0	33*	148	29.60
4	Longo, Rafael	12	11	2	0	1	2	51*	145	16.11
5	Trinchi, Oscar	12	12	3	0	0	4	30*	116	12.89
6	Widmer, Rafferty	12	11	5	0	0	1	25*	79	13.17
7	Bursill, Tex	12	11	2	0	0	2	20	60	6.67
8	Clayton, James	11	8	1	0	0	2	19	38	5.43
9	Woodruff, Thomas	12	7	2	0	0	2	13*	33	6.60
10	Hall, Elliot	10	7	2	0	0	2	6*	21	4.20
11	West, Tristan	6	4	2	0	0	1	6	14	7.00
12	Hughes-Fortescue, Aphra	10	3	1	0	0	1	4*	5	2.50

## **UNDER 14(1) BOWLING PERFORMANCES**

	Player	MAT	0	M	R	W	5Wi	BBI	AVE.	STR.	ECN.
<u>1</u>	Aldridge, Ben	12	48.2	3	174	10	0	3\26	17.40	29.00	3.60
2	Woodruff, Thomas	12	40.2	4	205	9	0	4\17	22.78	26.89	5.08
<u>3</u>	Longo, Rafael	<u>12</u>	<u>21</u>	<u>0</u>	<u>116</u>	<u>7</u>	<u>o</u>	<u>4\15</u>	<u>16.57</u>	<u> 18.00</u>	<u>5.52</u>
4	Paz, Fynn	11	36	1	198	6	0	2\13	33.00	36.00	5.50
5	Widmer, Rafferty	12	37	1	205	5	0	1\3	41.00	44.40	5.54
6	Parsons, Jude	12	35.1	3	211	5	0	2\6	42.20	42.20	6.00
7	Bursill, Tex	12	22	0	161	3	0	1\7	53.67	44.00	7.32
8	Hughes-Fortescue, Aphra	10	15	0	105	2	0	1\11	52.50	45.00	7.00
9	Hall, Elliot	10	7	0	32	1	0	1\7	32.00	42.00	4.57
10	West, Tristan	6	4	0	41	1	0	1\23	41.00	24.00	10.25
11	Clayton, James	11	8	0	73	1	0	1\7	73.00	48.00	9.13



## **UNDER 14(4) BATTING PERFORMANCES**

	Player	MAT	INN	NO	100s	50s	0s	HS	RUNS	AVE
<u>1</u>	Gorman-Jacobs, Gabriel	<u>11</u>	<u>11</u>	<u>6</u>	<u>o</u>	<u>o</u>	<u>1</u>	<u>33*</u>	<u> 198</u>	<u>39.60</u>
2	Pandey, Siddharth	11	12	2	0	0	1	30*	140	14.00
3	Cope, Hamish	10	11	5	0	0	1	21	128	21.33
4	Simmonds, Max	10	11	5	0	0	0	16	89	14.83
5	Vaughan, Orlando	11	11	4	0	0	2	20*	80	11.43
6	Marsicovetere, William	11	11	2	0	0	0	17	49	5.44
7	Ruthuparnan HariPriya, Avyesh	10	10	3	0	0	1	8	41	5.86
8	Mastrantuono Gimenez, Diego	10	11	4	0	0	3	14	40	5.71
9	Byron, Cormac	11	12	4	0	0	5	8*	24	3.00
10	Boorisetty, Saket	11	13	3	0	0	6	6	23	2.30
11	Yawalkar, Avanish	9	8	7	0	0	0	4*	10	10.00
12	Arya, Ashmit	8	8	2	0	0	4	5*	8	1.33

## **UNDER 14(4) BOWLING PERFORMANCES**

	Player	MAT	0	M	R	W	5Wi	BBI	AVE.	STR.	ECN.
<u>1</u>	Cope, Hamish	<u>10</u>	<u>38</u>	<u>3</u>	<u>128</u>	<u>9</u>	<u>o</u>	<u>3\25</u>	<u>14.22</u>	<u>25.33</u>	<u>3.37</u>
2	Gorman-Jacobs, Gabriel	11	30.4	3	173	6	0	3\27	28.83	30.67	5.64
3	Boorisetty, Saket	11	27	1	220	6	0	2\6	36.67	27.00	8.15
4	Marsicovetere, William	11	24	0	168	5	0	1\7	33.60	28.80	7.00
5	Pandey, Siddharth	11	32	1	181	3	0	1\12	60.33	64.00	5.66
6	Byron, Cormac	11	29.5	1	215	3	0	1\5	71.67	59.67	7.21
7	Mastrantuono Gimenez, Diego	10	19	0	118	2	0	1\23	59.00	57.00	6.21
8	Arya, Ashmit	8	13	0	122	2	0	1\3	61.00	39.00	9.38
9	Vaughan, Orlando	11	30	1	162	2	0	2\24	81.00	90.00	5.40
10	Simmonds, Max	10	2	0	10	1	0	1\4	10.00	12.00	5.00
11	Yawalkar, Avanish	9	12	0	82	1	0	1\9	82.00	72.00	6.83
12	Ruthuparnan HariPriya, Avyesh	10	26	0	168	0	0	0\4	NA	NA	6.46



# **UNDER 14A BATTING PERFORMANCES**

	Player	MAT	INN	NO	100s	50s	0s	HS	RUNS	AVE
<u>1</u>	Parsons, Jude	<u>12</u>	<u>11</u>	<u>4</u>	<u>0</u>	<u>2</u>	<u>o</u>	<u>51*</u>	<u>272</u>	<u>38.86</u>
2	Aldridge, Ben	12	11	5	0	0	1	46*	227	37.83
3	Wilson, Samuel	12	11	2	0	0	1	31*	132	14.67
4	Longo, Rafael	12	11	2	0	0	1	30*	116	12.89
5	Clayton, James	10	8	2	0	0	1	33	105	17.50
6	Mornement, Alexander	12	10	3	0	0	1	35	103	14.71
7	Paz, Fynn	12	11	5	0	0	1	26*	80	13.33
8	Widmer, Rafferty	12	10	3	0	0	1	21	78	11.14
9	West, Tristan	9	8	0	0	0	1	16	50	6.25
10	Anandaraj, Srihari	12	8	1	0	0	3	18	40	5.71
11	Trinchi, Oscar	4	3	0	0	0	0	27	36	12.00
12	Pandey, Siddharth	12	10	0	0	0	4	9	32	3.20
13	Woodruff, Thomas	8	5	3	0	0	0	13*	27	13.50
14	Bursill, Tex	1	1	0	0	0	0	22	22	22.00

# **UNDER 14A BOWLING PERFORMANCES**

	Player	MAT	0	M	R	W	5Wi	BBI	AVE.	STR.	ECN.
<u>1</u>	<u>Aldridge, Ben</u>	<u>12</u>	<u>54</u>	<u>5</u>	<u>169</u>	<u>15</u>	<u>0</u>	<u>3\13</u>	<u>11.27</u>	<u>21.60</u>	<u>3.13</u>
2	Widmer, Rafferty	12	46	1	193	12	0	4\30	16.08	23.00	4.20
<u>3</u>	Paz, Fynn	12	46	2	225	12	0	3\10	18.75	23.00	4.89
4	Mornement, Alexander	12	29.4	2	123	9	0	2\5	13.67	19.78	4.15
5	Longo, Rafael	12	29	0	168	8	0	2\20	21.00	21.75	5.79
6	Parsons, Jude	12	51	4	168	6	0	2\18	28.00	51.00	3.29
7	Woodruff, Thomas	8	23	0	104	4	0	1\4	26.00	34.50	4.52
8	Pandey, Siddharth	12	15.2	0	115	4	0	2\17	28.75	23.00	7.50
9	Clayton, James	10	7	0	37	3	0	2\18	12.33	14.00	5.29
10	West, Tristan	9	7	0	56	1	0	1\12	56.00	42.00	8.00
11	Bursill, Tex	1	1	0	5	0	0	0\5	NA	NA	5.00
12	Wilson, Samuel	12	9	0	37	0	0	0/3	NA	NA	4.11
13	Anandaraj, Srihari	12	17.4	1	115	0	0	0\3	NA	NA	6.51
14	Trinchi, Oscar	4	1	0	13	0	0	0\13	NA	NA	13.00



# **UNDER 14 GIRLS BATTING PERFORMANCES**

	Player	MAT	INN	NO	100s	50s	0s	HS	RUNS
<u>1</u>	Crouch, Edith	<u>13</u>	<u>9</u>	<u>9</u>	<u>o</u>	<u>o</u>	<u>o</u>	<u>23</u>	<u>130</u>
2	Fredrickson, Daisy	12	8	8	0	0	0	19	117
3	Sharma, Vaari	13	10	10	0	0	0	15	70
4	SOBHAN, SAMARA	13	9	9	0	0	0	10	66
5	Anderson, Bianca	12	9	9	0	0	0	12	50
6	Thomson, Ella	13	8	8	0	0	0	17	48
7	Bhushan, Ana	11	8	8	0	0	0	12	41
8	Marshall, Indira	12	7	7	0	0	0	5	18
9	Peucker, Jessica	11	6	6	0	0	0	4	13
10	Caramelo, Imarni	6	2	2	0	0	0	4	4
11	Bazaz, Aarna	6	2	2	0	0	0	0	0

# **UNDER 14 GIRLS BOWLING PERFORMANCES**

	Player	MAT	0	M	R	W	5Wi	BBI	AVE.	STR.	ECN.
1	Crouch, Edith	13	29	0	150	10	0	3\13	15.00	17.40	5.17
<u>2</u>	Fredrickson, Daisy	<u>12</u>	<u> 20</u>	<u>0</u>	<u>102</u>	<u>7</u>	<u>o</u>	<u>2\17</u>	<u>14.57</u>	<u> 17.14</u>	<u>5.10</u>
<u>3</u>	Peucker, Jessica	11	15	1	97	6	0	2\15	16.17	15.00	6.47
4	Sharma, Vaari	13	27	0	140	5	0	2\20	28.00	32.40	5.19
5	Anderson, Bianca	12	21	0	105	2	0	1\12	52.50	63.00	5.00
6	SOBHAN, SAMARA	13	23	0	150	2	0	1\13	75.00	69.00	6.52
7	Marshall, Indira	12	10	0	75	1	0	1\11	75.00	60.00	7.50
8	Bhushan, Ana	11	19	0	134	1	0	1\14	134.00	114.00	7.05
9	Bazaz, Aarna	6	3	0	19	0	0	8/0	NA	NA	6.33
10	Thomson, Ella	13	10	0	52	0	0	0\3	NA	NA	5.20
11	Caramelo, Imarni	6	3	0	17	0	0	0\6	NA	NA	5.67



# **UNDER 12(2) BATTING PERFORMANCES**

	Player	MAT	INN	NO	100s	50s	0s	HS	RUNS	AVE
<u>1</u>	Lugg, Theodore	<u>14</u>	<u>13</u>	<u>7</u>	<u>0</u>	<u>0</u>	<u>o</u>	<u>32*</u>	<u>174</u>	<u> 29.00</u>
2	Williams, Spencer	15	15	5	0	0	2	28*	131	13.10
3	Topliss, Zachary	15	15	6	0	0	2	16*	62	6.89
4	Walkom, Oliver	15	15	5	0	0	2	14*	60	6.00
5	Biswas, Manthan	15	15	6	0	0	5	18	48	5.33
6	Wilson, Atticus	15	15	4	0	0	5	6	38	3.45
7	Wiesel, Adam	15	15	4	0	0	4	7*	23	2.09
8	Popp, Samuel	15	14	1	0	0	9	9*	21	1.62
9	Ajithkumar, Aarav	10	8	1	0	0	4	7*	14	2.00
10	Howell, Tommy	3	3	2	0	0	1	3*	3	3.00
11	daley, sam	3	3	1	0	0	2	0*	0	0.00
12	Dover Fallon, Thomas	3	3	1	0	0	2	0*	0	0.00

# **UNDER 12(2) BOWLING PERFORMANCES**

	Player	MAT	0	M	R	W	5Wi	BBI	AVE.	STR.	ECN.
<u>1</u>	Biswas, Manthan	<u>15</u>	<u>31</u>	<u>0</u>	<u>154</u>	<u>10</u>	<u>0</u>	<u>3\11</u>	<u>15.40</u>	<u> 18.60</u>	<u>4.97</u>
2	Williams, Spencer	15	36.3	0	188	7	0	2\18	26.86	31.29	5.15
3	Topliss, Zachary	15	33	2	195	6	0	1\1	32.50	33.00	5.91
4	Ajithkumar, Aarav	10	20	0	141	5	0	2\11	28.20	24.00	7.05
5	Wiesel, Adam	15	30	0	179	5	0	2\11	35.80	36.00	5.97
6	Wilson, Atticus	15	33	0	223	4	0	1\9	55.75	49.50	6.76
7	Lugg, Theodore	14	28	1	134	2	0	1\12	67.00	84.00	4.79
8	Walkom, Oliver	15	34	1	167	2	0	1\3	83.50	102.00	4.91
9	Popp, Samuel	15	30	0	187	2	0	1\11	93.50	90.00	6.23
10	Howell, Tommy	3	6	0	35	1	0	1\10	35.00	36.00	5.83
11	Dover Fallon, Thomas	3	6	0	38	1	0	1\12	38.00	36.00	6.33
12	daley, sam	3	6	1	39	0	0	0\2	NA	NA	6.50



# **UNDER 12(4) BATTING PERFORMANCES**

	Player	MAT	INN	NO	100s	50s	0s	HS	RUNS	AVE
<u>1</u>	West, Max	<u>15</u>	<u>15</u>	<u>10</u>	<u>0</u>	<u>o</u>	<u>0</u>	<u>46*</u>	<u>236</u>	<u>47.20</u>
2	Martin, Daniel	14	14	4	0	0	1	24*	120	12.00
3	Clifford, Huon	14	14	10	0	0	2	27*	103	25.75
4	Eckersley, Aurelian	13	13	6	0	0	1	17*	76	10.86
5	Jameson, David	12	12	4	0	0	1	12*	60	7.50
6	Kasaraneni, Karthik	12	12	6	0	0	3	10*	57	9.50
7	Goss, Daniel	12	12	3	0	0	2	13	48	5.33
8	Svarc, Hunter	10	10	5	0	0	1	18	42	8.40
9	Sturrock, Alexander	11	11	4	0	0	3	11	28	4.00
10	Boorisetty, Satvik	14	14	3	0	0	5	8*	24	2.18
11	Winters, Robert	11	10	3	0	0	1	4	18	2.57

# **UNDER 12(4) BOWLING PERFORMANCES**

	Player	MAT	0	M	R	W	5Wi	BBI	AVE.	STR.	ECN.
1	Martin, Daniel	14	31	2	115	8	0	2\5	14.38	23.25	3.71
<u>2</u>	Kasaraneni, Karthik	<u>12</u>	<u>25</u>	<u>2</u>	<u>85</u>	<u>6</u>	<u>0</u>	<u>3\4</u>	<u>14.17</u>	<u>25.00</u>	<u>3.40</u>
3	Sturrock, Alexander	11	23	1	102	5	0	2\3	20.40	27.60	4.43
4	West, Max	15	35	4	129	5	0	2\20	25.80	42.00	3.69
5	Boorisetty, Satvik	14	28	0	134	5	0	1\2	26.80	33.60	4.79
6	Goss, Daniel	12	25	1	151	3	0	1\9	50.33	50.00	6.04
7	Jameson, David	12	25	2	112	2	0	1\3	56.00	75.00	4.48
8	Winters, Robert	11	19	0	115	2	0	1\2	57.50	57.00	6.05
9	Eckersley, Aurelian	13	28	2	92	1	0	1\12	92.00	168.00	3.29
10	Svarc, Hunter	10	20	1	109	1	0	1\13	109.00	120.00	5.45
11	Clifford, Huon	14	33	1	114	1	0	1\13	114.00	198.00	3.45



# **UNDER 12 GIRLS BATTING PERFORMANCES**

	Player	MAT	INN	NO	100s	50s	0s	HS	RUNS
<u>1</u>	Smith, Ella	<u>14</u>	<u>11</u>	<u>11</u>	<u>0</u>	<u>o</u>	<u>0</u>	<u>24*</u>	<u>144</u>
2	Kellaway, Edie	14	11	10	0	0	0	23*	128
3	Stanley, Grace	13	11	11	0	0	0	38*	128
4	Campbell, Beatrice	14	11	10	0	0	0	9*	37
5	Bestha Ramesh Kavitha, Niveditha	10	8	8	0	0	0	13*	36
6	Peucker, Elenor	13	10	8	0	0	0	11*	30
7	Topliss, Sophie	13	11	8	0	0	0	9*	28
8	Malone, Lillian	12	10	10	0	0	0	9*	22

# **UNDER 12 GIRLS BOWLING PERFORMANCES**

	Player	MAT	0	M	R	W	5Wi	BBI	AVE.	STR.	ECN.
1	Smith, Ella	14	34	3	129	13	0	4\5	9.92	15.69	3.79
<u>2</u>	<u>Kellaway, Edie</u>	<u>14</u>	<u>38</u>	<u>3</u>	<u>135</u>	<u>13</u>	<u>0</u>	<u>4\13</u>	<u> 10.38</u>	<u> 17.54</u>	<u>3.55</u>
3	Malone, Lillian	12	25	2	101	9	0	3\11	11.22	16.67	4.04
4	Stanley, Grace	13	30	1	113	8	0	2\13	14.13	22.50	3.77
5	Campbell, Beatrice	14	32	0	143	8	0	3\16	17.88	24.00	4.47
6	Topliss, Sophie	13	32	0	158	7	0	2\12	22.57	27.43	4.94
7	Peucker, Elenor	13	20	0	93	5	0	2\7	18.60	24.00	4.65
8	Bestha Ramesh Kavitha, Niveditha	10	22	0	115	2	0	1\7	57.50	66.00	5.23



# The UNDER 10's



The under 10 Gold team.



The under 10 Blue team.



The under 10 Owls team.

## CRITERIA USED FOR BATTING AND BOWLING TROPHIES

#### **SENIOR MEN BATTING - MINIMUM QUALIFICATIONS**

- 1. A Batter must score over 200 runs in that Eleven.
- 2. A Batter must have a minimum of 5 innings in that Eleven.

If no player achieves the 200 run target, then the trophy goes to the player with the next highest number of runs as long as qualification 2 is also met. If two players achieve the same number of runs and both have had at least 5 innings it will be decided on averages of those players.

#### **SENIOR MEN BOWLING - MINIMUM QUALIFICATIONS**

- 1. A Bowler must achieve 15 wickets in that Eleven
- 2. A Bowler must have bowled a minimum of 80 overs in that Eleven in two day comps, or 45 overs in one day comps.

If a bowler achieves both the above criteria above then he will qualify for the award. If two or more bowlers achieve 15 wickets and the minimum number of overs it will then be determined on averages.

If no bowler achieves 15 wickets then it goes to the bowler with the next highest number of wickets providing he has bowled more than the minimum required overs in that eleven. If two or more bowlers have the same number of wickets and bowled the minimum number of overs then it will be decided on averages.

If no bowler achieves the second criterion, this figure is reduced in blocks of ten until at least one player has qualified in that Eleven.

#### WOMEN AND JUNIOR BATTING AND BOWLING

The Women's T20 and junior batting award for each grade is received by the player that has the best batting average out of the top three run scorers for the grade. The Women's T20 and junior batting award for each grade is received by the player that has the best bowling average out of the top three wicket takers for the grade.

### TOP JUNIOR WICKET TAKERS WITH 7 OR MORE WICKETS

	Dlover	MAT	0	М	В	w	5Wi	вві	A\/E	CTD	ECN
4	Player	WA 1 24	<b>O</b> 102.2		R		0		<b>AVE.</b> 13.72	<b>STR.</b> 24.56	ECN.
1	Aldridge, Ben	23	82	8 3	343	25	0	3\13			3.35 5.16
2 3	Paz, Fynn	23 12	o∠ 39.1	ა 1	423 264	18 17	1	3\10 5\19	23.50 15.53	27.33 13.82	6.74
3 4	Payne, Baxter	24	83	2	398	17	0	4\30	23.41	29.29	4.80
4 5	Widmer, Rafferty		50			17	0	4\30 4\15	23.41 18.93	29.29	
	Longo, Rafael	24 14	34	0	284 129	13	0	4\15 4\5	9.92	20.00 15.69	5.68 3.79
6 7	Smith, Ella			3 3		13	-				
-	Kellaway, Edie	14	38		135		0	4\13	10.38	17.54	3.55
8	Mornement, Alexander	23	42.4	3	240	13	0	2\14	18.46	19.69	5.62
9	Woodruff, Thomas	20	63.2	4	309	13	0	4\17 4\22	23.77	29.23	4.88
10	Anandaraj, Jaiharish	12	35	0	199	11	0	4\32	18.09	19.09	5.69
11	Parsons, Jude	24	86.1	7	379	11	0	2\18	34.45	47.00	4.40
12	Crouch, Edith	13	29	0	150	10	0	3\13	15.00	17.40	5.17
13	Biswas, Manthan	15	31	0	154	10	0	3\11	15.40	18.60	4.97
14	Cooper, Alexander	11	39	3	176	10	0	2\11	17.60	23.40	4.51
15	Malone, Lillian	12	25	2	101	9	0	3\11	11.22	16.67	4.04
16	Cope, Hamish	10	38	3	128	9	0	3\25	14.22	25.33	3.37
17	Stanley, Grace	13	30	1	113	8	0	2\13	14.13	22.50	3.77
18	Martin, Daniel	14	31	2	115	8	0	2\5	14.38	23.25	3.71
19	Campbell, Beatrice	14	32	0	143	8	0	3\16	17.88	24.00	4.47
20	Fredrickson, Daisy	12	20	0	102	7	0	2\17	14.57	17.14	5.10
21	Topliss, Sophie	13	32	0	158	7	0	2\12	22.57	27.43	4.94
22	Jones, Archie	11	28	2	161	7	0	3\5	23.00	24.00	5.75
23	Williams, Spencer	15	36.2	0	188	7	0	2\18	26.86	31.14	5.17
24	Bush, Vincent	12	51	2	225	7	0	2\12	32.14	43.71	4.41
25	Pandey, Siddharth	23	47.3	1	296	7	0	2\17	42.29	40.71	6.23
26	Kasaraneni, Karthik	12	25	2	85	6	0	3\4	14.17	25.00	3.40

### **TOP JUNIOR BOWLING PERFORMANCES**

	Player	0	M	R	W	ELEVEN	ROUND	INNS	OPPONENT
1	Payne, Baxter	7	1	19	5	Under 16(1)	10	1	East Keilor

## **TOP JUNIOR RUN SCORERS EXCEEDING 70 RUNS**

	Player	MAT	INN	NO	100s	50s	0s	HS	RUNS	AVE
1	Parsons, Jude	24	24	12	0	4	0	67	627	52.25
2	Bush, Vincent	12	10	2	0	3	0	94	451	56.38
3	Sinha, Harsh	11	11	7	0	1	1	51*	379	94.75
4	Aldridge, Ben	24	22	11	0	0	1	46*	375	34.09
5	Paz, Fynn	23	20	10	0	2	1	53*	265	26.50
6	Longo, Rafael	24	22	4	0	1	3	51*	261	14.50
7	Wilson, Samuel	23	21	4	0	0	3	31*	239	14.06
8	West, Max	15	15	10	0	0	0	46*	236	47.20
9	Bhosle, Medhansh	9	9	5	0	2	0	52*	225	56.25
10	Aldridge, Joshua	12	11	6	0	2	0	51	211	42.20
11	Gorman-Jacobs, Gabriel	11	11	6	0	0	1	33*	198	39.60
12	Lugg, Theodore	14	13	7	0	0	0	32*	174	29.00
13	Pandey, Siddharth	23	22	2	0	0	5	30*	172	8.60
14	Harris, Aiden	12	10	5	0	1	1	50*	170	34.00
15	Mornement, Alexander	23	20	9	0	0	2	35	170	15.45
16	Pearce, Archie	12	9	1	0	0	0	46	157	19.62
17	Widmer, Rafferty	24	21	8	0	0	2	25*	157	12.08
18	Trinchi, Oscar	16	15	3	0	0	4	30*	152	12.67
19	Anandaraj, Jaiharish	12	12	4	0	0	0	3	148	18.50
20	Smith, Ella	14	11	11	0	0	0	24*	144	NA
21	Clayton, James	21	16	3	0	0	3	33	143	11.00
22	Sen, Armaan	11	11	3	0	0	0	24*	137	17.12
23	Jones, Archie	11	9	1	0	1	1	54*	135	16.88
24	Williams, Spencer	15	15	5	0	0	2	28*	131	13.10
25	Crouch, Edith	13	9	9	0	0	0	23	130	NA
26	Newing, Henry	12	8	3	0	0	0	4	130	26.00
27	Kellaway, Edie	14	11	10	0	0	0	23*	128	NA
28	Stanley, Grace	13	11	11	0	0	0	38*	128	NA
29	Cope, Hamish	10	11	5	0	0	1	21	128	21.33
30	Martin, Daniel	14	14	4	0	0	1	24*	120	12.00
31	Fredrickson, Daisy	12	8	8	0	0	0	19	117	NA
32	White, Joseph	9	9	3	0	1	2	55*	109	18.17
33	Storrs, William	12	8	4	0	0	1	34	106	26.50
34	Clifford, Huon	14	14	10	0	0	2	27*	103	25.75
35	McLeod, Jack	12	9	3	0	0	0	34	93	15.50
36	Payne, Baxter	12	8	3	0	0	1	31	90	18.00
37	Simmonds, Max	10	11	5	0	0	0	16	89	14.83
38	Ryan, Jay	11	7	1	0	0	0	36*	86	14.33
39	Cooper, Alexander	11	9	4	0	0	1	26*	83	16.60
40	Bursill, Tex	13	12	2	0	0	2	22	82	8.20
41	Vaughan, Orlando	11	11	4	0	0	2	20*	80	11.43
42	Eckersley, Aurelian	13	13	6	0	0	1	17*	76 70	10.86
43	Sharma, Vaari	13	10	10	0	0	0	15	70	NA

## **TOP JUNIOR BATTING PERFORMANCES**

	SCORE	PLAYER	ELEVEN	ROUND	INNS	OPPONENT
1	94	Bush, Vincent	Under 16(1)	10	1	East Keilor
2	67	Parsons, Jude	Under 14(1)	SF	1	Essendon Black
3	55*	White, Joeseph	Under 16(3)	11	1	Taylors Lakes
4	54*	Jones, Archie	Under 16(1)	6	1	Burnside Springs
5	53*	Paz, Fynn	Under 14(1)	7	1	Craigieburn
7	52*	Bush, Vincent	Under 16(1)	4	1	Strathmore
8	52*	Bhosle, Medhansh	Under 16(3)	3	1	Preston Druids
9	51*	Parsons, Jude	Under 14A	3	1	Westmeadows
10	51*	Parsons, Jude	Under 14(1)	5	1	Westmeadows Gold
11	51*	Longo, Raf	Under 14(1)	7	1	Craigieburn
12	51*	Sinha, Harsh	Under 16(3)	4	1	St Bernards
13	51	Aldridge, Joshua	Under 16(1)	SF	1	Brunswick Whites
14	50*	Parsons, Jude	Under 14A	10	1	Darebin Chargers Green
15	50*	Paz, Fynn	Under 14(1)	10	1	Craigieburn
16	50*	Bush, Vincent	Under 16(1)	11	1	Aberfeldie
17	50*	Aldridge, Joshua	Under 16(1)	9	1	Brunswick Whites
18	50*	Harris, Aiden	Under 16(1)	3	1	Airport West St Christophers
19	50*	Bhosle, Medhansh	Under 16(3)	2	1	St Albans

## **TOP SENIOR BOWLING PERFORMANCES**

	Player	0	M	R	W	<b>ELEVEN</b>	ROUND	INNS	OPPONENT
1	Jack Giacomo	9	1	20	6	Fourth	17	1	Footscray United
2	Irfam Azam	4	1	18	5	Second	16	1	Melbourne City
3	Xavier Murphy	8	1	19	5*	Fifth	4	1	Sacred Heart
4	Farhan Ulhaq	9	1	20	5	Fifth	6	1	Emerald Hill
5	Arvind Bazaz	5.5	0	26	5	Second	3	1	Flemington
6	Jack Giacomo	9	1	35	5	Second	15	1	Melbourne Falcons
7	Paul Le Sueur	9	1	35	5	Seventh	12	1	Sacred Heart
8	Sanjeev Sinha	8	-	36	5	Fifth	5	1	South Yarra
9	Tarun Talwar	9	0	39	5	Fourth	13	1	Brunswick
10	Michael Stringer	9	1	43	5	Second	13	1	Melbourne City
11	Eamon Pizzey	7	-	48	5	Third	8	1	Royal Park Reds
12	Ashwin Kumar Gopalan	9	1	57	5	Fourth	20	1	Moonee Valley
	* includes hat-trick								

## **TOP SENIOR WICKET TAKERS EXCEEDING 7 WICKETS**

	Player	MAT	0	M	R	W	5Wi	BBI	AVE.	STR.	ECN.
1	Ulhaq, Farhan	21	151.5	20	596	38	1	5\20	15.68	23.97	3.93
2	Phillips, Andrew	19	144.2	21	485	35	0	4\13	13.86	24.74	3.36
3	White, Joseph	22	136	15	620	35	0	4\19	17.71	23.31	4.56
4	Murphy, Xavier	29	157.3	13	677	35	1	5\19	19.34	27.00	4.30
5	Sinha, Sanjeev	21	140.1	27	494	34	1	5\36	14.53	24.74	3.52
6	Skate, Andrew	21	134	17	513	33	0	3\9	15.55	24.36	3.83
7	Giacomo, Jack	18	110.5	14	428	31	2	6\20	13.81	21.45	3.86
8	Ryan, Mark	20	138	21	492	29	0	4\22	16.97	28.55	3.57
9	Eicher, Simon	20	112.4	18	472	28	0	3\16	16.86	24.14	4.19
10	Bazaz, Arvind	16	97.2	10	421	26	1	5\26	16.19	22.46	4.33
11	Avraam, Alexander	18	118.1	18	466	26	0	4\35	17.92	27.27	3.94
12	Van Beek, Tony	21	106	9	530	25	0	3\20	21.20	25.44	5.00
13	Bush, Vincent	28	127.2	9	628	24	0	4\32	26.17	31.83	4.93
14	Gopalan, Ashwin Kumar	21	145	16	693	24	1	5\57	28.88	36.25	4.78
15	Bagi, Vinod	18	122.5	11	574	22	0	4\23	26.09	33.50	4.67
16	Le Sueur, Paul	16	99	7	500	21	1	5\35	23.81	28.29	5.05
17	Raza, Hasan	29	136.2	4	792	21	0	3\30	37.71	38.95	5.81
18	Talwar, Tarun	25	73.3	2	428	20	1	5\39	21.40	22.05	5.82
19	Stringer, Michael	14	108	11	450	19	1	5\43	23.68	34.11	4.17
20	Aldridge, Joshua	15	105.4	7	512	19	0	4\10	26.95	33.37	4.85
21	Godbole, Siddhant	12	79.5	6	350	18	0	4\19	19.44	26.61	4.38
22	Pizzey, Eamon	17	85.3	8	402	17	1	5\48	23.65	30.18	4.70
23	Paevere, Ari	16	103.4	8	486	17	0	4\37	28.59	36.59	4.69
24	Jumpertz, Daniel	16	120.5	18	383	16	0	3\15	23.94	45.31	3.17
25	D SILVA, KAVIRATHNA	14	85	5	375	15	0	3\21	25.00	34.00	4.41
26	Murphy, Jack	19	56.1	5	261	14	0	3\4	18.64	24.07	4.65
27	Aldridge, Ben	14	80	9	310	14	0	3\20	22.14	34.29	3.88
28	Tiwari, Divyank	18	79.1	6	382	14	0	3\43	27.29	33.93	4.83
29	Nadeem, Mohammad Ilyas	15	47.4	3	199	13	0	3\12	15.31	22.00	4.17
30	Newing, Henry	12	54.2	2	266	13	0	2\14	20.46	25.08	4.90
31	Khan, Muneeb	12	59	11	235	12	0	4\34	19.58	29.50	3.98
32	Raut, Twinkle	14	42	2	237	12	0	2\13	19.75	21.00	5.64
33	Parsons, Jude	13	70	5	278	12	0	3\24	23.17	35.00	3.97
34	Hopcraft, Lachlan	18	55	0	311	12	0	3\20	25.92	27.50	5.65
35	Campbell, Ewan	13	50	0	335	12	0	4\20	27.92	25.00	6.70
36	Azam, Irfam	8	42.5	5	273	11	1	5\18	24.82	23.36	6.37
37	D'Alessandro, John	17	61.2	5	352	11	0	3\25	32.00	33.45	5.74
38	Hassan, Syed Sabah	12	73.5	4	389	11	0	3\24	35.36	40.27	5.27
39	Rizvi, Syed Shabber Abbas	5	26	8	81	10	0	4\20	8.10	15.60	3.12
40	Tyagi, Ayush	14	83	5	375	10	0	3\21	37.50	49.80	4.52
41	SV, Sanjana	7	22	0	110	9	0	3\7	12.22	14.67	5.00
42	Collins, Ada	9	33	0	264	9	0	2\24	29.33	22.00	8.00
43	Wilson, Samuel	9	25.2	1	175	8	0	4\19	21.88	19.00	6.91
44	Cooper, Alexander	12	43	2	231	8	0	2\28	28.88	32.25	5.37
45	Demelis, Nick	15	49.3	5	239	8	0	2\13	29.88	37.12	4.83
46	Arora, Gaurav	17	55.2	2	239	8	0	3\25	29.88	41.50	4.32
47	Raut, Honey	15	52	4	241	8	0	2\37	30.12	39.00	4.63
48	Jones, Archie	13	70.2	8	301	8	0	2\12	37.62	52.75	4.28

## TOP SENIOR BATTING PERFORMANCES

	SCORE	PLAYER	ELEVEN	ROUND	INNS	OPPONENT
1	127	Daniel Shepherd	Third	15	1	Indigos 3
2	124*	Vincent Bush	Fourth	15	1	Sunrise
3	108	Jack Giacomo	Fourth	19	1	Sunrise
4	107	Vincent Bush	Fourth	11	1	Footscray United
5	105	Mukund Sivakumar	First	3	1	Royal Park Reds 1
6	105*	Siddhant Godbole	First	7	1	National 1
7	101*	Matthew Perkins	Seventh	13	1	Williamstown Colts 4
8	100*	Angus Ross	Second	17	1	Parkville District 2
9	100	Medhansh Bhosle	Third	4	1	Brunswick 5
10	100*	Rik Brown	Seventh	12	1	Sacred Heart 3
11	99	santosh kumar Dommety	Second	7	1	Sacred Heart 1
12	94	Rod Aldridge	Sixth	7	1	Moonee Valley 4
13	92	Maz Stonehouse	WT20(1)	4	1	Brunswick
14	90*	Steve Valenti	Eighth	11	1	Parkville District 4
15	88	Jack Perkins	Fourth	15	1	Sunrise
16	85	Derek Dewey	Fifth	6	1	Emerald Hill 3
17	85	Maz Stonehouse	WT20(1)	13	1	Gellibrand
18 19	84 83	Jack Perkins Asheet Tak	Fourth Second	7 18	1 1	Moonee Valley 3
20	81*	John Pearce	Fifth	3	1	Burnley CYMS 1 Reds 2
21	81	Mukund Sivakumar	First	3 15	1	Flemington Colts 1
22	80	Siddhant Godbole	First	13	1	Williamstown Colts 1
23	77	Angus Ross	Second	13	1	Melbourne City 1
24	76*	Jack Perkins	Second	15	1	Melbourne Falcons 1
25	74*	Vincent Bush	Fourth	7	1	Moonee Valley 3
26	74* 72*	Georgina Connelly	WT20(2)	5	1	Kielor Park
27	71	Sibasish Rout	Second	17	1	Parkville District 2
28	69*	Angus Ross	Second	15	1	Melbourne Falcons 1
29	68	John Pearce	Fifth	14	1	Reds 2
30	68	Jude Parsons	Seventh	14	1	Emerald Hill 4
31	67	Alexander Avraam	First	11	1	Parkville District 1
32	67*	Jude Parsons	Eighth	5	1	Parkville District 4
33	66	Muneeb Khan	Third	13	1	Maribyrnong Park St Marys 3
34	65*	Alexander Avraam	First	3	1	Royal Park Reds 1
35	64*	KAVIRATHNA D SILVA	Seventh	20	1	Brunswick 7
36	63*	Rod Aldridge	Fifth	5	1	South Yarra 3
37	62	Divyank Tiwari	Fifth	5	1	South Yarra 3
38	61	Vincent Bush	First	19	1	Flemington Colts 1
39	60	Asheet Tak	Second	13	1	Melbourne City 1
40	60	santosh kumar Dommety	Second	12	1	Burnley CYMS 1
41	59*	Alexander Avraam	First	15	1	Flemington Colts 1
42	59*	Amit Malik	Seventh	7	1	Brunswick 7
43	59*	Ammar Ulhaq	Sixth	4	1	Power House 5
44	59*	Greg Banova	Seventh	20	1	Brunswick 7
45	59	Jack Giacomo	Fourth	10	1	Moonee Valley 3
46	59	Jack Perkins	First	17	1	
47	59	Muneeb Khan	Third	18	1	Brunswick 5
48	59	Nick Demelis	First	8	1	Royal Park Reds 1
49	58	Alexander Avraam	First	4	1	Emerald Hill 1
50	57	Sibasish Rout	Second	7	1	Sacred Heart 1
51	56*	Nick Demelis	First	7	1	National 1
52	55	Daniel Shepherd	Third	11	1	Reds 1
53	55*	Emma Kingdon	WT20(3)	14	1	Thomastown
54	55	John Pearce	Fifth	7	1	National 3
55	55	Joseph White	Sixth	20	1	Moonee Valley 4
56	55*	Troy West	Seventh	4	1	Sacred Heart 3
57	55*	Vincent Bush	Fourth	17	1	Footscray United
58	55	Yash Balyan	Sixth	7	1	Moonee Valley 4
59	54	Archie Pearce	Fifth	14	1	Reds 2
60	54	Ashley Medell	Fourth	19	1	Sunrise
61	54	Daniel Shepherd	Second	14	1	Flemington 1
62	54	Doug Skate	Sixth	18	1	Power House 5
63	54	Medhansh Bhosle	Third	14	1	Royal Park Reds 2
64	53*	Alexander Avraam	First	6	1	Flemington Colts 1
65	53	Tarun Talwar	Fourth	6	1	Sunrise
66	52*	Adrian Betts	Third	18	1	Brunswick 5
67	52*	Maz Stonehouse	WT20(1)	9	1	Melbourne Deaf
68	52	Rik Brown	Seventh	3	1	Emerald Hill 4
69	51	Ashish Thakur	Eighth	4	1	TTS 5
70	51	Derek Dewey	Third	3	1	Royal Park Reds 2
71	51*	Georgina Connelly	WT20(2)	2	1	MPSM
72	51	Jack Murphy	Fifth	15	1	Emerald Hill 3
73	51*	Jessica Boyd	WT20(3)	6	1	Aberfeldie St Johns
74	51*	Lachlan Hopcraft	Seventh	16	1	Williamstown Colts 4
75 70	51	Nicholas Blackmore	Seventh	16	1	Williamstown Colts 4
76 77	51*	Oliver Fortescue	Eighth	15	1	Reds 3
77 79	51 51	Salman Butt	Fourth	5	1	Footscray United
78	51	Salman Butt	Fourth	6	1	Sunrise

## TOP SENIOR RUN SCORERS EXCEEDING 100 RUNS

							_	_	_			
	Player	MAT	INN	NO	100s	50s	0s	4s	6s	HS	RUNS	AVE
1	Bush, Vincent	28	25	7	2	3	0	68	13	124*	787	43.72
2	Avraam, Alexander	18	18	6	0	5	0	55	2	67	541	45.08
3	Perkins, Jack	18	15	1	0	4	1	38	37	88	533	38.07
4	Pearce, John	17	17	1	0	3	1	45	1	81*	452	28.25
5	Connelly, Georgina	10	10	5	0	2	0	65	0	72*	414	82.80
6	Ross, Angus	14	13	2	1	2	2	39	2	100*	412	37.45
7	Stonehouse, Marion	11	11	3	0	3	0	54	4	92	403	50.38
8	Proud, Blake	19	18	3	0	0	1	46	11	40	386	25.73
9	Aldridge, Rod	18	18	3	0	2	4	42	0	94	367	24.47
10	Sivakumar, Mukund	14	14	0	1	1	2	43	3	105	347	24.79
11	Godbole, Siddhant	12	12	1	1	1	2	31	3	105*	342	31.09
12	Dewey, Derek	15	15	1	0	2	1	34	2	85	342	24.43
13	Giacomo, Jack	18	14	1	1	1	1	31	15	108	341	26.23
14	Bhosle, Medhansh	18	17	1	1	1	2	40	4	100	339	21.19
15	Shepherd, Daniel	10	10	1	1	2	2	47	7	127	324	36.00
16	Skate, Andrew	21	15	3	0	0	0	31	6	49	321	26.75
17	Brown, Rik	14	14	3	1	1	2	18	1	100*	315	28.64
18	Talwar, Tarun	25	21	3	0	1	2	37	2	53	306	17.00
19	Demelis, Nick	15	13	2	0	2	2	31	8	59	284	25.82
20	Dommety, santosh kumar	15	12	0	0	2	1	22	11	99	280	23.33
21	Murphy, Xavier	29	27	6	0	0	2	18	9	36*	273	13.00
22	Murphy, Jack	19	20	4	0	1	3	18	2	51	272	17.00
23	Butt, Salman	16	15	0	0	2	2	25	3	51	270	18.00
24	Aldridge, William	15	15	1	0	0	1	34	3	47	264	18.86
	=	12	12	0	0	2			3 7			
25	Khan, Muneeb				-		2	29		66	263	21.92
26	White, Joseph	22	21	4	0	1	3	16	0	55	255	15.00
27	Tak, Asheet	13	12	0	0	2	1	30	0	83	254	21.17
28	Fortescue, Oliver	11	11	2	0	1	1	32	2	51*	246	27.33
29	Pearce, Archie	17	16	0	0	1	3	21	0	54	245	15.31
30	Rout, Sibasish	10	10	0	0	2	0	25	0	71	236	23.60
31	Sinha, Harsh	25	22	3	0	0	1	12	2	30	234	12.32
32	Betts, Adrian	15	15	2	0	1	1	18	2	52*	231	17.77
33	Tiwari, Divyank	18	17	1	0	1	2	25	3	62	230	14.38
34	West, Troy	14	14	1	0	1	4	26	0	55*	224	17.23
35	Kabier, Tabark	15	13	1	0	0	4	26	11	38	223	18.58
36	Blackmore, Nicholas	13	12	3	0	1	2	30	2	51*	221	24.56
37	Farrell, Tem	15	12	1	0	0	3	23	2	45	216	19.64
38	Perkins, Matthew	7	7	2	1	0	1	17	1	101*	213	42.60
39	Parsons, Jude	13	12	3	0	2	1	21	0	68	213	23.67
40	Ryan, Mark	20	15	4	0	0	1	30	0	38*	207	18.82
41	Ulhaq, Farhan	21	16	6	0	0	4	19	1	45*	203	20.30
42	D SILVA, KAVIRATHNA	14	14	2	0	1	1	21	8	64*	203	16.92
43	D'Alessandro, John	17	16	3	0	0	2	17	7	33	200	15.38
44	Banova, Greg	11	11	2	0	1	1	20	0	59*	198	22.00
45	Balyan, Yash	13	14	0	0	1	1	20	1	55	192	13.71
46	Kingdon, Emma	7	7	4	0	1	1	26	0	55*	191	63.67
47	Raut, Honey	15	15	2	0	0	1	13	1	47*	188	14.46
48	Arora, Gaurav	17	16	0	0	0	3	18	0	32	188	11.75
49	Raut, Twinkle	14	14	6	0	0	1	17	0	24*	186	23.25
50	Nadeem, Mohammad Ilyas	15	14	1	0	0	3	18	4	46	180	13.85
51	Reddy, Mahendra	12	13	2	0	0	2	16	11	47*	175	15.91
52	Jones, Archie	13	11	4	0	1	1	15	3	50*	168	24.00
53	Medell, Ashley	9	9	0	0	1	0	15	2	54	165	18.33
54	Raza, Hasan	29	18	5	0	0	3	14	6	30	160	12.31
55	Tak, Aneesh	14	13	0	0	0	1	17	0	34	160	12.31
56	Malik, Amit	10	9	1	0	1	1	18	Ö	59*	157	19.62
57	Boyle, Ciara	11	11	7	0	0	1	14	Ö	45*	153	38.25
58	Murphy, Vince	14	14	0	0	0	3	9	1	31	150	10.71
59	Sharman, Zoe	10	10	5	0	0	0	13	0	32*	145	29.00
60	Hopcraft, Lachlan	18	16	1	0	1	3	12	0	51*	143	9.53
61	Van Beek, Tony	21	15	2	0	0	4	12	0	34	141	10.85
62		16	12	0	0	0	2	20	1	40	139	11.58
	Bazaz, Arvind							9				
63	Grinham, Rachel	12	12	3	0	0	1		0	27	137	15.22
64	Jones, Rufus	9	9	2	0	0	2	10	4	49	136	19.43
65	Freer, Georgia	11	11	2	0	0	1	19	0	40	135	15.00
67	Cooper, Alexander	12	11	2	0	0	0	6	0	34*	124	13.78
66	Singh, Arshdeep	10	10	0	0	0	2	19	0	40	123	12.30
68	Hughes-Fortescue, Aphra	11	11	1	0	0	1	11	1	30	122	12.20
69	Jumpertz, Mick	15	16	2	0	0	2	6	0	29	120	8.57
70	Graham, Jonathan	4	4	0	0	1	0	12	1	50	116	29.00
71	Newing, Henry	12	12	0	0	0	0	3	0	42	114	9.50
72	Read, Louisa	7	7	5	0	0	1	7	1	34*	111	55.50
73	Raaijmakers, Hanneke	11	11	4	0	0	0	15	0	20*	109	15.57
74	Ulhaq, Ammar	15	12	2	0	1	1	10	0	59*	107	10.70
75	Valenti, Steve	5	3	1	0	1	0	9	0	90*	103	51.50
76	Boyd, Jessica	6	6	2	0	1	0	14	1	51*	101	25.25
77	Thakur, Ashish	7	7	0	0	1	1	14	0	51	101	14.43

### **SENIOR FIELDING DISMISSALS**

For the second year in a row half of the top 10 in the fielding dismissals this season were not full-time wicket keepers this season. Once again 1st X1 wicket keeper Blake Proud, dominates the list completing 28 dismissals, 10 of which were stumpings, more than twice as many as anyone else. Developing wicket keeper batsman Harsh Sinha completed the second most dismissals with 16 and rounding out the top 3, was lower X1 keeper Derek Dewey and the first non-keeper Divyank Tiwari who were involved in 15 fielding dismissals. For the second year in a row Maz Stonehouse topped the list for fielding dismissals amongst the WT20 players with 8. Ashley Medell had the distinction of being the only player to complete all forms of fielding dismissals. 135 of the 180 players who took the field contributed a fielding dismissal.

If you didn't make this list let's just hope that it was because a chance didn't come your way, rather than it being due to fingers of butter.

	PLAYER	MAT	TOTAL DISMISSALS	CATCHES NON WK	CATCHES WK	STUMPINGS	RUNNOUTS UNASSISTED	RUNNOUTS ASSISTED
1	Proud, Blake	19	28	0	12	10	0	6
2	Sinha, Harsh	25	16	2	10	2	0	2
3	Dewey, Derek	15	15	0	11	1	0	3
4	Tiwari, Divyank	18	15	13	0	0	2	0
5	White, Joseph	22	14	14	0	0	0	0
6	Demelis, Nick	15	13	12	0	0	0	1
7	Farrell, Tem	15	13 13	12	0	0	0	1
8	Medell, Ashley	9	13 12	2 12	5	4 0	1 0	1
9 10	Raza, Hasan	29 14	12	0	0 7	2	0	0 2
11	Brown, Rik McLeod, Jack	8	11	1	9	0	0	1
12	Perkins, Jack	18	11	11	0	0	0	0
13	West, Troy	14	10	5	0	0	1	4
14	Banova, Greg	11	9	9	Ö	Ö	0	0
15	Bush, Vincent	28	9	8	Ö	Ö	Ö	1
16	Butt, Salman	16	9	7	Ö	Ö	1	1
17	Eicher, Simon	20	9	9	0	0	0	0
18	Giacomo, Jack	18	9	9	0	0	0	0
19	Jones, Rufus	9	9	7	0	0	1	1
20	Phillips, Andrew	19	9	6	0	0	1	2
21	Ulhaq, Farhan	21	9	6	0	0	0	3
22	Van Beek, Tony	21	9	6	1	2	0	0
23	Dommety, Santosh	15	8	8	0	0	0	0
24	Gopalan, Ashwin Kumar	21	8	7	0	0	1	0
25	Kabier, Tabark	15	8	6	0	0	0	2
26	Ryan, Mark	20	8	7	0	0	0	1
27	Shepherd, Daniel	10	8	1	3	1	0	3
28	Sivakumar, Mukund	14	8	4	3	0	1	0
29	Stonehouse, Marion	11	8	3	0	0	1	4
30	Avraam, Alexander	18 16	7 7	7 5	0 0	0 0	0	0 1
31 32	Bazaz, Arvind	11	7	0	4	0	0	3
33	Boyle, Ciara Hopcraft, Lachlan	18	7	6	0	0	0	3 1
34	Le Sueur, Paul	16	7	2	2	1	0	2
35	Paevere, Ari	16	7	4	0	Ö	2	1
36	Pearce, Hamish	7	7	7	Ö	Ö	0	Ö
37	Pearce, John	17	7	6	Ö	Ö	Ö	1
38	Skate, Andrew	21	7	7	Ö	Ö	Ö	0
39	Brennan, Michael	5	6	6	Ö	Ō	Ō	0
40	Fornito, David	7	6	5	0	0	0	1
41	Godbole, Siddhant	12	6	6	0	0	0	0
42	Guiney, Sarah	4	6	0	5	0	1	0
43	Jones, Archie	13	6	6	0	0	0	0
44	Murphy, Jack	19	6	2	0	0	0	4
45	Parsons, Jude	13	6	5	0	0	0	1
46	Pearce, Archie	17	6	6	0	0	0	0
47	Talwar, Tarun	25	6	6	0	0	0	0
48	Balyan, Yash	13	5	1	4	0	0	0
49	D'Alessandro, John	17	5	5	0	0	0	0
50	Grinham, Rachel	12	5	1	0	1	0	3
51 52	Murphy, Vince Nadeem, Mohammad Ilyas	14 15	5 5	5 4	0 0	0 0	0 0	0 1
53	Newing, Henry	12	5	4	0	0	0	1
53 54	Raut, Twinkle	12 14	5 5	1	0	0	2	2
5 <del>4</del> 55	Thakur, Ashish	7	5	4	0	0	0	1
56	Tucker, Adam	, 14	5	5	0	0	0	0
57	Wandel, Ryan	12	5	4	0	0	1	0
58	Watson, Alana	10	5	1	Ö	0	2	2
59	Wilson, Samuel	9	5	5	Ö	0	0	0
60	Aldridge, Ben	14	4	4	Ö	Ö	Ö	Ö
61	Aldridge, William	15	4	4	0	0	0	0

# **SENIOR FIELDING DISMISSALS (cont)**

	<del></del>					(		
	PLAYER	MAT	TOTAL DISMISSALS	CATCHES NON WK	CATCHES WK	STUMPINGS	RUNNOUTS ASSISTED	RUNNOUTS UNASSISTED
62	Barbetti, Maria	12	4	0	0	2	1	1
63	Betts, Adrian	15	4	2	0	0	0	2
64	Bhosle, Medhansh	18	4	4	0	0	0	0
65	Collins, Ada	9	4	3	0	0	0	1
66	D SILVA, KAVIRATHNA	14	4	3	0	0	0	1
67	Guiney, Johanna	11	4	1	0	0	0	3
68	Jumpertz, Daniel	16	4	3	0	0	0	1
69	Jumpertz, Mick	15	4	3	0	0	0	1
70 71	Malik, Amit	10 7	4 4	4 0	0 0	0 2	0 0	0 2
72	Perkins, Matthew Pizzey, Eamon	, 17	4	3	0	0	0	<u> </u>
73	Raaijmakers, Hanneke	11	4	0	2	0	1	1
74	Read, Louisa	7	4	2	0	Ö	1	1
75	Ross, Angus	14	4	_ 1	3	Ö	0	0
76	Sinha, Sanjeev	21	4	4	0	0	0	0
77	Stringer, Michael	14	4	4	0	0	0	0
78	Tak, Aneesh	14	4	4	0	0	0	0
79	Tak, Asheet	13	4	3	0	0	0	1
80	Aldridge, Rod	18	3	3	0	0	0	0
81	Arora, Gaurav	17	3	2	0	0	0	1
82	Bagi, Vinod	18	3	3	0	0	0	0
83	Blackmore, Nicholas	13	3	1	2	0	0	0
84 95	D'Alessandro, Anthony	8	3	3 1	0	0	0 0	0
85 86	Fortescue, Oliver Freer, Georgia	11 11	3 3	1	0 0	0 0	0	2 2
87	Jhajj, Deep	11	3	3	0	0	0	0
88	Khan, Muneeb	12	3	3	Ö	Ö	Ö	Ö
89	Metherall, Amelia	7	3	1	Ö	Ö	Ö	2
90	Paevere, Jasper	6	3	3	0	0	1	- -1
91	Valenti, Steve	5	3	3	0	0	0	0
92	Ahmer, Zeeshan	5	2	2	0	0	0	0
93	Boyd, Jessica	6	2	0	0	0	1	1
94	Boyle, Daniel	3	2	0	2	0	0	0
95	Connelly, Georgina	10	2	1	0	0	0	1
96	Cooper, Alexander	12	2	2	0	0	0	0
97	Coulson Wiegard, Henry	4	2	2	0	0	0	0
98	Graham, Jonathan	4	2	2	0	0	0	0
99 100	Hassan, Syed Sabah Hughes-Fortescue, Aphra	12 11	2 2	2 2	0 0	0 0	0 0	0 0
100	Irfan, Huzaifah	5	2	2	0	0	0	0
102	Kingdon, Emma	7	2	1	0	0	0	1
103	Lewis, Michele	9	2	2	Ö	Ö	Ö	Ö
104	Murphy, Xavier	29	2	2	0	0	0	0
105	Porter, Nicole	3	2	2	0	0	0	0
106	Rout, Sibasish	10	2	2	0	0	0	0
107	Singh, Arshdeep	10	2	2	0	0	0	0
108	Skate, Theodore	9	2	2	0	0	0	0
109	Thakkar, Kartik	2	2	2	0	0	0	0
110	Trinchi, Oscar	4	2	0	1	0	0	1
111	Allman, Liam	1	1	1	0	0	0	0
112 113	Almond, Hugh Aslam, Fahad	3 6	1	1 0	0 0	0 0	0 0	0 1
114	Azam, Irfam	8	1	1	0	0	0	Ö
115	Barnsley, Sophie	1	1	1	Ö	0	Ö	Ö
116	Bhosle, Shivraj	10	1	1	Ö	Ö	Ö	ő
117	Boyle, Fionnan	3	1	1	0	0	0	0
118	Campbell, Ewan	13	1	1	0	0	0	0
119	Coulson, Mandy	12	1	0	0	0	0	1
120	Haseeb Rahi, Abdul	11	1	1	0	0	0	0
121	Hirst, Daniel	1	1	0	0	0	0	1
122	Jones, Dayle	4	1	0	0	0	1	0
123	Khan, Irfan	3	1	1	0	0	0	0
124	Kumari, Manisha	3	1	0	0	0	0	1
125	Muhammad, Arham	4	1	1	0	0	0	0
126	Raut, Honey	15 -	1	1	0	0	0	0
127	Rizvi, Syed Shabber Abbas		1	1 1	0 0	0 0	0 0	0
128 129	Sen, Armaan Sharma, Anuj	8 10	1	1 1	0	0	0	0 0
130	Sharman, Zoe	10	1	1	0	0	0	0
131	Sinclair, Paul	10	1	1	0	0	0	0
132	Storrs, William	9	1	Ö	Ö	Ö	Ö	1
133	Tyagi, Ayush	14	1	Ö	Ö	Ö	Ö	1
134	Warmington, Jarrod	5	1	1	0	0	0	0
135	White, Anne	7	1	0	0	0	1	0

### THE "QUACKER" PERFORMANCES FOR 2023-24

Marginally better weather and the addition of a 3<sup>rd</sup> Women's team saw the number of ducks made by the Senior players increase from last year by 24 to the second most on record! It was another close race for this most "prestigious" of awards with a number of players running it close. Once again seven players finished on 4 ducks for the season, with Farhan Ul Haq the first to hit that number in round 10, before being joined in round 17 by John Corrigan, who then went to the outright lead in his retirement game in round 18. John's five ducks was enough to win the award outright! Other notable duck makers were Tabark Kabier who didn't waste anyone's time with his 4 ducks using up a total of 7 balls, Tony Van Beek who tried his best to defend his title from last season with another four ducks, Ewan Campbell and Joseph White who were both run out without facing a ball, and Mukund Sivakumar and Mick Jumpertz who were dismissed on the first ball of their teams innings in a game this season! 111 (up by six) players who made it out to the centre to bat make a duck at some stage during the season!

 $G = Golden\ Duck\ (1^{st}\ ball) \qquad S = Silver\ Duck\ (2^{nd}\ ball) \qquad B = Bronze\ Duck\ (3^{rd}\ ball) \qquad P = A\ Pair\ (2\ in\ 1\ match)$   $D = Diamond\ Duck\ (0\ balls\ faced) \qquad F^* = A\ Fool's\ Gold\ Duck \qquad K = A\ Golden\ Pair \qquad R = Royal\ Duck\ (1^{st}\ ball\ of\ innings)$  \* a fool's gold duck is one in which the batsman survives their first ball, however is then dismissed runout without facing a further delivery. Russ\ Degnan\ was the first to coin this phrase, and as far as we know Fooey was the first to make one at YPCC back in 2001.

5	Corrigan, John R		G								
4	Kabier, Tabark Ulhaq, Farhan Le Sueur, Paul		GGSB GS B	Aldridge Van Bee				West, Troy Fornito, Dav	id		GSB B
3	Campbell, Ewan Sinha, Sanjeev Farrell, Tem Pizzey, Eamon Arora, Gaurav		D GGS GSB G B	Stringer Raza, H Tucker,	White, Joseph D Murphy, Vince Stringer, Michael GGS Paevere, Ari Raza, Hasan GS Hopcraft, Lachlan Tucker, Adam SBB Pearce, Archie Murphy, Jack B Nadeem, Mohammad				chlan nie	(	GGS GGB GB S
2	Sivakumar, Muku Tyagi, Ayush Azam, Irfam Murphy, Xavier Brown, Rik D'Alessandro, Jo Shepherd, Danie Aldridge, Ben Mathew, Stefann	hn I	RB GG GB G SB S	Butt, Sa Talwar, Bazaz, A Haseeb Singh, A	z, Daniel Iman Tarun Arvind Rahi, Abdu Arshdeep e, Siddhant	( ( ) ( )	GS G G S S	Irfan, Huzaifah Reddy, Mahendra Demelis, Nick Blackmore, Nicholas Bhosle, Medhansh Khan, Muneeb Tiwari, Divyank Jones, Rufus Wilson, Samuel			GG GS G SB S S
1	McLeod, Jack Dommety, Santo Parsons, Jude Goela, Ddhruv Rizvi, Syed Eicher, Simon Perkins, Matthew Tak, Aneesh Ahmer, Zeeshan Balyan, Yash Dewey, Derek Perkins, Jack Ryan, Mark Sinha, Harsh Thakur, Ashish		D G G S S B B B	WAHAB Jones, A D SILVA Gopalar Phillips, Ulhaq, A Aldridge	ue, Oliver B, ABDUL Archie A, KAVIRAT A, Ashwin K Andrew Ammar B, William B, Gabriel Blake Maan William	THNA I umar I	G S B B B B	Bhosle, Shiv Jhajj, Deep Giacomo, Ja Pearce, John D'Alessandre Hassan, Sye Skate, Theor Warmington, Bagi, Vinod Banova, Gre Malik, Amit Raut, Honey Sinclair, Pau Tak, Asheet Wandel, Rya	nck o, Anthony ed Sabah dore , Jarrod	( ; ; ; ;	G G S S B B B B B B
<u>19</u>	93-94 <u>1994-95</u> 53 33	1995-96 50	1996-97 44	<u>1997-98</u> 41	1998-99 64	1999-00 65	2000-01 55	2001-02 73	2002-03 66	2003- 62	
<u>20</u>	004-05 2005-06 65 76	2006-07 69	2007-08 63	2008-09 90	2009-10 116	2010-11 88	2011-12 107	2 <u>2012-13</u> 116	2013-14 109	2014 87	
	15-16 129 2016-17 130	2017-18 136	2018-19 174	2019-20 215	2020-21 137	2021-22 164	2022-23 176	2023-24 200			

### **HOT PIES - MOST RUNS HIT OFF ONE OVER**

If you thought the bowlers in the Senior ranks copped some stick this season at times this season you were correct. The continued use of the Dukes cricket ball that stayed rock hard for the entire innings and fast outfields, resulted in a record year for runs conceded by the bowlers. The 2022-23 season saw nine over go for over 20. This season there were fifteen overs going for 20 or more!

Round 1 was a complete washout which meant that in round 2 Ashwin Kumar and Xavier Murphy set the early pace, each conceding 15 in an over against MPSM in a T20. Those overs only lasted a week before being overtaken by a 21 run over from Lachlan Hopcraft in the first game that D Grade played for the season against Melbourne City. Only a couple of weeks later Jarrod Warmington came to learn that Ryder oval has different dimensions when compared to McAlister oval when he was treated with contempt by Melbourne Falcons in round 6 in A Reserve going for 24. In the end though it was the 3<sup>rd</sup> and 4<sup>th</sup> overs in round 15 in B Sunday against Sunrise that provided the two most expensive overs for the season. Syed Raza bowled the third over for the innings and was dispatched for a remarkable 37 runs. That was followed by Deep Jhajj conceding 26 the next over for an outrageous two over tally of 63. One of the Sunrise batsman bought up his 50 on the third ball of the 4<sup>th</sup> over of the innings! The sequence of deliveries in those two overs went: W 0 2 (4NB) 4 4 NB (6NB) NB 6 (4NB) 1 4 6 4 4 4 4!

The C Grade 5<sup>th</sup> X1 team for the second year in a row had the least number of overs go for 12 or more with it occurring nineteen times for the season whereas for the B Sunday 5<sup>th</sup> X1 coped the most stick with a whopping 49 overs going for 12 or more, nine more than the team with the next most. Better luck next year guys.

RUNS	BOWLER		OPPOSITION	RND	OVER	X1
37	Syed Raza	VS	Sunrise	15	2	Fourth
26	Deep Jhajj	VS	Sunrise	15	2	Fourth
24	Adam Tucker	VS	Royal Park Reds	14	1	Third
24	Jarrod Warmington	VS	Melbourne Falcons	6	8	Second
23	Tony Van Beek	VS	Reds	8	6	Fifth
22	Arvind Bazaz	VS	Melbourne Falcons	15	6	Second
22	Ewan Campbell	VS	Brunswick	16	2	Eighth
22	Irfan Khan	VS	Indigos	19	3	Sixth
22	Mahendra Reddy	VS	Reds	8	4	Fifth
22	Sam Wilson	VS	Parkville District	17	3	Eighth
22	Vince Murphy	VS	South Yarra	17	3	Fifth
21	Adam Tucker	VS	Brunswick	4	6	Third
21	Lachlan Hopcraft	VS	Melbourne City	3	2	Eighth
21	Medhansh Bhosle	VS	Reds	17	2	Third
21	Muneeb Khan	VS	Williamstown Colts	7	1	Third
19	Archie Jones	VS	Parkville District	SF	4	Fifth
19	Ashwin Kumar	VS	Powerhouse	18	8	Fourth
19	Greg Banova	VS	Brunswick	7	5	Seventh
19	Irfan Azam	VS	Flemington	8	9	Second
19	John D'Alessandro	VS	Royal Park Reds	8	3	Third
18	Andrew Phillips	VS	Sacred Heart	7	3	Second
18	Henry Coulson-Wiegard	VS	TTS	3	4	Eighth
18	Huzaifah Irfan	VS	MPSM	8	1	Sixth
18	Ramesh Bestha	VS	Reds	19	7	Eighth
18	Sam Wilson	VS	Brunswick	16	4	Eighth
18	Simon Eicher	VS	Williamstown Colts	16	7	First
18	Tony Van Beek	VS	Emerald Hill	3	4	Seventh
17	Alex Anthony	VS	Indigos	14	4	Fourth
17	Andrew Skate	VS	Parkville District	5	4	First
17	Andrew Skate	VS	Emerald Hill	18	9	First
17	Ashwin Kumar	VS	Flemington	14	6	Second
17	Ben Aldridge	VS	Melbourne City	3	3	Eighth
17	David Fornito	VS	Footscray United	5	4	Fourth
17	Divyank Tiwari	VS	Williamstown Colts	7	6	Third
17	Dylan Goss	VS	Parkville District	11	3	Eighth
17	Irfan Azam	VS	Burnley CYMS	12	5	Second
17	Irfan Azam	VS	Melbourne Falcons	15	3	Second
17	Jarrod Warmington	VS	Sacred Heart	7	8	Second
17	John D'Alessandro	VS	Brunswick	12	1	Third
17	Jonathon Graham	VS	Brunswick	20	3	Seventh
17	Mahendra Reddy	VS	Indigos	19	1	Sixth
17	Mark Ryan	VS	Melbourne City	14	1	Eighth
17	Michael Jumpertz	VS	Flemington	6	5	Seventh
17	Muhammad Farzan Ansari	VS	MPSM	8	1	Sixth
17	Muneeb Khan	VS	Royal Park Reds	14	3	Third
17	Shivraj Bhosle	VS	Melbourne City	14	2	Eighth
17	Syed Raza	VS	Powerhouse	4	1	Fourth
17	Syed Raza	VS	Mooney Valley	7	3	Fourth
17	Tarun Talwar	VS	Powerhouse	18	5	Fourth
17	Vinod Bagi	vs	Powerhouse	SF	5	Fourth

## **BEST SENIOR PARTNERSHIPS FOR EACH OF THE ELEVENS**

\*Minimum 25 runs

## **OVER ALL ELEVENS**

WICKET	<b>P'SHIP</b>	BATTERS	<b>ELEVEN</b>	ROUND	INN	OPPONENT
1	164	Vincent Bush* - Jack Perkins	Fourth	15	1	Sunrise
2	107	Mukund Sivakumar - Alexander Avraam*	First	3	1	Royal Park Reds
2	107	Jack Perkins - William Aldridge*	Fourth	7	1	Moonee Valley
3	103*	Angus Ross* - Jack Perkins*	Second	15	1	Melbourne Falcons
4	99	Rod Aldridge* - Rufus Jones	Sixth	7	1	Moonee Valley
5	113	John Pearce* - Joseph White	Fifth	3	1	Reds
6	71	Ammar Ulhaq* - Divyank Tiwari	Sixth	4	1	Power House
7	65	Armaan Sen* - Mark Ryan	Eighth	13	1	Brunswick
8	80	Santosh Dommety - Jarrod Warmington*	Second	7	1	Sacred Heart
9	46	Jude Parsons* - Theodore Skate	Sixth	16	1	Flemington Colts
10	59*	Archie Jones* - Tony Van Beek*	Fifth	8	1	Reds

#### FIRST ELEVEN

<b>WICKET</b>	P'SHIP	BATTERS	ROUND	INN	OPPONENT
1	85	Mukund Sivakumar* - Tabark Kabier	3	1	Royal Park Reds
2	107	Mukund Sivakumar - Alexander Avraam*	3	1	Royal Park Reds
3	102	Siddhant Godbole* - Vincent Bush	7	1	National
4	97	Siddhant Godbole* - Jack Perkins	SF	1	Williamstown Colts
5	93*	Siddhant Godbole* - Nick Demelis*	7	1	National
6	56	Tem Farrell* - Jack Perkins	12	1	Emerald Hill
7	61*	Alexander Avraam* - Andrew Skate*	15	1	Flemington Colts
8	69	Jack Perkins - Siddhant Godbole*	17	1	Parkville District
9	37	Jack Giacomo - Arvind Bazaz*	5	1	Parkville District
10	42	Simon Eicher* - Ari Paevere	18	1	Emerald Hill

#### OTHER PARTNERSHIPS OF 50 RUNS AND OVER (1st X1)

<b>WICKET</b>	<b>P'SHIP</b>	BATTERS	ROUND	INN	OPPONENT
1	70	Vincent Bush* - Angus Ross	19	1	Flemington Colts
1	69	Mukund Sivakumar* - Blake Proud	15	1	Flemington Colts
1	52	Mukund Sivakumar - Blake Proud*	14	1	Royal Park Reds
2	69	Mukund Sivakumar - Alexander Avraam*	15	1	Flemington Colts
2	65	Blake Proud* - Alexander Avraam	8	1	Royal Park Reds
2	64	Blake Proud - Alexander Avraam*	5	1	Parkville District
2	53	Mukund Sivakumar - Alexander Avraam*	4	1	Emerald Hill
3	78	Alexander Avraam* - Andrew Skate	4	1	Emerald Hill
3	56*	Alexander Avraam* - Nick Demelis*	3	1	Royal Park Reds
3	50*	Alexander Avraam* - Tabark Kabier*	14	1	Royal Park Reds
3	50	Alexander Avraam - Jack Perkins*	18	1	Emerald Hill
4	58*	Alexander Avraam* - Vincent Bush*	13	1	Williamstown Colts
4	54	Alexander Avraam* - Vincent Bush	11	1	Parkville District
5	54*	Vincent Bush* - Tem Farrell*	4	1	Emerald Hill
6	53	Nick Demelis* - Vincent Bush	8	1	Royal Park Reds
6	50*	Alexander Avraam* - Blake Proud*	19	1	Flemington Colts

### **SECOND ELEVEN**

<b>WICKET</b>	P'SHIP	BATTERS	ROUND	INN	OPPONENT
1	127	Sibasish Rout - Angus Ross*	17	1	Parkville District
2	61	Sibasish Rout* - Fionnan Boyle	5	1	Parkville District
3	103*	Angus Ross* - Jack Perkins*	15	1	Melbourne Falcons
4	54	Tem Farrell* - Jack Giacomo	11	1	Parkville District
5	95	Santosh Dommety – Irfan Azam*	12	1	Burnley CYMS
6	37	Santosh Dommety - Ashley Medell*	5	1	Parkville District
7	61	Santosh Dommety* - Arvind Bazaz	7	1	Sacred Heart
8	80	Santosh Dommety - Jarrod Warmington*	7	1	Sacred Heart
9	18	Michael Stringer - Andrew Phillips*	3	1	Flemington
10	26*	Jarrod Warmington* - Andrew Phillips*	7	1	Sacred Heart

#### OTHER PARTNERSHIPS OF 50 RUNS AND OVER (2<sup>nd</sup> XI)

<b>WICKET</b>	<b>P'SHIP</b>	BATTERS	ROUND	INN	OPPONENT
1	121	Sibasish Rout - Asheet Tak*	18	1	Burnley CYMS
1	109	Asheet Tak - Angus Ross*	13	1	Melbourne City
1	77	Sibasish Rout* - Angus Ross	7	1	Sacred Heart
2	59	Angus Ross* - Aneesh Tak	15	1	Melbourne Falcons
3	69*	Angus Ross* - Daniel Shepherd*	17	1	Parkville District
3	57	Muneeh Khan - Tem Farrell*	19	1	Melhourne Falcons

### THIRD ELEVEN

<b>WICKET</b>	P'SHIP	BATTERS	ROUND	INN	OPPONENT
1	103	Muneeb Khan - Medhansh Bhosle*	18	1	Brunswick
2	105	Daniel Shepherd* - Adam Tucker	15	1	Indigos
3	64	Adrian Betts* - Ashley Medell	18	1	Brunswick
4	85	Medhansh Bhosle - Honey Raut*	4	1	Brunswick
5	80	Medhansh Bhosle* - John D'Alessandro	14	1	Royal Park Reds
6	30	Ryan Wandel* - John D'Alessandro	20	1	Williamstown Colts
7	43	Honey Raut - John D'Alessandro*	6	1	Indigos
8	37	Harsh Sinha - Xavier Murphy*	4	1	Brunswick
9	33	Derek Dewey - Joshua Aldridge*	3	1	Royal Park Reds
9	33	Ashwin Kumar - Syed Sabah Hassan*	12	1	Brunswick
10	12*	Xavier Murphy* - Ashwin Kumar Gopalan*	4	1	Brunswick
10	12*	Syed Sabah Hassan* - Eamon Pizzey*	12	1	Brunswick

#### OTHER PARTNERSHIPS OF 50 RUNS AND OVER (3rd XI)

<b>WICKET</b>	<b>P'SHIP</b>	BATTERS	ROUND	INN	OPPONENT
1	66	Muneeb Khan - Daniel Shepherd*	11	1	Reds
3	58	Adrian Betts - Medhansh Bhosle*	4	1	Brunswick
4	60	Harsh Sinha* - Ashley Medell	7	1	Williamstown Colts
5	54	Muneeb Khan - Derek Dewey*	3	1	Royal Park Reds

### **FOURTH ELEVEN**

<b>WICKET</b>	<b>P'SHIP</b>	BATTERS	ROUND	INN	OPPONENT
1	164	Vincent Bush* - Jack Perkins	15	1	Sunrise
2	107	Jack Perkins - William Aldridge*	7	1	Moonee Valley
3	82	Vincent Bush* - William Aldridge	15	1	Sunrise
4	77	Salman Butt - Tarun Talwar*	6	1	Sunrise
5	63	Blake Proud* - Arvind Bazaz	18	1	Powerhouse
6	34	Harsh Sinha* - Tarun Talwar	20	1	Moonee Valley
7	37	Vincent Bush* - Xavier Murphy	7	1	Moonee Valley
8	64*	Vincent Bush* - Hasan Raza*	7	1	Moonee Valley
9	40	Xavier Murphy* - Vinod Bagi	20	1	Moonee Valley
10	8	Deep Jhajj - Andrew Phillips*	16	1	Brunswick

#### OTHER PARTNERSHIPS OF 50 RUNS AND OVER (4th XI)

<b>WICKET</b>	<b>P'SHIP</b>	BATTERS	ROUND	INN	OPPONENT
1	95	Vincent Bush* - Rod Aldridge	11	1	Footscray United
1	90	Vincent Bush* - Jack Perkins	17	1	Footscray United
1	68	Andrew Skate - Arshdeep Singh	4	1	Powerhouse
1	68	Vincent Bush - Jack Giacomo*	10	1	Moonee Valley
2	81	Jack Giacomo* - David Fornito	19	1	Sunrise
2	57*	Vincent Bush* - William Aldridge*	17	1	Footscray United
3	71	Jack Giacomo* - William Aldridge	19	1	Sunrise
3	64	Salman Butt* - Blake Proud* - Fahad Aslam	5	1	Footscray United
3	61	William Aldridge* - Medhansh Bhosle	13	1	Brunswick
3	51	Vincent Bush* - William Aldridge	11	1	Footscray United
4	52	Blake Proud* - Adrian Betts	4	1	Powerhouse
5	54	Vincent Bush - Blake Proud* - Tarun Talwar*	11	1	Footscray United

#### **FIFTH ELEVEN**

<b>WICKET</b>	<b>P'SHIP</b>	BATTERS	ROUND	INN	OPPONENT
1	54	Archie Pearce - Vince Murphy*	1	1	Parkville District
2	67	Derek Dewey* - John Pearce	6	1	Emerald Hill
3	55	John Pearce* - Matthew Perkins	20	1	National
4	46	Thomas Watson* - Archie Pearce	4	1	Sacred Heart
5	113	John Pearce* - Joseph White	3	1	Reds
6	65	Jack Murphy* - Rufus Jones	20	1	National
7	25	Honey Raut - Xavier Murphy*	15	1	Emerald Hill
8	52*	Joseph White* - Kavirathna D Silva*	14	1	Reds
9	32	Matthew Perkins - Archie Jones*	16	1	Power House
10	59*	Archie Jones* - Tony Van Beek*	8	1	Reds

Note: The 10<sup>th</sup> wicket unbeaten stand of 59 between Archie Jones and Tony Van Beek bettered the previous record of 43 held by Archies's brother Rufus and Anuj Sharma also against the Thornbury Turf Strokers in 2021-22 for the 5<sup>th</sup> X1.

#### OTHER PARTNERSHIPS OF 50 RUNS AND OVER (5th XI)

<b>WICKET</b>	<b>P'SHIP</b>	BATTERS	ROUND	INN	<b>OPPONENT</b>
2	50	Vince Murphy - John Pearce*	15	1	Emerald Hill
3	53	Archie Pearce - Matthew Perkins*	19	1	Emerald Hill
5	103	John Pearce - Archie Pearce*	14	1	Reds
5	83	Rod Aldridge* - D Tiwari	5	1	South Yarra
5	55	Jack Murphy* - Archie Pearce	15	1	Emerald Hill
6	61	Jack Murphy* - Archie Pearce	11	1	South Yarra

#### **SIXTH ELEVEN**

WICKET	<b>P'SHIP</b>	BATTERS	ROUND	INN	OPPONENT
1	44	Henry Newing* - William Storrs	20	1	Moonee Valley
2	67	Gaurav Arora* - Yash Balyan	10	1	Moonee Valley
3	70	Yash Balyan - Rod Aldridge*	7	1	Moonee Valley
4	99	Rod Aldridge* - Rufus Jones	7	1	Moonee Valley
5	45	Rod Aldridge - Kavirathna D Silva*	7	1	Moonee Valley
6	71	Ammar Ulhaq* - Divyank Tiwari	4	1	Power House
7	37	Ammar Ulhaq - Farhan Ulhaq*	16	1	Flemington Colts
8	73	Farhan Ulhaq - Joseph White*	20	1	Moonee Valley
9	46	Jude Parsons* - Theodore Skate	16	1	Flemington Colts
10	22*	Jude Parsons* - Stefann Mathew*	20	1	Moonee Valley

#### OTHER PARTNERSHIPS OF 50 RUNS AND OVER (6th XI)

WICKET	P'SHIP	BATTERS	ROUND	INN	OPPONENT
2	54	Doug Skate* - Yash Balyan	18	1	Power House
4	51	Jack McLeod* - Gaurav Arora	3	1	Maribyrnong Park St Marys
6	58	Mahendra Reddy - Ashish Chandelia*	11	1	Melbourne City
8	64	Farhan Ulhaq* - Joseph White	14	1	Maribyrnong Park St Marys

#### SEVENTH ELEVEN

<b>WICKET</b>	<b>P'SHIP</b>	BATTERS	ROUND	INN	OPPONENT
1	84	Nicholas Blackmore - Mick Jumpertz*	7	1	Brunswick
2	127*	Nicholas Blackmore* - Lachlan Hopcraft* - Rik Brown*	16	1	Williamstown Colts
3	37	Matthew Perkins* - John Corrigan	13	1	Williamstown Colts
4	56	Greg Banova* - Jonathan Graham	20	1	Brunswick
5	107	Rik Brown* - Shivraj Bhosle	12	1	Sacred Heart
6	51	Rik Brown* - Tony Van Beek	12	1	Sacred Heart
7	56	Matthew Perkins* - Daniel Jumpertz	13	1	Williamstown Colts
8	60*	Rik Brown* - Paul Le Sueur*	8	1	Emerald Hill
9	31	Paul Le Sueur - Mick Jumpertz*	15	1	Flemington
10	43	Amit Malik* - Bede Mullan	7	1	Brunswick

Note:

The 1<sup>st</sup> wicket stand of 84 between Nicholas Blackmore and Mick Jumpertz bettered the previous record for the 1st wicket in the 7<sup>th</sup> X1of 75 between Rod and William Aldridge against Melbourne City in the 2020/21 season.

The unbeaten 2<sup>nd</sup> wicket stand of 127 between Nicholas Blackmore, Lachlan Hopcraft and Rik Brown bettered the previous record for the 2<sup>nd</sup> wicket in the 7<sup>th</sup> X1of 116 between William Aldridge and Scott McKean against the Reds in the 2020/21 season.

The 5<sup>th</sup> wicket stand of 107 between Rik Brown and Shivraj Bhosle bettered the previous record for the 5<sup>th</sup> wicket in the 7<sup>th</sup> X1of 75 between Jordan Pfeffer and Mark Ryan against Flemington Colts in the 2022/23 season.

The 7<sup>th</sup> wicket stand of 56 between Matthew Perkins and Daniel Jumpertz bettered the previous record for the 7<sup>th</sup> wicket in the 7<sup>th</sup> X1of 40 between Vinod Bagi and Mahendra Reddy against Melbourne Strikers in the 2022/23 season.

The unbeaten 8<sup>th</sup> wicket stand of 60 between Rik Brown and Paul Le Sueur equalled the record for the 8<sup>th</sup> wicket in the 7<sup>th</sup> X1 between Mahendra Reddy and Shivraj Bhosle against Racing Rugby in the 2022/23 season.

The 10<sup>th</sup> wicket stand of 43 between Amit Malik and Bede Mullan bettered the previous record for the 10<sup>th</sup> wicket in the 7<sup>th</sup> X1of 25 between Troy West and Sanjeev Sinha against Edinburgh in the 2021/22 season.

#### OTHER PARTNERSHIPS OF 50 RUNS AND OVER (7th XI)

<b>WICKET</b>	P'SHIP	BATTERS	ROUND	INN	OPPONENT
2	57	Amit Malik - Matthew Perkins*	13	1	Williamstown Colts
4	51	Rik Brown - Jonathan Graham*	19	1	Flemington
5	91*	Greg Banova* - Kavirathna D Silva*	20	1	Brunswick

#### **EIGHTH ELEVEN**

<b>WICKET</b>	P'SHIP	BATTERS	ROUND	INN	OPPONENT
1	35	William Storrs - Anuj Sharma*	15	1	Reds
2	74	Ashish Thakur* - Oliver Fortescue	4	1	TTS
3	94	Oliver Fortescue* - Alexander Cooper	10	1	Flemington Colts
4	81	Alexander Cooper - Steve Valenti*	11	1	Parkville District
5	52	Mohammad Ilyas Nadeem* - Jordan Pfeffer	3	1	Melbourne City
6	43	Michael Brennan - Anthony D'Alessandro*	18	1	TTS
7	65	Armaan Sen* - Mark Ryan	13	1	Brunswick
8	47	Ben Aldridge* - Mark Ryan	4	1	TTS
9	31	Ben Aldridge - Mark Ryan*	3	1	Melbourne City
10	30*	Mark Ryan* - Ewan Campbell*	16	1	Brunswick

Note:

The  $2^{nd}$  wicket stand of 74 between Ashish Thakur and Oliver Fortescue bettered the previous record for the  $2^{nd}$  wicket in the  $8^{th}$  X1of 68 between Theo Skate and Paul Sinclair against Emerald Hill last season.

The 4<sup>th</sup> wicket stand of 81 between Alexander Cooper and Steve Valenti bettered the previous record for the 4<sup>th</sup> wicket in the 8<sup>th</sup> X1of 33 between Zeeshan Ahmer against Emerald Hill last season.

The 7<sup>th</sup> wicket stand of 65 between Armaan Sen and Mark Ryan bettered the previous record for the 7<sup>th</sup> wicket in the 8<sup>th</sup> X1of 64 between Paul Sinclair and Matthew Perkins against Sacred Heart last season.

The 8<sup>th</sup> wicket stand of 47 between Ben Aldridge and Mark Ryan bettered the previous record for the 8<sup>th</sup> wicket in the 8<sup>th</sup> X1of 43 between Nick Blackmore and Mark Ryan against Sacred Heart last season.

The 9<sup>th</sup> wicket stand of 31 between Ben Aldridge and Mark Ryan bettered the previous record for the 9<sup>th</sup> wicket in the 8<sup>th</sup> X1of 23 between Nick Blackmore and Archie Pearce against Edinburgh last season.

The unbeaten 10<sup>th</sup> wicket stand of 30 between Mark Ryan and Ewan Campbell bettered the previous record for the 10<sup>th</sup> wicket in the 8<sup>th</sup> X1of 22 between Mahendra Reddy and Ramesh Bestha against South Yarra last season.

#### OTHER PARTNERSHIPS OF 50 RUNS AND OVER (8th XI)

WICKET	P'SHIP	BATTERS	ROUND	INN	OPPONENT
5	51	Steve Valenti* - Mohammad Ilyas Nadeem	11	1	Parkville District

## **BEST SENIOR BATTING PARTNERSHIPS FOR EACH WICKET**

### OVER ALL ELEVENS

318	1st	DS Pizzey (161*) / JJ Perkins (159)	Vs. Flemington	MCA C North	4th Eleven	2019/20
173*	2nd	JD Cofield (101*) / IJ Robertson (56*)	Vs. Reds	MCA C Grade	4th Eleven	2008/09
244	3rd	W Madden (71*) / SB Crimmins (140)	Vs. Burnley CYMS	MCA B Grade	3rd Eleven	2018/19
219	4th	AM Brodie (202*) / DG Wright (69)	Vs. Highett	Senior A1	1st Eleven	2002/03
174	5th	G Newing (97*) / H Sinha (51*)	Vs. Parkville District	MCA D Grade	6th Eleven	2022/23
134	6th	TE Archbold (163) / MB Walshe (36)	Vs. Seddon	North C1	3rd Eleven	2002/03
138*	7th	TE Archbold (86*) / DJ Shirley (75*)	Vs. Spotswood	Senior A2	2nd Eleven	2002/03
126	8th	JE Moran (91) / AR Paulett (41)	Vs. Keilor	Senior Div.	1st Eleven	2003/04
110*	9th	KR Spargo (80) / AJ Steward (29)	Vs. Altona North	North B	2nd Eleven	1993/94
107	10th	SD Vance (38*) / MA Stringer (62)	Vs. Sunshine Druids	Snr Cntrl 2nds	2nd Eleven	2008/09

#### **FIRST ELEVEN**

177	1st	M Sivakumar (84) / A Avraam (107*)	Vs. Indigos	MCA A Grade	2022/23
151	2nd	JG Pearce (72) / SJ Womersley (87)	Vs. Highett	Senior A1	1997/98
185*	3rd	Y Iqbal (104*) / JS Godrich (76*)	Vs. Powerhouse	MCA A Grade	2014/15
219	4th	AM Brodie (202*) / DG Wright (69)	Vs. Highett	Senior A1	2002/03
167*	5th	SG Moloney (107) / CT Smith (55)	Vs. Flemington Kensington	North A	1986/87
116	6th	W Mott (58) / J McCartney (68)	Vs. Monash University	MCA A Grade	2016/17
99	7th	MG Malatt (29) / SG Moloney (94)	Vs. Flemington Kensington	North A1	1994/95
126	8th	JE Moran (91) / AR Paulett (41)	Vs. Keilor	Senior Div	2003/04
70	9th	PT Wayman (41) / TD Woolcock (26)	Vs. Newport East	North A	1978/79#
82	10th	JE Moran (81) / KJ Rodgers (22*)	Vs. Old Essendon Grammar	Senior Div	2003/04

### SECOND ELEVEN

167	1st	LA La Fontaine (103) / IJ Robertson (54)	Vs. Sunshine Druids	Snr Cntrl 2nds	2007/08
153	2nd	DP Biggs (99) / DS Baker (64)	Vs. Chelsea	Senior 2nds	2003/04
176*	3rd	JV Harrington (62*) / JD Cofield (112*)	Vs. Nth Caulfield/Glenhuntly	Senior A2	2002/03
192	4th	SB Crimmins (178) / IR Gilbert (72)	Vs. Hoppers Crossing	Senior A2	2002/03#
168	5th	AN Skate (83) / N Demelis (126)	Vs. Bentleigh	MCA A Res	2015/16
92	6th	JG Pearce (50) / KJ Rodgers (44)	Vs. South Caulfield	Senior 2nds	2003/04
138*	7th	TE Archbold (86*) / DJ Shirley (75*)	Vs. Spotswood	Senior A2	2002/03
84	8th	C. Kent (40) / AH Phillips (74*)	Vs. Coles Sharks	MCA A Res	2014/15§
110*	9th	KR Spargo (80) / AJ Steward (29)	Vs. Altona North	North B	1993/94
107	10th	SD Vance (38*) / MA Stringer (62)	Vs. Sunshine Druids	Snr Cntrl 2nds	2008/09

### THIRD ELEVEN

157	1st	DJ Skate (102) / A. Avraam (65)	Vs. Reds	MCA B Grade	2017/18^
164	2nd	M Porter (67*) / DJ Skate (97)	Vs. Sacred Heart	MCA C Grade	2019/20
244	3rd	SB Crimmins (140) / W Madden (71*)	Vs. Burnley CYMA	MCA B Grade	2018/19
168	4th	DG Wooles (144) / BJ Wild (95)	Vs. Spotswood	North C1	1999/00§
130	5th	M Grose (141*) / S Ali (53)	Vs. Ashwood	MCA B Grade	2018/19
134	6th	TE Archbold (163) / MB Walshe (36)	Vs. Seddon	North C1	2002/03
129	7th	IK Kalubovila (100*) / AJ Steward (33)	Vs. Flemington	North C2	2006/07
111*	8th	J. Rubio (36) / RR Gration (61)	Vs. Royal Park Brunswick	North C	1983/84
65	9th	JR Marriott (35) / SR Zelez (12)	Vs. Hoppers Crossing	North C2	2006/07
57*	10th	S Dommety (41*) / AH Phillips (24*)	Vs. Maribyrnong Pk St Mar	ys MCA B Grade	2022/23

## FOURTH ELEVEN

318	1st	DS Pizzey (161*) / JJ Perkins (159)	Vs. Flemington	MCA C North	2019/20
173*	2nd	JD Cofield (101*) / IJ Robertson (56*)	Vs. Reds	MCA C Grade	2008/09
128	3rd	DJ Haines (42) / BJJ O'Reilly (76)	Vs. Flemington	North C2	2003/04
178	4th	RD Clancy (110) / JG Pearce (92)	Vs. Reds	MCA C Grade	2008/09
149	5th	PG Sinclair (77) / MJ Perkins (73)	Vs. East Malvern Tooronga	MCA D Grade	2012/13
109	6th	S Newing (57) / RJ Phelps (51)	Vs. Carnegie	MCA D Grade	2013/14
100*	7th	RJ Phelps (71*) / JJ Perkins (20*)	Vs. Old Camberwell Gram	MCA C North	2016/17
74	8th	G Arnold (45*) / MJ Merrigan (31)	Vs. Sacred Heart	MCA D Grade	2012/13
63	9th	SQ Reza Ali (23) / PA Bernays (20)	Vs. Parkville District	North C2	2003/04
56	10th	JG Pearce (46*) / M Ragavan (24)	Vs. Parkville District	MCA C North	2020/21

### FIFTH ELEVEN

161	1st	J Corrigan (70) / M Sagoe-Crentsil (80)	Vs. South Yarra	MCA D Sun Grade	2015/16
114	2nd	RJ Phelps (57) / LA La Fontaine (56)	Vs. South Yarra	MCA D Sun Grade	2015/16
112	3rd	V Murphy (47) / DS Pizzey (72)	Vs. Carnegie	MCA D Grade	2016/17
114	4th	KD Silva (134) / J Douglas (22)	Vs. South Yarra	MCA D Sun Grade	2015/16
147*	5th	DS Pizzey (165*) / E Pizzey (14*)	Vs. Power House	MCA D Grade	2016/17
79*	6th	H Raut (39*) / J Allen (28*)	Vs. Reds	MCA C North	2022/23
69	7th	V Bush (61) / M Ragavan (37)	Vs. Maccabi Ajax	MCA C Sun Grade	2021/22
67*	8th	S Paleri (47*) / A Chapman (24*)	Vs. Sacred Heart	MCA D Grade	2016/17
46*	9th	X Murphy (44*) / J White (13*)	Vs. Reds	MCA C North	2022/23
59*	10th	A Jones (50*) / T Van Beek (18*)	Vs. Reds	MCA C Grade	2023/24

## SIXTH ELEVEN

117*	1st	R Aldridge (42*) / WT Aldridge (43*) / MJ Perkins	s (21*) Vs. Flemington	MCA D Grade	2021/22
103	2nd	V Murphy (35) / MJ Perkins (57*)	Vs. Parkville District	MCA D Grade	2021/22
144	3rd	A Singh (88) / D Silva (91)	Vs. Burnley CYMS	MCA D Sun Grade	2019/20
124	4th	KD Silva (96) / S Paleri (90)	Vs. Carnegie	MCA D Sun Grade	2017/18
174	5th	G Newing (97*) / H Sinha (51*)	Vs. Parkville District	MCA D Grade	2022/23
91	6th	S McKean (72) / N Sridhar (26)	Vs. Brunswick	MCA D Grade	2020/21
50	7th	M Reddy (36) / F Shaik (23)	Vs. Canterbury	MCA D Sun Grade	2018/19
93	8th	V Murphy (47) / M Ryan (51)	Vs. Reds	MCA D Grade	2020/21
63	9th	S Paleri (91*) / S Nandury (28)	Vs. Thornbury Turf Strokers	MCA D Sun Grade	2017/18
45	10th	M Harris (23*) / S Sinha (21)	Vs. Melbourne City	MCA D Grade	2022/23

### SEVENTH ELEVEN

84	1st	N Blackmore (43) / M Jumpertz (29)	Vs. Brunswick	MCA D Grade	2023/24
127*	2nd	N Blackmore (51*) / L Hopcraft (51*) / R Brown (19*)	Vs. Williamstown Colts	MCA D Grade	2023/24
64	3rd	S McKean (43) / Daniel Shepherd (22)	Vs. Edinburgh	MCA D Sun Grade	2020/21
100*	4th	R Aldridge (80*) / J Sadler (36*) / J Watson (6*)	Vs. Donvale	MCA D Sun Grade	2019/20
107	5th	R Brown (100*) / S Bhosle (34)	Vs. Sacred Heart	MCA D Grade	2023/24
72	6th	L Allman (67) / M Ryan (16)	Vs. Racing Rugby Melbourn	neMCA D Sun Grade	2022/23
56	7th	MJ Perkins (101*) / D Jumpertz (28)	Vs. Williamstown Colts	MCA D Grade	2023/24
60*	8th	M Reddy (29*) / S Bhosle (23*)	Vs. Racing Rugby Melbourn	neMCA D Sun Grade	2022/23
60*	8th	R Brown (45*) / P Le Sueur (12*)	Vs. Emerald Hill	MCA D Grade	2023/24
51	9th	J Ryan (38*) / M Ryan (15)	Vs. Edinburgh	MCA D Sun Grade	2022/23
43	10th	A Malik (59*) / B Mullan (1)	Vs. Brunswick	MCA D Grade	2023/24

### EIGHTH ELEVEN

42	1st	G Newing (6) / G Arora (29)	Vs. South Yarra	MCA D Grade	2022/23
74	2nd	A Thakur (51) / O Fortescue (33)	Vs. Thornbury Turf Strokers	MCA D Sun Grade	2023/24
153	3rd	G Newing (57*) / JG Pearce (99)	Vs. Youlden Parkville Navy	MCA D Grade	2022/23
81	4th	A Cooper (24) / S Valenti (90*)	Vs. Parkville District	MCA D Sun Grade	2023/24
108	5th	O Fortescue (54) / Z Ahmer (40*) / R Brown (23*)	Vs. Melbourne City	MCA D Grade	2022/23
62	6th	Z Ahmer (57*) / O Fortescue (24)	Vs. South Yarra	MCA D Grade	2022/23
65	7th	A Sen (39) / M Ryan (27)	Vs. Brunswick	MCA D Sun Grade	2023/24
47	8th	B Aldridge (16) / M Ryan (25)	Vs. Thornbury Turf Strokers	MCA D Sun Grade	2023/24
31	9th	B Aldridge (6) / M Ryan (29*)	Vs. Melbourne City	MCA D Sun Grade	2023/24
30*	10th	M Ryan (38*) / E Campbell (2*)	Vs. Brunswick	MCA D Sun Grade	2023/24

### OTHER PARTNERSHIPS OF 100 AND OVER

170* 1st	BP Maplestone (101*) / G. Whitson (45*)	Vs. Aberfeldie Park	North E	4th Eleven	1998/99
164 1st	V Bush (124*) / JJ Perkins (88)	Vs. Sunrise	MCA B Sunday	4th Eleven	2023/24
161 1st	JD Cofield (110) / SA Jones (42)	Vs. Flemington	North D1	4th Eleven	2006/07
156* 1st	S Rout (60*) / DJ Dewey (72*)	Vs. Powerhouse	MCA A Reserve	2nd Eleven	2021/22
148* 1st	S Rout (53*) / AJ Ross (74*)	Vs. South Yarra	MCA A Reserve	2nd Eleven	2020/21
145 1st	DJ Skate (63) / DP Biggs (50) / BA Coffey (28)	Vs. McKinnon	Senior Div	1st Eleven	2006/07
143 1 141 1st	D. Heddle (71) / J Murtagh (84*)	Vs. Flemington Colts	MCA A Grade	1st Eleven	2017/18
141 1st 143 1st	WT Aldridge (53*) / F Newing (79)	Vs. Maribyrnong Park St Marys	MCA B Sunday	4th Eleven	2022/23
143 1st	JG Pearce (49) / M Grose (83)	Vs. Indigos	MCA B Grade	3rd Eleven	2018/19
137 1st	IJ Robertson (112*) / W Mwayenga (67)	Vs. Carnegie	MCA C Grade	4th Eleven	2018/19
137 1st 136 1st	E. Muscella (59) / ID Graham (54)	Vs. Old Paradians	North C	3rd Eleven	1983/84
136 1st	DJ Dewey (82) / AJ Steward (73)	Vs. Carnegie	MCA C Grade	3rd Eleven	2009/10
135 1st	W Daniell (74) / G Diciero (50)	Vs. Indigos	MCA A Reserve	2nd Eleven	2003/10
133 1st 131 1st	SPB Ovenden (99) / DJ Haines (46)	Vs. Royal Park / Brunswick	North C2	4th Eleven	2014/13
131 1st 130 1st	MC Trotter (52) / AF Focken (86)	Vs. Altona North	Senior A2	2nd Eleven	1997/98
130 1st 127 1st	S Rout (71) / A Ross (100*)	Vs. Parkville District	MCA A Reserve	2nd Eleven	2023/24
127 1st 127 1st	G. Gamble (56) / JD Cofield (67)		North D	3rd Eleven	1991/92
127 1st 126 1st		Vs. Ajax		1st Eleven	2002/03
	JE Moran (106) / DP Biggs (36)	Vs. Glenroy Amateurs	Senior A1		2002/03
126 1st 125 1st	DS Pizzey (110*) / R Wandel (48)	Vs. Flemington Colts	MCA C North	5th Eleven	2022/23
	TJ Young (64) / L Mitchell (67)	Vs. Royal Park / Brunswick	VTCA T20	T20 Eleven	
	SA Jones (45) / PJ Carroll (122*)	Vs. Seddon	North C2	4th Eleven	2002/03
122 1st	SB Crimmins (66) / PG Sinclair (52)	Vs. Glenroy Amateurs	Senior A1	1st Eleven	2001/02
121 1st	S Rout (38) / Asheet Tak (83)	Vs. Burnley CYMS	MCA A Reserve	2nd Eleven	2023/24
117 1st	DJ Haines (39) / DA Lane (88)	Vs. Spotswood	North C1	3rd Eleven	2000/01
117* 1st	R Aldridge (42*)/WT Aldridge (43*)/MJ Perkins (21*)	Vs. Flemington	MCA D Grade	6th Eleven	2020/21
117 1st	AJ Steward (53) / MJ Perkins (90)	Vs. Monash University	MCA D Grade	4th Eleven	2015/16
115 1st	R. Jones (64) / PT Wayman (46)	Vs. St. Bernards	North A	1st Eleven	1981/82
114 1st	JG Pearce (66*) / DS Pizzey (41)	Vs. Sacred Heart	MCA C Grade	3rd Eleven	2014/15
113 1st	RE Chapman (40) / JP Iverson (52)	Vs. Spotswood	North D	3rd Eleven	1989/90
111 1st	SJ Womersley (68) / BA Coffey (40)	Vs. Glenroy	North A	1st Eleven	1993/94
110 1st	AR Hodder (48) / DP Biggs (75)	Vs. Parkville District	North A2	2nd Eleven	1995/96
110 1st	J. Davies (47) / RR Gration (54)	Vs. Werribee	North D	3rd Eleven	1979/80
109 1st	Asheet Tak (60) / A Ross (77)	Vs. Melbourne City	MCA A Reserve	2nd Eleven	2023/24
109 1st	DP Biggs (46) / DJ Skate (64)	Vs. Chelsea	Senior Div	1st Eleven	2005/06
107 1st	AF Focken (38) / IJ Robertson (57)	Vs. Parkville District	North C	3rd Eleven	1998/99
107 1st	JE Moran (94) / AR Paulett (34)	Vs. Highett	Senior A1	1st Eleven	1999/00
107 1st	IJ Robertson (69)/ RM Dwyer (19)	Vs. Melbourne City	MCA C Grade	3rd Eleven	2012/13

106	14	C. Camble (24) / D. Dragagnale (64)	Va Ctata Dault	North D	On d Eleven	1000/00
106	1st	G. Gamble (24) / P. Bragagnolo (64)	Vs. State Bank	North B	2nd Eleven	1989/90
106	1st	GA Anderson (27) / DP Biggs (72)	Vs. Keilor	North A2	2nd Eleven	1994/95
105	1st	D. Moloney (70) / JH Ryan (29)	Vs. Newport East	North C	3rd Eleven	1992/93
105	1st	D. Heddle (68) / E Miller (69)	Vs. Monash University	MCA A Grade	1st Eleven	2016/17
103	1st	M Khan (59) / M Bhosle (48)	Vs. Brunswick	MCA B North	3rd Eleven	2023/24
103	1st	DJ Skate (62) / AJ Ross (55)	Vs. Carnegie	MCA C Grade	3rd Eleven	2019/20
103	1st	KE Sutherland (64) / RL Marks (54)	Vs. Williamstown CYMS	Senior Div	1st Eleven	2009/10
103	1st	MJ Perkins (50*) / JG Pearce (76)	Vs. Burnley CYMS	MCA D Grade	4th Eleven	2013/14
103	1st	CM Brown (56) / AR Paulett (66)	Vs. Royal Park / Brunswick	Senior A2	2nd Eleven	1996/97
102	1st	AJ Steward (65) / DJ Dewey (52)	Vs. Parkville District	MCA C Grade	3rd Eleven	2009/10
101	1st	DJ Dewey (43) / AJ Steward (47)	Vs. Parkville District	MCA C Grade	3rd Eleven	2009/10
101	1st	GH Perraton (54) / S. Hibbert (45)	Vs. La Trobe University	North A	1st Eleven	1984/85
101	1st	M Rush (59) / T Patterson (51)	Vs. Barnawartha North	MCA D Grade	4th Eleven	2012/13
163	2nd	JT Altus (105) / RG Degnan (60)	Vs. Old Paradians	North C2	4th Eleven	2002/03
160	2nd	PT Sinclair (97) / G. Gamble (53)	Vs. Flemington Kensington	North D	3rd Eleven	1991/92#
154	2nd	GP Smith (42) / BJJ O'Reilly (103)	Vs. Old Essendon Grammar	North C	3rd Eleven	1994/95
151	2nd	DG Wooles (74) / BJ Wild (90)	Vs. Sunshine YCW	North C1	3rd Eleven	1999/00
146	2nd	D Heddle (60) /TR Watson (75)	Vs. Power House	MCA A Reserve	2nd Eleven	2016/17
151	2nd	DA Blake (82) / DA Lane (69)	Vs. Seddon	North C1	3rd Eleven	2000/01
143	2nd	J McCartney (71) / Y Iqbal (79)	Vs. Carnegie	MCA A Grade	1st Eleven	2014/15
138	2nd	IJ Robertson (94) / OB Jones (64)	Vs. Maccabi Ajax	MCA C Grade	3rd Eleven	2011/12
127	2nd	BT Usher (40) / P. Bragagnolo (84)	Vs. Newport East	North B	2nd Eleven	1989/90
127	2nd	E Smith (88) / E Miller (62)	Vs. Monash Uni	MCA A Grade	1st Eleven	2015/16
123	2nd	AN Skate (79) / RL Marks (61)	Vs. Melbourne HS Old Boys	South Div	1st Eleven	2010/11
123	2nd	G Diciero (72) / AN Skate (57*)	Vs. Parkville Districts	MCA A Reserve	2nd Eleven	2016/17
119	2nd	JG Pearce (76) / TR Watson (79)	Vs. Ashwood	MCA B Grade	3rd Eleven	2018/19
118	2nd	PG Sinclair (63) / SJ Womersley (69*)	Vs. Watsonia	Senior A1	1st Eleven	1996/97
118	2nd	ID Graham (70) / LJ Aylward (46)	Vs. La Trobe University	North B	2nd Eleven	1980/81
117	2nd	DJ Skate (84) / JG Pearce (26*)	Vs. Melbourne Falcons	MCA B Grade	3rd Eleven	2017/18
117	2nd	A Avraam (86) / TR Watson (49)	Vs. Royal Park Reds	MCA A Reserve	2nd Eleven	2018/19
116	2nd	W Aldridge (35) / S McKean (77)	Vs. Reds	MCA D Sunday	7th Eleven	2020/21
115	2nd	TJ Collits (59) / LJ Clancy (47)	Vs. Ajax	North D	3rd Eleven	1987/88
114	2nd	W Daniell (180*) / PG Sinclair (28)	Vs. Burnley CYMS	MCA D Grade	4th Eleven	2014/15
114	2nd	RJ Phelps (57) / LA La Fontaine (56)	Vs. South Yarra	MCA D Grade	5th Eleven	2015/16
113	2nd	M Grose (54) / R Parker (80)	Vs. Powerhouse	MCA C Grade	3rd Eleven	2019/20
113	2nd	AJ Sharrock (46) / AF Morrison (108*)	Vs. Newport East	Senior A2	2nd Eleven	1997/98
112	2nd	Aneesh Tak (58) / V Bush (61)	Vs. Emerald Hill	MCA B Grade	3rd Eleven	2022/23
110	2nd	BJJ O'Reilly (86) / J Challis (40)	Vs. State Bank	North A	1st Eleven	1987/88
110	2nd	DM Gallagher (82) / DL Callinan (56)	Vs. Reds	MCA D Grade	4th Eleven	2009/10

100 2 1	GIA 1 11/60\ / D. II 1 (75)		11G1 P G 1	f.1. 771	2017/10
108 2nd	CJ Markwell (69) / D Vaughan (75)	Vs. Sacred Heart	MCA D Grade	5th Eleven	2017/18
107 2nd	M Sivakumar (105) / A Avraam (65*)	Vs. Royal Park Reds	MCA A Grade	1st Eleven	2023/24
107 2nd	JJ Perkins (84) / W Aldridge (46)	Vs. Moonee Valley	MCA B Sunday	4th Eleven	2023/24
105 2nd	Dan Shepherd (127) / A Tucker (17)	Vs. Indigos	MCA B North	3rd Eleven	2023/24
105 2nd	ID Graham (48) / B. Fry (60)	Vs. Werribee	North B	2nd Eleven	1981/82
105 2nd	GH Perraton (50) / CW Hudson (45)	Vs. La Trobe University	North B	2nd Eleven	1985/86
105 2nd	D Heddle (57) / E Smith (59*)	Vs. Burnley CYMS	MCA A Grade	1st Eleven	2015/16
103 2nd	V Murphy (35) / MJ Perkins (57*)	Vs. Parkville District	MCA D Grade	6th Eleven	2021/22
100 2nd	DP Biggs (47) / DG Wright (68)	Vs. Mentone	Senior Div	1st Eleven	2004/05
100 2nd	ZA Cameron (44) / DJ Tettman (55)	Vs. Williamstown CYMS	Senior 2nds	2nd Eleven	2009/10
100 2nd	A Avraam (47) / SB Crimmins (60)	Vs. Sacred Heart	MCA B Grade	3rd Eleven	2016/17
179 3rd	PG Sinclair (102) / SJ Womersley (107*)	Vs. Old Essendon Grammarians	Senior A1	1st Eleven	1996/97
150 3rd	M Porter (72) / DJ Skate (89)	Vs. Indigos	MCA A Reserve	2nd Eleven	2018/19
148 3rd	Y Iqbal (161) / JS Godrich (65)	Vs. Parkville Districts	MCA A Grade	1st Eleven	2014/15
147 3rd	JD Cofield (100*) / PJ Hodgson (70)	Vs. Old Paradians	North C1	3rd Eleven	2001/02
133 3rd	GB Hotton (38) / PA Dudderidge (86)	Vs. Glenroy Amateurs	North A	1st Eleven	1992/93
132 3rd	B. Fry (44) / GH Perraton (86)	Vs. Old Essendon Grammarians	North A	1st Eleven	1978/79
130 3rd	AL Wilson (120*) / J Vaughan (59)	Vs. Indigos	MCA A Grade	1st Eleven	2022/23
128 3rd	DA Clements (120) / DP Biggs (59)	Vs. Seddon	Senior A2	2nd Eleven	2000/01
123 3rd	PF Staindl (67) / LJ Clancy (51)	Vs. Royal Park Brunswick	North D	3rd Eleven	1985/86
123 3rd	AR Paulett (70) / W. Mwayenga (78)	Vs. Tullamarine	North Div	1st Eleven	2011/12
122 3rd	DJ Shirley (73) / IJ Robertson (54)	Vs. Old Essendon Grammarians	North C2	3rd Eleven	2003/04
122 3rd	J Sadler (51) / DS Pizzey (82)	Vs. Gunbower United	MCA C Grade	4th Eleven	2018/19
121 3rd	AM Brodie (68) / BJ Wild (62)	Vs. Seddon	Senior A2	2nd Eleven	2001/02
120 3rd	JJ Perkins (102) / GD Banova (31)	Vs. South Yarra	MCA C Grade	4th Eleven	2018/19
119 3rd	GH Moloney (74) / C. Macrae (45)	Vs. Highett	Senior Div	1st Eleven	1973/74
118 3rd	AM Brodie (79) / AJ Fowler (74*)	Vs. Melbourne HS Old Boys	Snr Central	2nd Eleven	2005/06
117* 3rd	Y Iqbal (77*) / JS Godrich (51*)	Vs. South Yarra	MCA A Grade	1st Eleven	2014/15
117 3rd	E Miller (33) / Y Iqbal (89)	Vs. South Yarra	MCA A Grade	1st Eleven	2014/15
113 3rd	GH Perraton (66) / B. Fry (40)	Vs. Old Paradians	North A	1st Eleven	1978/79
111 3rd	AL Wilson (71) / J Vaughan (51)	Vs. Emerald Hill	MCA A Grade	1st Eleven	2022/23
110 3rd	DP Biggs (78) / AM Brodie (72)	Vs. Royal Park Brunswick	Senior A1	1st Eleven	2002/03
109 3rd	SJ Johnson (54*) / RL Marks (56)	Vs. Royal Park Brunswick	North	1st Eleven	2012/13
107 3rd	D Heddle (43*) / S Rana (67)	Vs. Yarra United	MCA A Grade	1st Eleven	2019/20
107 3rd	L. Tennant (35) / X. Tanner (66)	Vs. Royal Park Brunswick	North A	1st Eleven	1983/84
106 3rd	L Mitchell (167*) / J Lane (26)	Vs. Seddon	North A2	2nd Eleven	2013/14
106 3rd	M Porter (65) / DJ Skate (71)	Vs. Indigos	MCA A Reserve	2nd Eleven	2018/19
104 3rd	V Murphy (55) / J Murphy (53)	Vs. Melbourne City	MCA D Grade	6th Eleven	2022/23
103 3rd	A Sriram (66*) / O Panozzo (49)	Vs. Flemington	MCA C North	4th Eleven	2019/20
		-			

103* 3rd	A Ross (69*) / JJ Perkins (76*)	Vs. Melbourne Falcons	MCA A Reserve	2nd Eleven	2023/24
103 3rd	SJ Womersley (60) / JA Henry (52)	Vs. Beaumaris	Senior A1	1st Eleven	1997/98
107 3rd	S Godbole (105*) / V Bush (45)	Vs. National	MCA A Grade	1st Eleven	2023/24
102 3rd	MD Hotton (45) / MJ McIntosh (57)	Vs. Williamstown CYMS	Senior Div	1st Eleven	2009/10
101 3rd	PJ O'Dwyer (57) / AR Hodder (38)	Vs. Strathmore	North A2	2nd Eleven	1994/95
101 3rd	TJ Young (52) / L Mitchell (55)	Vs. Sunshine Druids	North A1	1st Eleven	2013/14
100 3rd	GP Wriedt (58) / PA Dudderidge (28)	Vs. Hoppers Crossing	North A	1st Eleven	1992/93
100 3rd	GH Moloney (84) / TD Woolcock (16)	Vs. Frankston	Senior Div	1st Eleven	1973/74
100 3rd	Y Iqbal (130) / C Courtney (45)	Vs. Burnley CYMS	MCA A Grade	1st Eleven	2014/15#
100 3rd	D Heddle (89) / W Madden (67)	Vs. Sacred Heart	MCA A Grade	1st Eleven	2018/19
156 4th	TJ Young (114) / B Matthews (79*)	Vs. St Andrews	North A1	1st Eleven	2013/14
145 4th	SB Crimmins (74) / IR Gilbert (101*)	Vs. Sunshine United	Senior A2	2nd Eleven	2002/03§
137 4th	J. Farrell (56) / AJ Sharrock (69)	Vs. Hoppers Crossing	North A1	1st Eleven	1995/96§
136 4th	SJ Chappell (64) / A Langmaid (89)	Vs. Seddon	North C2	3rd Eleven	2007/08
135 4th	KP Steinmuller (117) / GC Down (29)	Vs. Yarraville Club	North C2	4th Eleven	2002/03
135 4th	S Godbole (116) / D Heddle (40)	Vs. National	MCA A Grade	1st Eleven	2020/21
134 4th	G Coverdale (52) / T Kabier (87)	Vs. National	MCA A Grade	1st Eleven	2021/22
133 4th	AJ Sharrock (49) / BJJ O'Reilly (69)	Vs. Flemington Kensington	North A2	2nd Eleven	1995/96
129 4th	CA Hutton (65) / DA Harris (63)	Vs. Old Paradians	North E	4th Eleven	1998/99
122 4th	J. Rubio (37) / G. Scott (81)	Vs. North Carlton	North D	3rd Eleven	1979/80
120 4th	PJ O'Dwyer (71) / MC Trotter (63)	Vs. Aberfeldie	North B1	3rd Eleven	1996/97
118 4th	L Mitchell (167*) / G Arnold (23)	Vs. Seddon	North A2	2nd Eleven	2013/14
118 4th	S Godbole (76) / D Heddle (47)	Vs. Sacred Heart	MCA A Grade	1st Eleven	2020/21
117 4th	T Talwar (57) / KDK Silva (71*)	Vs. YP McAlister	MCA D Sunday	6th Eleven	2019/20
114 4th	KD Silva (134) / J Douglas (22)	Vs. South Yarra	MCA D Grade	5th Eleven	2015/16
112 4th	D Tiwari (72) / V Srinivasan (52)	Vs. Flemington	MCA C North	5th Eleven	2022/23
110 4th	GH Moloney (57) / P. Wayman (48)	Vs. Brunswick District	Senior Div	1st Eleven	1973/74
109* 4th	AM Brodie (33*) / PJ Hodgson (79*)	Vs. Sunshine United	Senior A1	1st Eleven	2002/03§
108 4th	GH Moloney (52) / RR Gration (49)	Vs. Spotswood	North C	3rd Eleven	1984/85
107 4th	B. Fry (52) / N. Challis (51)	Vs. Carnegie	Senior 2nds	2nd Eleven	1977/78
106 4th	N Demelis (102)/ LR McBrien (36)	Vs. Footscray United	North Seconds	2nd Eleven	2012/13
106 4th	DM Kirby (85) / AJ Waddell (44)	Vs. Hoppers Crossing	North C2	4th Eleven	2000/01
105 4th	C Courtney (76) / Cal Kent (45)	Vs. Coles Sharks	MCA A Reserve	2nd Eleven	2014/15§
104 4th	GH Moloney (64) / C. Macrae (37)	Vs. Glenhuntly	Senior Div	1st Eleven	1974/75
104* 4th	PT Wayman (56) / CT Smith (46)	Vs. Flemington Kensington	North A	1st Eleven	1980/81
102 4th	SJ Womersley (103*) / AJ Sharrock (49)	Vs. Altona North	Senior A1	1st Eleven	1997/98
101 4th	G Preston (34) / BJJ O'Reilly (91)	Vs. Spotswood	North A	1st Eleven	1986/87
100 4th	R Woodburn (68) / W Mott (80)	Vs. Yarra United	MCA A Grade	1st Eleven	2016/17
167* 5th	SG Moloney (107) / CT Smith (55)	Vs. Flemington Kensington	North A	1st Eleven	1986/87

165 5th	BL Gunn (104) / R. Kelly (53)	Vs. Flemington Kensington	North B	2nd Eleven	1985/86
163 5th	BJJ O'Reilly (95) / X. Tanner (66)	Vs. Kensington District	North A	1st Eleven	1984/85
137 5th	S Noss (99*) / KD Silva (80)	Vs. Carnegie	MCA D Grade	5th Eleven	2015/16§
130 5th	SG Moloney (50) / LG Myles (76)	Vs. South Yarra	North A1	1st Eleven	1994/95
128 5th	B. Wayman (65) / L. Tennant (56)	Vs. Old Paradians	North A	1st Eleven	1983/84
124* 5th	GH Moloney (79) / R. Nicholson (53)	Vs. Royal Park	Senior Div	1st Eleven	1974/75
123 5th	Y Iqbal (132) / JS Godrich (55)	Vs. Yarra United	MCA A Grade	1st Eleven	2014/15
122* 5th	DA Lane (121*) / SPB Ovenden (58*)	Vs. Parkville District	North E	4th Eleven	1998/99
120 5th	PT Wayman (64) / W. Parker (51)	Vs. Kensington United	North A	1st Eleven	1979/80
119* 5th	JD Cofield (141*) / BJ Wild (50*)	Vs. Albion	North C1	3rd Eleven	1999/00
118 5th	R. Jakobi (53) / GH Perraton (62)	Vs. Newport	North A	1st Eleven	1979/80
116 5th	T Talwar (42) / A Singh (74)	Vs. Donvale	MCA D Sun	6 <sup>th</sup> Eleven	2019/20
113 5th	J Pearce (81*) J White (43)	Vs. Reds	MCA C Grade	5th Eleven	2023/24
113 5th	SB Crimmins (93) / PJ O'Dwyer (52*)	Vs. Parkville District	North C	3rd Eleven	1998/99
112 5th	BP Maplestone (88) / NJ Merrigan (17)	Vs. Aberfeldie	North C2	4th Eleven	2005/06
110 5th	SA Liuzzi (77) / GC Down (29*)	Vs. Spotswood	North C2	4th Eleven	2002/03
108 5th	A Kayser (79) / N Demelis (70)	Vs. Flemington Colts	MCA A Reserve	2nd Eleven	2015/16#
107 5th	BJJ O'Reilly (72) / GH Moloney (35)	Vs. Newport East	North A	1st Eleven	1981/82#
106 5th	JG Pearce (54) / AR Paulett (68)	Vs. Chelsea	Senior A2	2nd Eleven	2001/02
103 5th	J Pearce (68) A Pearce (54)	Vs. Reds	MCA C Grade	5th Eleven	2023/24
103 5th	GH Moloney (46) / R. Nicholson (55)	Vs. Brunswick United	Snr. Div	1st Eleven	1974/75
101* 5th	DM Kirby (102*) / JD Cofield (59*)	Vs. Spotswood	North C	3rd Eleven	1998/99
101 5th	TD Woolcock (38) / B. Lake (57)	Vs. Glenhuntly	Snr. Div	1st Eleven	1972/73
101 5th	M. Birch (34) / TD Woolcock (55)	Vs. Old Essendon Grammar	North B	2nd Eleven	1978/79
100 5th	PJ O'Dwyer (38) / CT Smith (56)	Vs. South Yarra	North B	2nd Eleven	1992/93
115* 6th	BJJ O'Reilly (63) / E. Muscella (45)	Vs. Newport East	North A	1st Eleven	1984/85
108 6th	GH Moloney (29) / A. Smith (73)	Vs. Royal Park Brunswick	North D	3rd Eleven	1988/89
106 6th	SG Moloney (66) / LG Myles (35)	Vs. Hoppers Crossing	North A1	1st Eleven	1995/96
105 6th	IJ Robertson (102) / MR Theobald (24)	Vs. Sacred Heart	MCA D Grade	4th Eleven	2009/10
102 6th	KD Silva (107) C Markwell (10)	Vs. Reds	MCA C North	4th Eleven	2016/17
130* 7th	CT Smith (52) / R. Kelly (73)	Vs. Kensington District	North B	2nd Eleven	1985/86
118 7th	N. McRae (55) / BL Gunn (57)	Vs. Nth Caulfield Glenhuntly	Senior 2nds	2nd Eleven	1976/77
117 8th	KR Spargo (45) / GH Moloney (70)	Vs. Seddon	North A	1st Eleven	1981/82
100 9th	RD Clancy (70) / A. Aylward (23)	Vs. Newport	North B	2nd Eleven	1987/88
		" T 1	T: 1 0 T	1	

# Indicates a GF, ^ Denotes a Preliminary Final, § Denotes a Semi Final

## THE JOHN T. RACKSTRAW HONOUR BOARD

	1		2	ND EL	EVEN	3RD ELEVEN						
<b>SEASON</b>	<b>BATTING</b>		BOWLING	r	<b>BATTING</b>		BOWLING	ц Г	BATTING		BOWLING	
1972-73	GH MOLONEY	(58.1)	MJ NICHOLLS	(12.7)	D LOCKHART	(26.3)	A O'SHEA	(12.6)	Graeme GREEVES	(31.8)	G CROSBY	(15.7)
1973-74	GH MOLONEY	(39.1)	PT WAYMAN	(15.6)	G LENNOX	(15.6)	A O'SHEA	(16.0)	D LOCKHART		Graeme GREEVES	
1974-75	GH MOLONEY	(39.3)	PT WAYMAN	(12.9)	T HARRINGTON	(40.0)	N McRAE	(24.4)	G OSBORNE	(18.4)	G OSBORNE	(13.3)
1975-76	ID GRAHAM	(32.5)	TD WOOLCOCK	(13.9)	RD BURNELL	(32.2)	N CHALLIS	(13.8)	N JENKINS	(13.0)	RC SEIDEL-DAVIES	(15.4)
1976-77	G LENNOX	(25.7)	R BOXHALL	(15.8)	BL GUNN	(31.6)	N McRAE	(12.9)	T HARRINGTON	(23.1)	R STUBBS	(7.5)
1977-78	GH MOLONEY	(40.0)	M PARKER	(13.0)	BL GUNN	(21.9)	MJ NICHOLLS	(12.8)	JT RACKSTRAW	(14.7)	Gary GREEVES	(14.7)
1978-79	GH PERRATON	(30.9)	W PARKER	(12.4)	EK COFFEY	(20.5)	P CASSELL	(13.0)	Gary GREEVES	(19.9)	Gary GREEVES	(7.3)
1979-80	W PARKER	(34.7)	W PARKER	(10.5)	M HIBBERT	(36.6)	G PRESTON	(9.5)	RR GRATION	(39.3)	I HILL	(6.2)
1980-81	PT WAYMAN	(69.3)	G PRESTON	(18.2)	ID GRAHAM	(27.3)	TD WOOLCOCK	(19.9)	PR PHILLIPS	(19.6)	T McCULLOUGH	(12.6)
1981-82	GH MOLONEY	(55.6)	PT WAYMAN	(12.8)	CT SMITH	(32.8)	I HILL	(15.5)	M DOOLAN	(26.3)	T McCULLOUGH	(12.3)
1982-83	PT WAYMAN	(42.3)	JL WOOD	(23.4)	B WAYMAN	(37.7)	A PITSON	(12.9)	M RYAN	(38.0)	J GRANT	(11.4)
1983-84	X TANNER	(32.5)	JL WOOD	(16.2)	GH PERRATON	(29.7)	G PRESTON	(11.5)	J RUBIO	(25.8)	SG MOLONEY	(12.4)
1984-85	X TANNER	(50.8)	KR SPARGO	(15.2)	ID GRAHAM	(23.6)	A WEBSTER	(21.4)	RR GRATION	(35.0)	I HILL	(14.7)
1985-86	T CARR	(39.3)	JL WOOD	(15.0)	R KELLY	(50.8)	SK CARROLL	(15.6)	RR GRATION	(26.5)	I HILL	(17.4)
1986-87	BJJ O'REILLY	(32.2)	KM WRIEDT	(15.7)	B FRY	(15.8)	RW LETHBORG	(14.7)	PR PHILLIPS	(31.8)	I HILL	(10.2)
1987-88	SG MOLONEY	(27.4)	G PRESTON	(20.8)	A AYLWARD	(15.2)	C TEMPLETON	(21.9)	RR GRATION	(22.0)	S TALMAGE	(17.2)
1988-89	SG MOLONEY	(26.4)	SG MOLONEY	(17.1)	PR PHILLIPS	(34.1)	SK CARROLL	(13.5)	G GAMBLE	(28.7)	VP JONES	(18.1)
1989-90	B CARTER	(27.1)	SG MOLONEY	(12.4)	P BRAGAGNOLO	(43.0)	KR SPARGO	(19.1)	JP IVERSON	(23.8)	J MAGILL	(10.8)
1990-91	T McPHEE	(21.8)	SJ EGAN	(17.1)	MG MALATT	(25.0)	KR SPARGO	(10.2)	C SKIDMORE	(23.6)	JJ O'CONNOR	(15.3)
1991-92	PA DUDDERIDGE	(30.8)	SK CARROLL	(16.5)	KR SPARGO	(32.7)	A AYLWARD	(16.3)	PT SINCLAIR	(42.2)	VP JONES	(9.9)
1992-93	PA DUDDERIDGE	(27.3)	DS BAKER	(15.6)	CT SMITH	(28.1)	VP JONES	(14.8)	D MOLONEY	(27.2)	AJ STEWARD	(19.0)
1993-94	BA COFFEY	(25.8)	JF TIERNEY	(16.5)	RJ TIERNEY	(71.2)	SK CARROLL	(15.0)	A AYLWARD	(41.7)	SR BIGGS	(14.2)
1994-95	SG MOLONEY	(34.3)	PG SINCLAIR	(19.0)	DP BIGGS	(52.4)	BJ MAXWELL	(18.4)	BJJ O'REILLY	(41.0)	KR SPARGO	(11.7)
1995-96	AJ SHARROCK	(32.1)	SJ EGAN	(9.6)	DP BIGGS	(31.9)	AF FOCKEN	(12.3)	AJ STEWARD	(20.3)	SP WHITESIDE	(14.2)
1996-97	SJ WOMERSLEY	(45.2)	JE MORAN	(14.5)	DP BIGGS	(24.1)	A MAZZONI	(17.3)	PJ O'DWYER	(19.9)	AJ STEWARD	(13.6)
1997-98	SJ WOMERSLEY	(48.7)	TF APPEL	(14.8)	AF FOCKEN	(31.0)	D DUTTON	(12.7)	CM BROWN	(39.8)	MJ WEDDING	(13.2)
1998-99	SJ WOMERSLEY	(25.8)	TFX STONEY	(13.6)	MC TROTTER	(25.9)	SJ SQUIRE	(12.9)	DA BLAKE	(22.1)	D ZANELLA	(10.9)
1999-2000	JM KREUTZBERGER	(28.1)	AH PHILLIPS	(17.3)	GA ANDERSON	(24.0)	SD VANCE	(11.3)	JD COFIELD	(51.6)	PJ O'DWYER	(13.6)
2000-01	JE MORAN	(21.4)	JE MORAN	(14.8)	BJ WILD	(33.7)	BP MAPLESTONE	(12.6)	SC MAJOR	(46.5)	CA COWLAND	(11.6)
2001-02	DG WRIGHT	(30.1)	JE MORAN	(13.2)	JD COFIELD	(35.7)	JG PEARCE	(10.1)	SPB OVENDEN	(20.1)	AJ STEWARD	(14.4)
2002-03	AM BRODIE	(50.4)	DG WRIGHT	(10.8)	SB CRIMMINS	(64.7)	DS BAKER	(11.0)	SC MAJOR	(21.6)	CA COWLAND	(20.9)
2003-04	DG WRIGHT	(34.6)	JE MORAN	(16.7)	CM SINCLAIR	(37.7)	KJ RODGERS	(15.3)	AC SCOTT	(19.6)	MA STRINGER	(16.9)
2004-05	DG WRIGHT	(28.6)	AH PHILLIPS	(20.2)	IK KALUBOVILA	(16.2)	DS BAKER	(12.6)	AC SCOTT	(26.9)	AJ STEWARD	(11.3)
2005-06	DJ SKATE	(29.8)	DJ SKATE	(11.7)	MJ McINTOSH	(42.5)	MA STRINGER	(19.0)	DP WALSHE	(23.8)	DP WALSHE	(19.8)
2006-07	AN SKATE	(35.0)	SJ MATTHEWS	(17.2)	DS BAKER	(21.7)	MA STRINGER	(16.1)	AJ STEWARD	(19.0)	AJ STEWARD	(13.1)
2007-08	BA COFFEY	(29.4)	SJ MATTHEWS	(14.4)	MJ O'KEEFE	(40.0)	MA STRINGER	(17.1)	DJ DEWEY	(24.9)	AJ STEWARD	(13.7)
2008-09	DJ SKATE	(38.3)	AH PHILLIPS	(16.0)	DT VOGELS	(37.3)	MA STRINGER	(17.5)	S ANCHEN	(18.9)	MR SMITH	(18.7)
2009-10	MD HOTTON	(28.1)	RL MARKS	(23.6)	J D'ALESSANDRO	(22.9)	MA STRINGER	(26.3)	IJ ROBERTSON	(50.7)	SG HERBERT	(13.9)
2010-11	AN SKATE	(24.5)	W MWAYENGA	(19.2)	IJ ROBERTSON	(19.0)	AH PHILLIPS	(21.5)	RM RANAWEERA	(22.0)	KD SILVA	(13.4)
2011-12	W MWAYENGA	(31.0)	W MWAYENGA	(17.9)	AH PHILLIPS	(20.8)	AJ STEWARD	(24.2)	IJ ROBERTSON	(38.4)	S NANDURY	(9.1)

## THE JOHN T. RACKSTRAW HONOUR BOARD (cont)

1ST ELEVEN (cont)					2ND	EN (cont)		3RD ELEVEN (cont)				
<b>SEASON</b>	<b>BATTING</b>		BOWLING		<b>BATTING</b>		BOWLING		<b>BATTING</b>		BOWLING	
2012-13	S JOHNSON	(24.3)	W MWAYENGA	(21.4)	N DEMELIS	(23.6)	AJ STEWARD (20	- /			VENKATESH	(21.7)
2013-14	TJ YOUNG	(32.8)	MA STRINGER	(14.6)	LS MITCHELL	(35.4)	JP NORTH (28	.6) W D	ANIELL (4	16.5) A	CAIRNES	(13.8)
2014-15	Y IQBAL	(87.7)	J McCARTNEY	(13.6)	B PROUD	(37.9)	DL BURLEY (12	.4) JG PI	EARCE (3	30.9) C	M CAIRNES	(6.1)
2015-16	J MATTHEWS	(34.3)	W MWAYENGA		N DEMELIS	(37.0)	,	,	,	16.5) N	1 DICIERO	(11.8)
2016-17	R WOODBURN		I AZAM	(18.4)	T WATSON	(39.5)	,	,	,	34.5) Jo	G PEARCE	(10.9)
2017-18	J MURTAGH	(34.7)	G WEATHERALL	. ,	T KABIER		,	.7) DJ SI			AH PHILLIPS	(13.3)
2018-19	D HEDDLE	(41.6)	MA STRINGER	(18.8)	DJ SKATE	(43.3)	N DEMELIS (13	.5) M GI			BAZAZ	(13.5)
2019-20	A AVRAAM	(44.7)	S RANA	. ,	AN SKATE	` ′	,				BAZAZ	(14.0)
2021-22	S ALI	(34.0)	J PAEVERE		S ROUT	(35.3)	,	. ,	,	,	I NEWLANDS	(10.7)
2021-22	T KABIER	(33.6)	PP PEMMARAJU		S ROUT	(54.8)	*	,		,	H PHILLIPS	(9.0)
2022-23	AL WILSON	(42.3)	SC EICHER	` ′	AN SKATE			.5) V BU		,	WARMINGTON	(9.4)
2023-24	A AVRAAM	(45.1)	AN SKATE	(15.8)	A ROSS	(53.1)	A BAZAZ (14	.3) M BI	HOSLE (2	29.1) E	E PIZZEY	(24.3)
	47	TH EL	EVEN			5TH	ELEVEN			<b>6TH</b> 1	ELEVEN	
<b>SEASON</b>	<b>BATTING</b>		BOWLING		<b>BATTING</b>		BOWLING		BATTIN	$\mathbf{G}$	BOWLIN	$\mathbf{G}$
1998-99	DA LANE	(49.8)	AJ STEWARD	(11.0)								
1999-2000	PJ CARROLL	(20.6)	CA COWLAND	(11.5)								
2000-01	BJJ O'REILLY	(20.7)	MA STRINGER	(11.5)								
2001-02	BJJ O'REILLY	(45.8)	P VALPIED	(13.7)								
2002-03	KP STEINMULLER	(38.8)	ML MITCHELL	(13.5)								
2003-04	SPB OVENDEN	(29.0)	CA COWLAND	(16.1)								
2004-05	DA BLAKE	(33.0)	AS PEEBLES	(13.8)								
2005-06	CA COWLAND	(25.8)	CA COWLAND	(15.3)								
2006-07	SA JONES	(24.3)	E AMATO	(12.7)								
2007-08												
2008-09	IJ ROBERTSON	(54.7)	MJ MERRIGAN	(19.4)								
2009-10	MJ MERRIGAN		MJ MERRIGAN	(16.2)								
2010-11	RD CLANCY		MJ MERRIGAN	(11.2)								
2011-12	PT HOLT	(31.8)	MJ MERRIGAN	(13.1)								
2012-13	PG SINCLAIR	(43.3)	MJ MERRIGAN	(15.4)								
2013-14	MJ PERKINS	(26.2)	AJ CAMPBELL	(14.7)								
2014-15	RM DWYER		MT LEEDER	(12.3)	DO DIZZEV	(20.0)	ND OH WA	(16.7)				
2015-16	S NOSS	(48.8)	T McGREGOR	(11.7)	DS PIZZEY	(30.9)		(16.7)				
2016-17	MJ PERKINS	(13.6)	SG HERBERT	(16.3)	DS PIZZEY	(41.0)	KD SILVA	(10.2)	CDALEDI	(51.7)	MDEDDV	(0,0)
2017-18 2018-19	DS PIZZEY	(17.3)	EE PIZZEY B ANGLIN		V MURPHY	(31.0)	T PAGLIANITI-ROBERT S PEMMERAJU			(51.7)		(9.9)
2018-19	J SADLER DS PIZZEY		M WATSON	(23.6)	I KHAN V MURPHY		P PEMMERAJU	(10.8)		(33.3)		(10.4)
2019-20	JG PEARCE		M WATSON S PEMMERAJU	, ,	T TALWAR		R KAPOOR	(11.5) (17.2)		(28.7) (27.1)		(11.5) (17.0)
2020-21	JG PEARCE JG PEARCE	` ,	AJ STEWARD	. ,	F NEWING	(33.8)		(11.4)		(26.6)		(9.8)
2021-22	D FORNITO		F BOYLE	(21.2)	DS PIZZEY	(34.1)		(13.2)		(25.5)		(14.8)
2022-23	V BUSH		T TALWAR	` ′	JG PEARCE	, ,	S SINHA	` ,	F UL HAQ	` ′	F UL HAQ	(14.8)
2023-24	, 50011	(17.0)	1 11112 11 1111	(17.7)	JO I LAINCE	(20.3)	55111111	(12.7)	1 OL III Q	(20.0)	1 OL IIIQ	(10.0)

## THE JOHN T. RACKSTRAW HONOUR BOARD (cont)

		<b>7TH E</b>	LEVEN			8TI	H ELEVEN	
<b>SEASON</b>	BATTI	NG	BOWLI	NG	BATTIN	$\mathbf{G}$	BOW	LING
2019-20	R ALDRIDGE	(32.0)	F NEWING	(10.8)				
2020-21	R ALDRIDGE	(41.2)	G ARORA	(34.9)				
2021-22	V BAGI	(14.6)	V BAGI	(8.2)				
2022-23	L ALLMAN	(33.4)	F UL HAQ	(12.0)	PG SINCLAIR	(26.3)	G ARORA	(19.0)
2023-24	R BROWN	(82.7)	P LE SUEUR	(23.8)	O FORTESCUE	(27.3)	M RYAN	(14.7)

	$\mathbf{W}$	<b>OMENS</b>	1ST TEAM			WOME	NS 2ND TEAM		$\mathbf{W}$	OMENS	3RD TEAM	
<b>SEASON</b>	<b>BATTINO</b>	$\mathbf{\hat{J}}$	BOWLING		BATTIN	G	<b>BOWLING</b>					
2019-20	K OFFER	(136.3)	M STONEHOUSE	(16.3)	N NCUBE	(46.3)	A COULSON-WIEGARD	(8.9)				
2020-21	E KUHAUPT	(51.3)	L READ	(7.8)	G CONNELLY	(97.0)	L READ	(12.0)				
2021-22	M STONEHOUSE	(45.3)	M STONEHOUSE	(17.9)	G CONNELLY	(65.4)	A COULSON-WIEGARD	(11.8)				
2022-23	M STONEHOUSE	(107.3)	M STONEHOUSE	(17.1)	G CONNELLY	(84.67)	SANJANA SV	(23.2)				
2023-24	M STONEHOUSE	(56.3)	TRAUT	(18.3)	A WATSON	(16.75)	SANJANA SV	(23.2)	E KINGDON	(152.0)	SANJANA SV	(10.3)

# THE JOHN T. RACKSTRAW HONOUR BOARD (cont)

	BEST CLUBPERSON	CLUB CHAMPION	RISING STAR	PLAYERS AWARD		
SEASON	TOM HARRINGTON MEMORIAL TROPHY	GEORGE MOLONEY JR. TROPHY	JUSTIN J. O'CONNOR MEMORIAL TROPHY			
1989-90	GH MOLONEY					
1990-91	KR SPARGO					
1991-92	JT RACKSTRAW	C CLISSOLD - 657 PTS				
1992-93	GC DOWN	PA DUDDERIDGE - 550 PTS				
1993-94	GC DOWN	BA COFFEY - 601 PTS				
1994-95	SJ EGAN	SG MOLONEY - 604 PTS				
1995-96	JT RACKSTRAW	SP WHITESIDE - 562 PTS				
1996-97	E ROBINSON	PG SINCLAIR - 509 PTS				
1997-98	GM SINCLAIR	SJ WOMERSLEY - 627 PTS				
1998-99	M SINCLAIR	D ZANELLA - 463 PTS	CA COWLAND			
1999-2000	G MYCONOS	JE MORAN - 485 PTS	SD VANCE			
2000-01	PJ MERRIGAN	JE MORAN - 597 PTS	MJ MCINTOSH			
2001-02	PJ MERRIGAN	JG PEARCE - 623 PTS	IR GILBERT			
2002-03	GA ANDERSON	AM BRODIE - 634 PTS	DA JACKSON			
2003-04	DA BLAKE	DG WRIGHT - 549 PTS	ME KERR			
2004-05	AH PHILLIPS	DG WRIGHT - 517 PTS	AS PEEBLES			
2005-06	GA ANDERSON	DJ SKATE - 620 PTS	AN SKATE	DJ SKATE		
2006-07	AH PHILLIPS	MA STRINGER - 672 PTS	LA LA FONTAINE	MA STRINGER		
2007-08	PG SINCLAIR	AJ STEWARD - 566 PTS	ND ROSE	DJ SKATE		
2008-09	G MYCONOS / AH PHILLIPS	IJ ROBERTSON - 585 PTS	KE SUTHERLAND	IJ ROBERTSON		
2009-10	SD VANCE	DJ DEWEY - 562 PTS	AJ GREANEY	RL MARKS		
2010-11	RM DWYER	RL MARKS - 378 PTS	JS GODRICH	W MWAYENGA		
2011-12	MJ PERKINS	RL MARKS - 752 PTS	G & M DICIERO	W MWAYENGA		
2012-13	MJ PERKINS	SJ JOHNSON - 548 PTS	J DOUGLAS	SJ JOHNSON		
2013-14	CB ANDERSON	TJ YOUNG – 546 PTS	R DODSON	W MWAYENGA		
2014-15	R DODSON	Y IQBAL – 982 PTS	E MILLER	Y IQBAL		
2015-16	E MILLER	W MWAYENGA – 590 PTS	SR AKHTAR	W MWAYENGA		
2016-17	S NEWING	DS PIZZEY – 468 PTS	W MOTT	DS PIZZEY		
2017-18	AH PHILLIPS	B PROUD – 535 PTS	K RAJESH	S PALERI		
2018-19	C BOYLE	N DEMELIS – 566 PTS	A AVRAAM	AJ STEWARD		
2019-20	DS PIZZEY	KDK SILVA – 719 PTS	D JONES	KDK SILVA		
2020-21	M RYAN	S GODBOLE – 578 PTS	A FULTON-GRIGG	T KABIER		
2021-22	H SANDPEARL	S GODBOLE – 649 PTS	T WEST	S GODBOLE		
2022-23	R BESTHA	AN SKATE – 822 PTS	A BETTS	V BUSH		
2023-24	M & E HOPCRAFT	V BUSH – 1019 PTS	T FARRELL	V BUSH		
	JUNIOR VOLUNTEER	CLUB CHAMPION	PLAYERS AWARD			
SEASON	ALICIA BLAY MEMORIAL TROPHY	PAUL SINCLAIR TROPHY	LESLEY RHODES MEDAL			
2017-18	B & Y JOHNSON					
2018-19	R & T ALDRIDGE					
2019-20	H SANDPEARL	K OFFER – 520 PTS	K OFFER			
2020-21	G CONNELLY	G CONNELLY – 292 PTS	G CONNELLY			
2021-22	T & C WEST	G CONNELLY – 453 PTS	G CONNELLY			
2022 22	O EODTEGOLIE	C CONNELLY 404 DEC	TDATT			

G CONNELLY – 404 PTS

M STONEHOUSE – 468 PTS

T RAUT

G CONNELLY

2022-23 O FORTESCUE

2023-24 L HOLLAND

# **2023-24 FINAL LADDER POSITIONS**

First X1 – MCA A Grade												
Rank	Team	Р	W2	W1	D	т	L1	WKTS LOST	RUNS FOR	WKTS TAKEN	RUNS AGST	Points
1	Parkville District %	20	0	14	4	1	1	110	2827	145	2425	66
2	South Yarra #	20	0	12	5	0	3	95	3158	146	2874	58
<u>3</u> 4	Youlden Parkville	<u>20</u>	<u>0</u> 0	<u>11</u>	<u><b>4</b></u> 4	<u>1</u> 0	<u>4</u> 7	<u>107</u>	<u>3054</u>	<u>142</u>	<u>2894</u>	<u>54</u>
4	Williamstown Colts	20	0	9		0		118	2708	127	2796	44
5	Emerald Hill	20	0	7	6	0	7	113	2464	133	2024	40
6	Royal Park Reds	20	0	4	3	1	12	160	2960	105	3340	24
7	Flemington Colts	20	0	3	4	1	12	134	2797	93	3177	22
8	National	20	0	1	4	0	15	154	2430	100	2868	12
			Secon	d X1 –	MCA	A Re	serve	WIZTO	DUNC	WIZTO	DUNC	
Rank	Team	Р	W2	W1	D	Т	L2	WKTS LOST	RUNS FOR	WKTS TAKEN	RUNS AGST	Points
1	Indigos %	20	0	13	4	0	3	107	2757	142	2287	60
2	Melbourne Falcons	20	0	13	2	0	5	133	2926	159	2773	56
3	Flemington #	20	0	11	4	0	5	123	2563	142	2107	52
4	Melbourne City	20	0	10	3	0	7	142	2825	134	2831	46
5	Burnley CYMS	20	0	7	3	0	10	144	2824	138	2958	34
6	Sacred Heart	20	0	5	4	0	11	148	2773	109	2816	28
<u>7</u> 8	Youlden Parkville Parkville District	<u>20</u>	<u>0</u> 0	<u>4</u> 3	<u><b>4</b></u> 4	<u>0</u> 0	<u>12</u>	132	<u>2492</u>	<u>129</u>	<u>2927</u>	<u>24</u>
0	Parkville District	20	U	3	4	U	13	137	2297	113	2758	20
			Thir	d X1 -	MCA	B No	rth					
Rank	Team	Р	W2	W1	D	T	L1	WKTS LOST	RUNS FOR	WKTS TAKEN	RUNS AGST	Points
1	Reds	20	0	12	4	0	4	116	2367	144	2243	56
2	Royal Park Reds #	20	0	11	4	1	4	120	2975	137	2248	54
3	Indigos	20	0	9	4	0	7	126	2524	135	2429	44
4	Brunswick %	20	0	9	3	0	8	136	2981	138	2993	42
5	Maribyrnong Park St Marys	20	0	8	6	0	6	126	2439	133	2442	39
<u>6</u>	Youlden Parkville	<u>20</u>					<u>10</u>	<u>140</u>	<u>2515</u>	125	3023	<u>32</u>
<del>-</del> 7	Williamstown Colts	20	<u>0</u> 0	<u>6</u> 5	<u>4</u> 3	<u>0</u> 1	11	142	2796	108	2643	28
8	Flemington Colts	20	0	3	5	0	12	136	2341	122	2917	22
			Four	th X1 -	МСА	B Su	nday					
Rank	Team	Р	W2	W1	D	Т	L1	WKTS LOST	RUNS FOR	WKTS TAKEN	RUNS AGST	Points
1	Power House #	20	0	13	4	0	3	103	2447	129	2072	60
2	TTS %	20	0	13	4	1	2	118	2426	153	2329	60
3	Indigos	20	0	9	5	1	5	119	2086	118	1928	48
<u>4</u>	Youlden Parkville	<u>20</u>	<u>0</u>	<u>9</u>	<u>4</u>	<u>0</u>	<u>7</u>	<u>118</u>	<u>2838</u>	<u>117</u>	<u>2886</u>	<u>44</u>
5	Brunswick	20	0	8	4	0	8	123	2764	136	2624	40
6	Sunrise	20	0	5	5	0	10	145	2479	113	2448	28
7	Footscray United	20	0	4	5	0	11	127	1883	89	2305	21
8	Moonee Valley	20	0	3	3	0	14	139	2549	137	2880	18
			Fiftl	n X1 - I	MCA (	C Gra	de	14117-2	B1111.5	14115-2	B11115	
Rank	Team	P	W2	W1	D	T	L1	WKTS LOST	RUNS FOR	WKTS TAKEN	RUNS AGST	Points
1	National %	20	0	12	2	0	6	150	2723	162	2616	52
2	South Yarra #	20	0	11	3	0	6	116	2735	150	2684	50
3	Parkville District	20	0	9	4	0	7	129	2541	141	2360	44
<u>4</u>	<u>Youlden Parkville</u>	<u>20</u>	<u>0</u>	<b>9</b> 9	<u>4</u>	<u>0</u>	<u>7</u>	<u>128</u>	<u>2612</u>	<u>128</u>	<u>2391</u>	<u>44</u>
5	Power House	20	0		4	0	7	130	2372	129	2366	44
6	Emerald Hill	20	0	7	3	0	10	151	2399	140	2406	34
7	Sacred Heart	20	0	5	4	0	11	147	2214	119	2366	28
8	Reds	20	0	4	4	0	12	144	2423	126	2830	24

<sup>#</sup> Denotes Premiers % Denotes Runners Up

Rank	Team	Р	W2	<b>W</b> 1	D	Т	L1	WKTS LOST	RUNS FOR	WKTS TAKEN	RUNS AGST	Points
1	Melbourne City #	20	0	13	3	0	4	123	2733	158	2268	58
2	Maribyrnong Park St Marys %	20	0	13	3	0	4	148	3077	163	2289	56
3	Power House	20	0	12	4	0	4	118	2458	154	2289	56
4	Flemington Colts	20	0	10	4	0	6	129	1925	144	2142	48
5	Indigos	20	0	8	4	0	8	132	2460	139	2139	40
6	TTS	20	0	4	3	0	13	157	2197	130	2594	22
<u>7</u>	Youlden Parkville	<u>20</u>					<u>13</u>	<u>154</u>	2349	125	2840	<u>20</u>
8	Moonee Valley	20	<u>0</u> 0	<u>3</u> 3	<u>4</u> 3	<u>0</u> 0	14	168	<u>2577</u>	116	3215	<u>==</u> 18
	, , , , , , , , , , , , , , , , , , , ,			•								
			Seven	th X1	- MC	A D C	3rade					
Rank	Team	Р	W2	W1	D	Т	L1	WKTS LOST	RUNS FOR	WKTS TAKEN	RUNS AGST	Points
1	Flemington #	20	0	16	3	0	1	100	3036	160	2338	70
2	Emerald Hill %	20	0	11	3	0	6	137	2703	134	2122	47
3	Sacred Heart	20	0	8	5	0	7	112	2287	121	2786	42
4	South Yarra	20	0	8	4	0	8	136	2639	130	2604	40
5	Williamstown Colts	20	0	6	5	1	8	110	2670	99	2773	36
6	Parkville District	20	0	6	5	0	9	126	1921	124	2425	34
7	Brunswick	20	0	4	4	1	11	137	3153	106	3013	26
<u>8</u>	Youlden Parkville	<u> 20</u>	<u>0</u>	<u>4</u>	<u>4</u>	<u>0</u>	<u>12</u>	<u>130</u>	<u> 2613</u>	<u>114</u>	<u> 2961</u>	<u>24</u>
			Eighth	n X1 - I	MCA	D Su	ındav					
Rank	Team	Р	W2	W1	D	Т	L1	WKTS	RUNS	WKTS	RUNS	Points
4	Malla coma a Cita	00	0	40	_	0	0	LOST	FOR	TAKEN	AGST	00
1	Melbourne City	20	0	13	5	0	2	85	2759	130	2081	62
2	Brunswick %	20	0	12	4	0	4	113	2706	131	1988	56
3	Reds	20	0	10	3	0	7	124	2460	137	2083	46
4	Parkville District #	20	0	9 7	4	0	7	125	2138	140	2316	44
5	Flemington	20	0		5	0	8	109	2285	121	2052	38
<u>6</u> 7	<u>Youlden Parkville</u> TTS	<u>20</u>	<u>0</u>	<u><b>5</b></u> 5	<u>4</u> 4	<u>0</u> 0	<u>11</u>	<u>139</u>	<u>2113</u>	<u>119</u>	<u>2631</u>	<u>28</u>
8		20 20	0 0	2	4 5	0	11 13	154 134	2296 1791	120 85	2766 2631	28 18
0	Flemington Colts	20	U	2	5	U	13	134	1791	65	2031	10
		NMWC	CA – W	omen	's T2	0 Ge	off Lav	v Shield				
Rank	Team	Р	ВҮ	E W	1 [	ο .	T L1	I WKTS LOST	RUNS FOR	WKTS TAKEN		
1	Pascoe Vale Hadfield #	15	5 2	10	) 3	3	0 1	36	1627	45	1254	78
<u>2</u>	Youlden Parkville	<u>15</u>	<u> 2</u>	<u>8</u>	2	2	<u>0</u> <u>3</u> 0 5	<u>56</u>	<u>1461</u>	<u>58</u>	<u>1199</u>	<u>66</u>
3	MPSM %	15	5 1		2		0 5	36	1519	46	1484	54
4	Gellibrand	15			2	2 (	0 6	39	1301	38	1264	48
5	Melbourne Deaf	15	5 2	4	. 3	3	0 6	51	1232	34	1329	42
		NM	WCA -	Wom	en's <sup>-</sup>	T20 [	Divisio	n 1				
Rank	Team	Р	BYE	W1	D	Т	L1	WKTS	RUNS	WKTS	RUNS	Points
								LOST	FOR	TAKEN	AGST	
1	Sydenham Hillside #	15 15	2	7	1	0	5	38	1308	47 49	1394	57
2	Brunswick %	15	1	7	2	0	5	36	1539	48	1589	54 54
3	Moonee Valley	15 15	1	6	4	0	4	32	1216	40 45	1267	51
4	Keilor Park	15	1	6	3	0	5	35	1344	45	1471	51
5	Preston Druids	15	1	6	2	0	6	44	1649	40	1565	48
<u>6</u> 7	Youlden Parkville	<u>15</u>	<u>1</u> 1	<u>4</u> 2	<u>2</u> 4	<u>0</u> 0	<u>8</u> 8	<u>50</u>	<u>1475</u>	<u>45</u>	<u>1526</u>	<u>36</u>
1	Barkly St / Druids	15	1	2	4	U	8	42	1101	22	1300	27

#### NWMCA - Lifestyle Communities Shield

<u>-</u>												
Rank	Team	Р	BYE	W1	D	Т	L1	WKTS LOST	RUNS FOR	WKTS TAKEN	RUNS AGST	Points
1	Flemington Colts #	15	1	8	3	0	3	37	1344	31	1347	63
2	Strathmore %	15	2	7	3	0	3	31	1208	42	1053	60
3	Aberfeldie St Johns	15	0	9	2	0	4	38	1640	42	1556	60
4	Pascoe Vale Hadfield Panthers	15	1	7	3	0	4	36	1731	31	1389	57
5	Burnside Springs United	15	0	8	2	0	5	48	1693	37	1639	54
6	Parkville District / West Coburg St Andrews	15	3	3	3	0	6	11	587	18	568	45
<u>7</u>	Youlden Parkville	<b>15</b> 15	<u>0</u>	<u>5</u>	<u>3</u> 3	<u>0</u> 0	<u>7</u>	<u>30</u>	<u>1051</u>	<u>40</u>	<u>1172</u>	<u>36</u>
8	Thomastown	15	0	0	3	0	12	50	1428	34	1927	9
NWMCA – Under 16(1) Friday												
WKTS DING WKTS DING												
Rank	Team	Р	BYE	W1	D	Т	L1	LOST	FOR	TAKEN	AGST	Points
1	East Keilor #	11	0	10	1	0	0	44	2221	80	1457	63
<u>2</u>	Youlden Parkville	<u>11</u>	<u>o</u>	<u>8</u>	<u>0</u>	0	3	<u>66</u>	1649	<u>71</u>	1587	<u>45</u>
3	Brunswick Whites %	11	0	6	1	<u>0</u> 0	<u>3</u> 4	<del>7</del> 5	1677	86	1527	42
4	Strathmore	11	0	6	1	0	4	66	1439	71	1485	39
5	Airport West St Christophers	11	0	4	1	1	5	67	1540	62	1853	30
6	Essendon Red	11	0	3	1	1	6	66	1243	69	1490	24
7	Burnside Springs	11	0	3	1	0	7	67	1480	38	1617	21
8	Aberfeldie	11	0	0	1	0	10	79	1632	55	1714	3
			JINA/BAC	ا ۱۱ ۸	lo# 4 <i>6/3</i>	n) Erido						
		ı	NVVIVIC/	4 – Und	iei io(3	) Filua						
Rank	κ Team	Р	BYE	W1	D 1		WKTS LOST		WKTS			S
1	Pascoe Vale Hadfield #	11	0	0	0 0		51	1465		1330	54	
2		11	0	9	0 0		49	1587		1589	42	
	Taylors Lakes		-	7	0 0							
3	St Albans %	11	0	7	0 0		71 67	1742		1665	42	
4	Hume	11	0	5			67	1668		1519		
<u>5</u> 6	Youlden Parkville St Bernard's OC	<u>11</u> 11	<u>0</u> 0	<u>5</u> 2	0 0	<b>6</b> 9	<u>61</u> 74	<u>1<b>441</b></u> 1488	<u><b>50</b></u> 63	<u><b>1431</b></u> 1611	<u><b>30</b></u> 12	
0	St Bernard's OC	11				_		1400	03	1011	12	
			NWI	MCA –	Under	14(1) Fı		M///TO	DUNG	\\\\\\\\\\\\\\\\\\\\\\\\\\\\\\\\\\\\\\	DUNG	
Rank	Team	Р	BYE	W1	D	T	L1	WKTS LOST	RUNS FOR	WKTS TAKEN	RUNS AGST	Points
1	Essendon Black %	11	0	10	1	0	0	43	2170	84	1108	63
2	Strathmore	11	0	9	0	0	2	47	1855	69	1600	54
3	Taylors Lakes #	11	0	7	1	0	3	44	1792	60	1319	45
<u>4</u>	Youlden Parkville	<u>11</u>	<u>0</u>	<u>6</u>	<u>1</u>	<u>1</u>	<u>3</u>	<u>58</u>	<u>1319</u>	<u>55</u>	<u>1418</u>	<u>42</u>
5	Craigieburn	11	0	5	1	0		75	1379	56	1626	33
6	Westmeadows Gold	11	0	4	1	1	5	68	1547	59	1480	30
7	Doutta Stars	11	0	3	1	0	7	68	1627	54	1681	25
8	Maribyrnong Park St Marys	11	0	2	0	0	9	64	1453	63	1836	12
NWMCA – Under 14(4) Friday												
Rank	Team		Р	W1	D	Т	L1	WKTS LOST	RUNS FOR	WKTS TAKEN	RUNS AGST	Points
1	Tullamarine %		11	11	0	0	0	54	2035	95	1074	70
2	East Coburg #		11	8	1	0	2	51	1841	66	1175	51
3	Brunswick Ronnies		11	7	1	0	3	52	1552	70	1232	49
4	Taylors Lakes		11	8	0	0	3	69	1939	70	1539	48
<u>5</u>	Youlden Parkville		11	<u>2</u>	<u>o</u>	<u>o</u>	9	<u>82</u>	1204	<u>50</u>	1844	12
<u>3</u> 6	Doutta Stars		11 11	<u><b>4</b></u> 2	0	0	9	<u>82</u> 89	1204 1202	<u>50</u> 50	1958	<u>12</u> 12
7	Strathmore - Strathmore Heig	hte	11	1	1	0	9	70	1202	40	2004	9
8	Aberfeldie	1113	11	1	0	0	10	92	1088	57	2171	6
J	, worround				U	U	10	J_	1000	31	<b>-</b> 111	U

<sup>#</sup> Denotes Premiers % Denotes Runners Up

#### NWMCA - Under 14A - EBKCA Shield

NWMCA - Under 14A - EBKCA Shield													
Rank	k Team	Р	В	ſΕ	W1	D	Т	L1	WKTS LOST	RUNS FOR	WKTS TAKEN	RUNS AGST	Points
1	Taylors Lakes %	11	(	)	9	1	0	1	59	1842	76	1277	57
2	Darebin Chargers Blue #	11	(	)	8	1	0	2	60	1817	66	1331	51
	Youlden Parkville	<u>11</u>	<u>c</u>	)	<u>8</u>	<u>1</u>	<u>0</u>	<u>2</u>	<u>78</u>	<u>1514</u>	<u>73</u>	<u>1381</u>	<u>51</u>
<u>3</u> 4	Coburg	11	(		6	1	0	4	59	1916	81	1606	39
5	Darebin Chargers Green	11	(	)	5	1	0	5	76	1637	75	1679	33
6	Doutta Stars	11	(		5	1	0	5	75	1628	76	1754	33
7	Airport West St Christophers	11	(		4	1	0	6	60	1160	71	1453	27
8	Donnybrook Red	11	Ċ		1	1	0	9	69	1235	54	1632	9
NWMCA – Under 14 Girls													
Rank	Team		Р	W2	2 W1	D	т	L1	WKTS LOST	RUNS FOR	WKTS TAKEN	RUNS AGST	Points
1	Strathmore/Darebin Falcons #		14	2	11	1	0	0	20	1880	49	966	81
2	East Keilor		14		6	2	0	4	45	1203	48	1103	54
3	Craigieburn %		8	1	4	2	0	1	17	593	17	505	36
<u>4</u>	Brunswick/Kensington/Youlder	1	<u>14</u>		<u>2</u>	<u>3</u>	<u>0</u>	<u>7</u>	<u>30</u>	<b>858</b>	<u>21</u>	1264	<u>33</u>
=	Parkville	<u>-</u>	<u></u>	. =	=	<u> </u>	<u>~</u>	<u>-</u>	<u>55</u>	<u> </u>	<u></u>	1204	<u>55</u>
5	Redbacks		14	. 2	0	4	0	8	50	655	27	1351	18
	NWMCA – Under 12(2) - Friday												
Rank	Team		Р	W2	W1	D	т	L1	WKTS LOST	RUNS FOR	WKTS TAKEN	RUNS AGST	Points
1	Greenvale Kangaroos %		14	0	12	0	0	2	56	1706	74	1053	72
2	Pascoe Vale Hadfield #		14	0	11	0	0	3	62	1765	97	1093	66
3	Westmeadows Gold		14	0	10	1	0	3	54	1725	77	1277	63
4	Strathmore Heights		14	0	8	0	1	5	54	1269	73	1243	51
5	Haig Fawkner		14	0	4	0	1	9	96	1211	59	1625	27
<u>6</u>	Youlden Parkville		14	<u>0</u>		<u>0</u>		<u>11</u>	<u>85</u>	929	<u>56</u>	1580	<u>18</u>
<del></del> 7	Preston Druids		15	0	<u>3</u> 2	0	<u>0</u> 1	12	<u>87</u>	1100	<u>50</u> 51	1590	<u>15</u> 15
8	Roxburgh Park Broadmeadows		15	0	0	0	1	14	82	804	44	1441	3
	<b>3 3</b>			CA –	Under	12(4)	Frid	av					-
					O.I.GO.	(.,		<b>,</b>	MUCTO	DUNO	MUCTO	DUNO	
Rank	Team	P	BYE		W1	D	T	L1	WKTS LOST	RUNS FOR	WKTS TAKEN	RUNS AGST	Points
1	St Bernard's OC Blue	14	0		10	0	0	4	50	1215	45	1076	60
2	West Coburg St Andrews #	14	0		8	1	0	5	57	1068	68	1026	51
3	Pascoe Vale Central %	14	0		7	0	0	7	79	1244	52	1376	42
<u>4</u>	Youlden Parkville	<u>14</u>	<u>0</u>		<u>7</u>	<u>0</u>	<u>0</u>	<u>7</u>	<u>71</u>	<u>1192</u>	<u>43</u>	<u>1298</u>	<u>42</u>
5	Coburg	14	0		5	0	0	9	45	1310	75	1301	30
6	Coburg	14	0		1	2	0	11	54	864	48	1253	12
NWMCA – Under 12 Girls North													
Rank	Team		Р	BYE	W1	D	т	L1	WKTS LOST	RUNS FOR	WKTS TAKEN	RUNS AGST	Points
1	Westmeadows #		14	2	8	4	0	0	14	1218	8	706	72
<u>2</u>	Kensington/Youlden Parkville	<u>%</u>	<u>14</u>	<u>2</u>	<u>7</u>	<u>2</u>	<u>0</u>	3	<u>24</u>	892	<u>49</u>	<u>891</u>	<u>60</u>
3	Strathmore		14	1	6	4	0	<b>3</b> 3	4	1043	6	874	54
4	Strathmore Heights		14	2	5	1	0	6	45	1076	31	1091	45
5	St Francis de Sales		14	2	3	4	0	5	34	864	49	1015	42
6	West Coburg Darebin		14	2	3	4	0	5	47	812	36	932	39
7	Pascoe Vale Hadfield		14	2	0	4	0	8	39	667	28	1063	24
					-		-	-		-	-		

<sup>#</sup> Denotes Premiers % Denotes Runners Up

# **2023-24 SENIOR SEASON RESULTS**

## $\underline{\textbf{FIRST ELEVEN}} \text{ - won 12 lost 5 drawn 4 tied 1}$

Round	Dates	Home Team	v	Away Team	Venue
1	7-Oct-23	South Yarra	drew	Youlden Parkville	Como West
2	14-Oct-23	Youlden Parkville	drew	Williamstown Colts	Ryder Oval
3	21-Oct-23	Youlden Parkville	def	Royal Park Reds	Ryder Oval
		<b>2/248</b> Mukund Sivakumar 105 Alexander Avraam 65* Tabark Kabier 37 Nick Demelis 28*		<b>247</b> Kit Sleeman 55 Shaurya Aryavir 48* James McGee 40 Rishabh James 35 Andrew Skate 3-25 Ari Paevere 2-25 Nick Demelis 2-33	
4	28-Oct-23	Youlden Parkville	def	Emerald Hill	Ryder Oval
		<b>4/205</b> Alexander Avraam 58 Andrew Skate 49 Vincent Bush 38* Mukund Sivakumar 32 Jordan Caley 2-38		<b>7/203 cc</b> Rob Miller 76 Timothy Phillips 43 Luke Marett 39 Simon Eicher 3-32 Andrew Skate 2-35	
5	4-Nov-23	Youlden Parkville	def	Parkville District	Ryder Oval
		258 Alexander Avraam 35 Jack Giacomo 31 Blake Proud 30 Siddhant Godbole 30 Jack Perkins 26 Andrew Green 3-34 Vincent White 2-33 Connor Kilpatrick 2-38 Chris Edwards 2-60		236 Connor Kilpatrick 58 Tom Brennan 47 Lachlan Laidlaw 37 Alexander Avraam 4-35 Simon Eicher 3-36	
6	11-Nov-23	Flemington Colts	def by	Youlden Parkville	JJ Holland Reserve
		<b>112</b> Pierce Doyle 26 Jack Giacomo 2-10 Siddhant Godbole 2-13 Vincent Bush 2-15 Andrew Skate 2-17		<b>3/116</b> Alexander Avraam 53* Mukund Sivakumar 29	
7	18-Nov-23	National	def by	Youlden Parkville	Cordner Oval
		<b>223</b> Naresh Raju Nuvula 50 Shantanu Chaubey 41 Arpan Chakraborty 34 Alexander Avraam 4-42 Nick Demelis 2-25 Simon Eicher 2-31		<b>4/227</b> Siddhant Godbole 105* Nick Demelis 56* Vincent Bush 45 Shantanu Chaubey 2-40	
8	25-Nov-23	Royal Park Reds	def by	Youlden Parkville	Walker East
		<b>188</b> Keiran Price 46 Daniel Harrington 32 CH Umer 31 Alexander Avraam 2-20 Vincent Bush 2-37		218 Nick Demelis 59 Blake Proud 40 Tabark Kabier 38 Alexander Avraam 29 CH Umer 2-15 Mohamed Haniff 2-22 Matty Williams 2-47 Jarrod Brown 2-63	
9	2-Dec-23	South Yarra	drew	Youlden Parkville	Como West
10	9-Dec-23	Youlden Parkville	drew	National	Ryder Oval
11	16-Dec-23	Parkville District	def	Youlden Parkville	Brens Oval
		<b>6/172</b> Terry Wong 73 Nathan Green 29 Chris Edwards 27* Simon Eicher 3-16		<b>171</b> Alexander Avraam 67 Andrew Skate 30 Nick Demelis 25 Andrew Green 4-14 Chris Edwards 2-20 Nathan Green 2-43	
12	6-Jan-24	Emerald Hill	def	Youlden Parkville	Gary Smorgan Oval
		<b>9/137</b> Easton Wood 31 Jordan Caley 25 Andrew Skate 3-18 Arvind Bazaz 2-18 Simon Eicher 2-21		<b>136</b> Jack Perkins 34 Tem Farrell 33 Timothy Phillips 3-21 Jeet Patel 2-15 Sahil Kaliraman 2-7	
13	13-Jan-24	Williamstown Colts	def by	Youlden Parkville	Greenwich Reserve
		<b>122</b> Gareth Campbell 30 Jujhar Singh Tamber 27 Arvind Bazaz 3-29 Alexander Avraam 2-12 Ari Paevere 2-14 Andrew Skate 2-15		<b>3/123</b> Alexander Avraam 42* Tabark Kabier 28 Haashim Khan 2-28	
14	20-Jan-24	Royal Park Reds	def by	Youlden Parkville	Walker East
		<b>110</b> Yashwant Kaul 30 Alexander Avraam 3-27 Andrew Skate 3-9 Nick Demelis 2-13		<b>2/111</b> Tabark Kabier 37* Blake Proud 35 Shaurya Aryavir 2-20	

# FIRST ELEVEN - WON 12 LOST 5 DRAWN 4 TIED 1 (Cont.)

				` ,	
Round	Dates	Home Team	٧	Away Team	Venue
15	27-Jan-24	Youlden Parkville	def	Flemington Colts	Ryder Oval
		6/286 Mukund Sivakumar 81 Alexander Avraam 59* Andrew Skate 39* Blake Proud 33 Hamish Pearce 28		<b>122</b> Jack Campbell 25 Andrew Skate 3-19 Ari Paevere 2-13 Tem Farrell 2-32 Simon Eicher 2-38	
16	3-Feb-24	Youlden Parkville	def by	Williamstown Colts	Ryder Oval
		245 Andrew Skate 43 Mukund Sivakumar 41 Tabark Kabier 30 Tem Farrell 30 Vincent Bush 26 Wasi Hyder 3-37 Fabian Mathew 3-48 Thelge Peiris 3-61		<b>6/247</b> Fabian Mathew 79 Thelge Peiris 53 Jeremy Shaw 29* Ari Paevere 2-36	
17	10-Feb-24	Parkville District	tied	Youlden Parkville	Brens Oval
		176 Charlie Zwar 40 Terry Wong 39 Mohit Sharma 34 Connor Kilpatrick 27 Ari Paevere 4-37 Siddhant Godbole 3-31		<b>9/176</b> Jack Perkins 59 Siddhant Godbole 26 Nick Demelis 25 Andrew Green 4-28 Vincent White 3-31 Mohit Sharma 2-28	
18	17-Feb-24	Emerald Hill	def	Youlden Parkville	Gary Smorgan Oval
		<b>5/242cc</b> Aaron Bailey 74 Luke Marett 44 Scott Phillips 33* Brad Fendyk 29 Alexander Avraam 2-31		<b>149</b> Ari Paevere 31 Jack Perkins 29 Siddhant Godbole 27 Scott Phillips 7-23	
19	24-Feb-24	Youlden Parkville	def	Flemington Colts	Ryder Oval
		<b>5/188</b> Vincent Bush 61 Alexander Avraam 44* Jack Campbell 2-30 Michael Healey 2-36		<b>183</b> Fynn Riddick 47 Alex Cameron 41 Joshua Plint 28 Andrew Skate 3-19 Vincent Bush 2-36	
20	2-Mar-24	Youlden Parkville	def	National	Ryder Oval
		<b>9/197</b> Andrew Skate 37* Nick Demelis 26 Jayaprathap Jeyaseelan 3-39 Saju Rajan 3-44		10/174 Rama Ganapatineedi 35 Saju Rajan 27 Bhupendra Chourasia 27 Shantanu Chaubey 26 Andrew Skate 2-24 Siddhant Godbole 2-25 Vincent Bush 2-39 Simon Eicher 2-9	
SF	9-Mar-24	Youlden Parkville	def	Williamstown Colts	Ryder Oval
		<b>8/242</b> Siddhant Godbole 80 Jack Perkins 44 Blake Proud 37* Reyaan Farooq 3-44		<b>8/239cc</b> Reyaan Farooq 112* Krish Kumar 41* Simon Eicher 3-25	
PF	16-Mar-24	South Yarra	def	Youlden Parkville	Como West
		<b>9/258cc</b> Kenan Ale 106 Julian Black 31 Finlay Yates 28 Andrew Skate 3-33 Siddhant Godbole 3-40		<b>182</b> Siddhant Godbole 33 Tabark Kabier 30 Ryan Hanna 4-38 Jake Howl 2-32 Ashwin Sridhar 2-35	

## **SECOND ELEVEN** - WON 4 LOST 12 DRAW 4

Round	Dates	Home Team	٧	Away Team	Venue
1	7-Oct-23	Youlden Parkville	drew	Indigos	Ryder Oval
2	14-Oct-23	Melbourne City	drew	Youlden Parkville	Western Oval
3	21-Oct-23	Flemington	def	Youlden Parkville	Walter Street Reserve
		<b>132</b> Jackson Crook 71 Arvind Bazaz 5-26 Jarrod Warmington 2-24		88 Joseph Lucas 4-22 Justin Nelson 2-19	
4	29-Oct-23	Burnley CYMS	def by	Youlden Parkville	Loughnan Oval
		<b>117</b> Dinesh Reddy Kondala 27 Jack Giacomo 3-29 Arvind Bazaz 3-6 Andrew Phillips 2-24		<b>9/119</b> Bala Mantripragada 4-14 Dinesh Reddy Kondala 2-25	
5	4-Nov-23	Parkville District	def	Youlden Parkville	Brens Oval
		<b>7/188cc</b> Rishab Shetty 46 Nishant Shekhar 37 Sid Karthik 26 Michael Stringer 2-34 Ashwin Kumar Gopalan 2-35		<b>152</b> Ashley Medell 34 Sibasish Rout 29 Fionnan Boyle 26 Nishant Shekhar 3-11 Unni Krishnan R 3-31 Gaurav Pandey 2-20	

## SECOND ELEVEN - WON 4 LOST 12 DRAW 4 (Cont.)

Round	Dates	Home Team	V	Away Team	Venue
6	11-Nov-23	Youlden Parkville	def by	Melbourne Falcon	Ryder Oval
		177 Angus Ross 37 Daniel Shepherd 29 Vikas Sangwan 3-19 KULDIP JOSHI 3-32 Ramanathan Lakshmanan 2-37		<b>5/184</b> KULDIP JOSHI 47* Fulbert Selvaraj 37 Joshua Aldridge 3-26	
7	18-Nov-23	Youlden Parkville	def by	Sacred Heart	Ryder Oval
		9/277 Santosh Dommety 99 Sibasish Rout 57 Angus Ross 30 ANDREW HOUTAS 3-26 Shaun Buttigieg-Clarke 2-50 Jared Painter 2-61		<b>7/278cc</b> Sumit Chaudhary 95 Shaun Buttigieg-Clarke 61* Kunwardeep Singh 38 Aldo Lagona 29 Jack Giacomo 3-29 Andrew Phillips 3-68	
8	25-Nov-23	Youlden Parkville	def by	Flemington	Ryder Oval
		<b>117</b> Tem Farrell 37 Justin Nelson 3-14 Joseph Lucas 3-20		<b>171</b> Justin Nelson 83 Arvind Bazaz 4-26 Andrew Phillips 3-16	
9	2-Dec-23	Youlden Parkville	drew	Indigos	Ryder Oval
10	9-Dec-23	Sacred Heart	drew	Youlden Parkville	Cordner Oval
11	16-Dec-23	Youlden Parkville	def by	Parkville District	Ryder Oval
		<b>9/161</b> Angus Ross 39 Tem Farrell 30 Jack Giacomo 30 Unni Krishnan R 4-36 Sumit Sharma 3-19		<b>8/167</b> Rishi Bhojwani 52* Andrew Phillips 3-32 Jack Giacomo 2-45	
12	6-Jan-24	Youlden Parkville	def by	Burnley CYMS	Ryder Oval
		<b>8/230</b> Santosh Dommety 60 Irfam Azam 49 Asheet Tak 30 Aneesh Tak 26 James McElgunn 3-52		<b>8/232cc</b> Rohan Barclay 58 Shobhit Sabharwal 48 James McElgunn 30 Fionnan Boyle 2-25 Andrew Phillips 2-29 Hasan Raza 2-44 Irfam Azam 2-57	
13	13-Jan-24	Youlden Parkville	def by	Melbourne City	Ryder Oval
		<b>5/242</b> Angus Ross 77 Asheet Tak 60 Santosh Dommety 25 Tamilselvan Mettupatti Sankar 2-47		<b>283</b> Raushan Anand 80 Tamilselvan Mettupatti Sankar 34 Gaurav Deshwal 30 Piyush Singh 28 Varun Thakur 26 Michael Stringer 5-43 Andrew Phillips 2-14 Irfam Azam 2-78	
14	20-Jan-24	Youlden Parkville	def by	Flemington	Ryder Oval
		<b>120</b> Daniel Shepherd 54 Joseph Lucas 3-32 Clarke Rossiter 3-42 justin nelson 2-16		<b>4/225</b> Justin Nelson 72 Jeremy Little 47* Suriya Molligoda 33 Anthony Ausage 28* Jackson Crook 27 Michael Stringer 2-48	
15	27-Jan-24	Melbourne Falcons	def by	Youlden Parkville	Flemington Road Oval
		<b>182</b> Harsh Patel 93 VISHNU MANIKANDAN NAIR 27 Vikas Sangwan 26 Jack Giacomo 5-35 Joshua Aldridge 2-21		2/187 Jack Perkins 76* Angus Ross 69*	
16	3-Feb-24	Melbourne City	def	Youlden Parkville	Western Oval
		<b>168</b> Varun Thakur 97 Tamilselvan Mettupatti Sankar 43 Irfam Azam 5-18 Siddhant Godbole 4-19		<b>28</b> Sujith Kempu 3-2 Raushan Anand 3-5 Gaurav Deshwal 2-10	
17	10-Feb-24	Youlden Parkville	def	Parkville District	Ryder Oval
		<b>2/220</b> Angus Ross 100* Sibasish Rout 71 Daniel Shepherd 34* Unni Krishnan R 2-38		<b>6/219</b> Hudson Tippett 51 Thomas McQuillan 50 Nishant Shekhar 42 Andrew Phillips 3-34	
18	17-Feb-24	Youlden Parkville	def	Burnley CYMS	Ryder Oval
		<b>8/169</b> Asheet Tak 83 Sibasish Rout 38 Daniel Passante 3-32 Bala Mantripragada 2-30		<b>167</b> Daniel Passante 40* Rohan Barclay 25 Jasper Paevere 3-29 Andrew Phillips 2-17	
19	24-Feb-24	Melbourne Falcons	def	Youlden Parkville	Flemington Road Oval
		<b>143</b> KULDIP JOSHI 32 Andrew Phillips 4-27 Michael Stringer 2-50 Arvind Bazaz 2-9		<b>139</b> Tem Farrell 45 VISHNU MANIKANDAN NAIR 4-18 Mandeep Singh 3-29	

## SECOND ELEVEN - WON 4 LOST 12 DRAW 4 (Cont.)

Round	Dates	Home Team	٧	Away Team	Venue
20	2-Mar-24	Sacred Heart	def	Youlden Parkville	Cordner Oval
		<b>4/71</b> Aldo Lagona 28* Ashwin Kumar 2-21		<b>69</b> Shaun Buttigieg-Clarke 5-12 Jared Painter 4-23	

### THIRD ELEVEN - WON 6 LOST 10 DRAW 4

IHIRD ELEVEN - WON 6 LOST 10 DRAW 4							
Round	Dates	Home Team	V	Away Team	Venue		
1	7-Oct-23	Flemington Colts	drew	Youlden Parkville	Turf		
2	15-Oct-23	Maribyrnong Park St Marys	drew	Youlden Parkville	Oval #1 South		
		<b>125</b> Oliver Kinross 55 Andrew Phillips 4-13 Vincent Bush 2-11 Eamon Pizzey 2-8		3/5 Nathan Furneaux 2-1			
3	21-Oct-23	Youlden Parkville	def by	Royal Park Reds	McAlister Oval		
		<b>9/159</b> Derek Dewey 51 Muneeb Khan 44 Michael Hutchison 4-21 Max Lillywhite 2-17 Nikhil Sandeep 2-24		<b>9/201cc</b> Yashwant Kaul 77 Reggie Campbell 50* Jarrod Brown 35 Joshua Aldridge 4-10			
4	28-Oct-23	Youlden Parkville	def	Brunswick	McAlister Oval		
		9/238 Medhansh Bhosle 100 Adrian Betts 26 Xavier Murphy 26* Akhil Guduri 3-33 Andrew Read 2-20 Aiden Martin 2-21		6/252cc Jordan Taylor 45 Baljeet Singh 37 Andrew Read 35 Gareth Cox-Martin 31 Siddharth Kumar 30 HAIDER BUTT 28* Joshua Aldridge 2-43			
5	4-Nov-23	Youlden Parkville	def by	Reds	McAlister Oval		
		<b>8/182</b> Salman Butt 42 Adrian Betts 32 Xavier Murphy 25 Vamsi Kiran Kapala 2-20		<b>4/185cc</b> Mehar Putsakayala 52 Praveenraj Mani 38 MOHAN RAGAVAN 34* Varun Mathur 25			
6	11-Nov-23	Indigos	def by	Youlden Parkville	Crawford Oval		
		<b>109</b> Harishankar Valavanur Shekar 32 Joseph White 4-19 Vinod Bagi 4-23 Adam Tucker 2-24		<b>8/113</b> John D'Alessandro 31* Aravinda Reddy Tamatam 2-20 Kartheek Garepally 2-23 Harishankar Valavanur Shekar 2-24			
7	18-Nov-23	Williamstown Colts	def	Youlden Parkville	Greenwich Reserve		
		<b>6/235cc</b> Jeremy Shaw 103 Farhan Mohammed 46 John D'Alessandro 2-18		<b>180</b> Ashley Medell 34 Harsh Sinha 30 Reece Cardoza 3-28 Haashim Khan 2-17 Ricky Hobson 2-23			
8	25-Nov-23	Royal Park Reds	def	Youlden Parkville	Walker West		
		<b>8/238cc</b> Fraser Wray 81 Reggie Campbell 79 Eamon Pizzey 5-48 Joseph White 2-47		<b>108</b> Tarun Talwar 45 Max Lillywhite 3-40 Reza Mohammed 2-1 Nikhil Sandeep 2-11 Thomas Snowdon 2-41			
9	2-Dec-23	Youlden Parkville	drew	Flemington Colts	Ryder Oval		
10	9-Dec-23	Youlden Parkville	drew	Williamstown Colts	McAlister Oval		
11	16-Dec-23	Reds	def by	Youlden Parkville	Walker East		
		<b>9/178cc</b> MOHAN RAGAVAN 50 Manikandan Sambath Kumar 30 Mehar Putsakayala 29 Muneeb Khan 3-23 Ashwin Kumar 3-37		<b>8/184</b> Daniel Shepherd 55 Muneeb Khan 31 Adrian Betts 28 Vamsi Kiran Koppala 4-49			
12	6-Jan-24	Brunswick	def by	Youlden Parkville	McDonald Reserve (Coburg)		
		<b>158</b> HAIDER BUTT 68 Sanjeev Sinha 3-13 John D'Alessandro 3-25 Eamon Pizzey 2-5		<b>9/162</b> John D'Alessandro 33 Syed Sabah Hassan 26* Harsh Sinha 25 HAIDER BUTT 2-15 Zaine Welsh 2-30 Craig Rowe 2-59			
13	13-Jan-24	Maribyrnong Park St Marys	def	Youlden Parkville	Overland reserve		
		<b>177</b> Joshua Gorry 47 Rory Mcnamara 45 Tyler Mcnamara 25 Divyank Tiwari 3-43 Ashwin Kumar Gopalan 2-35 Sanjeev Sinha 2-9		<b>129</b> Muneeb Khan 66 Joshua Gorry 4-18 Xavier Firman 3-26 Brad Hunter 2-14			

## THIRD ELEVEN - WON 6 LOST 10 DRAW 4 (Cont.)

				`	,	
14	4 20	)-Jan-24	Royal Park Reds	def	Youlden Parkville	Walker West
			<b>5/213</b> Reggie Campbell 70* Thomas Snowdon 33 Sanjeev Sinha 3-33		<b>209</b> Medhansh Bhosle 54 John D'Alessandro 29 Muneeb Khan 27 Nicholas Browning 2-25 Thomas Snowdon 2-29 Jarrod Brown 2-32	
15	5 28	-Jan-24	Youlden Parkville	def	Indigos	McAlister Oval
			<b>5/194</b> Daniel Shepherd 127 Utkarsh Vartak 2-19		<b>6/191</b> Pavan Veera 75 Utkarsh Vartak 28 Lakhwinder Virk 28 Sanjeev Sinha 2-26	
16	6 4-I	Feb-24	Youlden Parkville	def by	Maribyrnong Park St Marys	McAlister Oval
			<b>92</b> Adam Tucker 27 Shaun Guerra 4-15 Brad Hunter 4-6		4/93 Joshua Gorry 42* Sanjeev Sinha 2-27	
17	7 10	)-Feb-24	Reds	def	Youlden Parkville	Walker East
			<b>9/234cc</b> Aravind Pachaiappan 57 Varun Mathur 49 Praveenraj Mani 42 Mohammad Rafi 34 Muneeb Khan 4-34 Ashwin Kumar Gopalan 2-31		<b>123</b> Adrian Betts 30 Rhidian Thomas 5-26 Manohar Balasubramanian 2-14 Vamsi Kiran Koppala 2-32	
18	8 17	'-Feb-24	Brunswick	def by	Youlden Parkville	McDonald Reserve (Coburg)
			190 Mark Anthony Legg 50 Christopher West 28 Manuda Koku Hennedige 25 Xavier Murphy 2-15 Joseph White 2-21 Muneeb Khan 2-38		<b>4/193</b> Muneeb Khan 59 Adrian Betts 52* Medhansh Bhosle 48	
19	9 24	-Feb-24	Youlden Parkville	def by	Indigos	McAlister Oval
			<b>78</b> Lakhwinder Virk 4-10 Vikram Kanse 2-18 Prashanth Chinnappan 2-24		<b>0/80</b> Vikas Bhutani 35* Lakhwinder Virk 28*	
20	0 2-1	Mar-24	Youlden Parkville	def	Williamstown Colts	McAlister Oval
			<b>7/166</b> Medhansh Bhosle 38 Derek Dewey 33 Divyank Tiwari 27* Arman Mohammed 3-28 Haashim Khan 2-23		<b>9/164cc</b> Steven Bratby 42* Cyriac Mathew 27 Eamon Pizzey 2-18 John D'Alessandro 2-24 Joseph White 2-32	

## **FOURTH ELEVEN** - WON 9 LOST 8 DRAW 4

Round	Dates	Home Team	V	Away Team	Venue
1	8-Oct-23	Youlden Parkville	drew	ттѕ	Ryder Oval
2	15-Oct-23	Brunswick	drew	Youlden Parkville	McDonald Reserve (Coburg)
		4/47			
3	22-Oct-23	Indigos	def	Youlden Parkville	Crawford Oval
		<b>6/139</b> Vishwanath Annamraju 62 Hasan Raza 3-30		<b>137</b> Vincent Bush 36 Pavan Kumar Kora 5-15 Srinivasa Baireddy 2-14 Hasnain Hussain Syed 2-31	
4	29-Oct-23	Power House	def	Youlden Parkville	HG Smith Oval
		<b>8/213</b> Purandar Raj Manoharan 54 Ravi Dubey 36 Vijay Kumar 27 Kaushik Gayal 25 Andrew Skate 2-22 David Fornito 2-44 Vinod Bagi 2-48		<b>6/212cc</b> Arshdeep Singh 40 Andrew Skate 32 Blake Proud 28 Milan Modi 2-23 Kunal Bhardwaj 2-26	
5	5-Nov-23	Footscray United	def by	Youlden Parkville	Scovell Reserve
		<b>4/258cc</b> Jason King 73 Himeth Peiris 62 James Salamito 60* Fill-in 27 Syed Sabah Hassan 2-52		<b>142</b> Salman Butt 51 Blake Proud 28 Jason King 2-32	Footscray United lost due to ineligible player
6	12-Nov-23	Sunrise	def by	Youlden Parkville	Walker East
		<b>216</b> Jeel Amin 61 Xavier Murphy 3-27 Michael Stringer 2-31 Salman Butt 2-37		<b>8/219cc</b> Tarun Talwar 53 Salman Butt 51 Aneesh Tak 34 Vedant Patel 2-29 Rakeshkumar Prajapati 2-30	

# FOURTH ELEVEN - WON 9 LOST 8 DRAW 4 (Cont.)

Round	Dates	Home Team	V	Away Team	Venue
7	19-Nov-23	Youlden Parkville	def	Moonee Valley	Ryder Oval
		<b>7/289cc</b> Jack Perkins 84 Vincent Bush 74* William Aldridge 46 Sukhdeep Singh 3-45 Vinny Singh 2-50		<b>9/258</b> Prashant Hirani 79 Maksudur Rahman 47 Sagar SS Bhatia 38 Vinod Bagi 3-37 Michael Stringer 3-54	
8	26-Nov-23	Youlden Parkville	drew	Indigos	Ryder Oval
9	3-Dec-23	TTS	def	Youlden Parkville	Corben Oval
		<b>8/96cc</b> Pruthviraj Chavan 30 Sanjeev Sinha 2-11 Xavier Murphy 2-11 Syed Sabah Hassan 2-22		<b>91</b> Salman Butt 25 Yash Patel 2-13 Pruthviraj Chavan 2-25	
10	10-Dec-23	Moonee Valley	def by	Youlden Parkville	Ormond Park - Oval #1 West
		<b>5/140cc</b> Sukhdeep Singh 74 Hugh Almond 2-31		<b>8/143cc</b> Jack Giacomo 59 Vincent Bush 31 Harsh Sinha 25* Sagar SS Bhatia 3-15 Stephen Ward 2-21 Prashant Hirani 2-22	
11	17-Dec-23	Youlden Parkville	def	Footscray United	Ryder Oval
		<b>7/245cc</b> Vincent Bush 107 Rod Aldridge 33 Blake Proud 26 Daniel Melican 2-53		<b>187</b> James Salamito 125 Xavier Murphy 3-29 Tarun Talwar 2-24 Hasan Raza 2-36	
12	7-Jan-24	Youlden Parkville	drew	Power House	Ryder Oval
13	14-Jan-24	Brunswick	def by	Youlden Parkville	Alex G Gillon Oval
		<b>9/188</b> Robert Anderson 61 Craig Rowe 38 Zaine Welsh 28 Tarun Talwar 5-39		197 William Aldridge 47 Derek Dewey 40* Tarun Talwar 31 Medhansh Bhosle 27 Zaine Welsh 6-17 Ranjit Dadwal 2-39	
14	21-Jan-24	Indigos	def	Youlden Parkville	Crawford Oval
		<b>4/120</b> Sai Chaitanya Chatrati 57* Sourabh Nagpal 34* Xavier Murphy 4-15		<b>108</b> pavan kumar kora 3-14 Kiran Baireddy 2-10 Hasnain Hussain Syed 2-18 Srinivasa Baireddy 2-20	
15	28-Jan-24	Youlden Parkville	def	Sunrise	Ryder Oval
		<b>3/270cc</b> Vincent Bush 124* Jack Perkins 88		<b>256</b> Jay Patel 103 Rakeshkumar Prajapati 47 Vishal Brahmbhatt 27 Vincent Bush 4-32 Joshua Aldridge 3-30	
16	4-Feb-24	Youlden Parkville	def by	Brunswick	Ryder Oval
		<b>156</b> Vincent Bush 35 Arvind Bazaz 32 Ricky Sidhu 3-42 Hamish MacLaren 2-44		2/157 Giri Rathakrishnan 61* Zaine Welsh 43*	
17	11-Feb-24	Youlden Parkville	def	Footscray United	Ryder Oval
		1/147 Vincent Bush 55* Jack Perkins 41 William Aldridge 30*		<b>145</b> Ben Clarke 43 James Salamito 30 Jack Giacomo 6-20 Michael Stringer 2-18	
18	18-Feb-24	Youlden Parkville	def by	Power House	Ryder Oval
		<b>158</b> Arvind Bazaz 40 Hasan Raza 30 Blake Proud 27 William Aldridge 26 Gaurav Gupta 4-19 Milan Modi 3-28		<b>7/262cc</b> Ravi Dubey 64 Kaushik Gayal 58 Ashish Chauhan 43 Chaitanya Bhatia 41 Tarun Talwar 2-42	
19	25-Feb-24	Sunrise 8/278 Jeel Amin 86 Rakeshkumar Prajapati 69 KRUSHIK PATEL 32 Jay Amin 26 Tarun Talwar 3-38 Ashwin Kumar 2-38	def	Youlden Parkville 9/276cc Jack Giacomo 108 Ashley Medell 54 David Fornito 33 William Aldridge 27 KRUSHIK PATEL 3-56	Walker East
20	3-Mar-24	Hasan Raza 2-51 Moonee Valley	def by	Youlden Parkville	Ormond Park - Oval #1 West
		<b>184</b> Sagar SS Bhatia 47* Prashant Hirani 39 Ashwin Kumar 5-57 Tarun Talwar 2-31		<b>9/190cc</b> Xavier Murphy 36* Harsh Sinha 26 Jack Giacomo 25 Prashant Hirani 3-36	
SF	10-Mar-24	Power House	def	Youlden Parkville	HG Smith Oval
		<b>4/246cc</b> Kaushik Gayal 89 Sanket Parmar 82* Kunal Bhardwaj 33		<b>65</b> Milan Modi 3-8 Purandar Raj Manoharan 2-4 Saurabh Vaghela 2-6 Hamid Shah 2-8	

# FIFTH ELEVEN - WON 9 LOST 8 DRAW 4

Round	Dates	Home Team	V	Away Team	Venue
1	7-Oct-23	Youlden Parkville	drew	Parkville District	McAlister Oval
2	15-Oct-23	Power House	drew	Youlden Parkville	Fawkner Park 5 (CT3)
3	21-Oct-23	Reds	def by	Youlden Parkville	Walker West
		<b>124</b> Jack Murphy 3-4 Joseph White 2-22 Farhan Ulhaq 2-37		<b>5/230cc</b> John Pearce 81* Joseph White 43 Nikhil Raj Rajasekaran 2-29	
4	29-Oct-23	Sacred Heart	def by	Youlden Parkville	Fawkner Park 5 (CT3)
		<b>8/165cc</b> Matthew Stevens 58 Josh Edworthy 48 Andrew Macaulay 27* Xavier Murphy 5-19 Sanjeev Sinha 2-22		<b>8/166</b> Derek Dewey 47 Thomas Watson 33 Archie Pearce 25 Andrew Macaulay 3-18 Romendra Stephen 3-32 Kyle Oppelaar 2-33	
5	4-Nov-23	South Yarra	def by	Youlden Parkville	Como East
		203 Kris Arvind 45 Arwinder Singh 42 Hemanth Gangavarapu 29 Shiv Subramanian 25 Sanjeev Sinha 5-36 Divyank Tiwari 2-24		<b>6/204</b> Rod Aldridge 63* Divyank Tiwari 62 Thomas Watson 26 Hemanth Gangavarapu 3-33 Adil Aga 2-52	
6	11-Nov-23	Youlden Parkville	def	Emerald Hill	McAlister Oval
		<b>8/198cc</b> Derek Dewey 85 Mahendra Reddy 27 Sam Fitzpatrick 3- 36 Miles Howie 2-46		<b>107</b> Farhan Ulhaq 5-20 KAVIRATHNA D SILVA 2-17	
7	18-Nov-23	Youlden Parkville	def by	National	McAlister Oval
		144 John Pearce 55 Rohan Gulavani 3-22 Jagadeesh Manikanta Mygapula 2-21 Brindavan Dasika 2-29 Gopala Krishna Pabinedi 2-30		<b>9/180cc</b> Sanjay Gadapa 48 Shubhneet Gulati 30 Brindavan Dasika 30* Anil Pant 25 Syed Sabah Hassan 3-24 KAVIRATHNA D SILVA 3-33 Mahendra Reddy 2-23	
8	26-Nov-23	Youlden Parkville	def	Reds	Walker West
		<b>9/216</b> Archie Jones 50* Joseph White 29 Dave Rogerson 3-51 Nikhil Raj Rajasekaran 2-16		<b>9/214cc</b> Thomas Skinner 66 Vasanth SUKUMARAN KOLLAPURI 45 Timothy Phillips 28 Sanjeev Sinha 2-17 Jack Murphy 2-29 Tony Van Beek 2-52	
9	2-Dec-23	Parkville District	drew	Youlden Parkville	HG Smith Oval
10	10-Dec-23	National	def	Youlden Parkville	Cordner Oval
		<b>94</b> Aanand Sitaraman Ramamoorthy 51 Henry Newing 2-14 Adam Tucker 2-14 Daniel Jumpertz 2-7		<b>78</b> Matt Clark 28 Srivathsan Anbil Raghuraman 3-13 Jagadeesh Manikanta Kumar Mygapula 3-5 Aanand Sitaraman Ramamoorthy 2-14	
11	16-Dec-23	Youlden Parkville	def by	South Yarra	McAlister Oval
		<b>9/161cc</b> Archie Pearce 36 Jack Murphy 34 Hemanth Gangavarapu 3-27 Jake Howl 2-19		<b>6/163</b> Abhay Avadhani 32 ARTHUR MOORE 29* Hemanth Gangavarapu 29 Henry Newing 2-34	
12	7-Jan-24	Sacred Heart	drew	Youlden Parkville	Fawkner Park 1
13	13-Jan-24	Youlden Parkville	def by	Power House	McAlister Oval
		<b>126</b> Rod Aldridge 36 Sanchit Bhatia 4-16 Manjot Singh 3-25 Gaurav Gupta 2-29		<b>3/128</b> Nimesh Nair 46 Sanjeev Kumar 37 Ashish Chauhan 28	
14	20-Jan-24	Youlden Parkville	def	Reds	McAlister Oval
		<b>7/217cc</b> John Pearce 68 Archie Pearce 54 Arun Balasubramanian 4-29 Nikhil Raj Rajasekaran 2-35		<b>151</b> Vasanth SUKUMARAN KOLLAPURI 37 Arulmanoj Louis 35 Joseph White 4-24 Tony Van Beek 3-20	
15	27-Jan-24	Emerald Hill	def by	Youlden Parkville	Warwick Armstrong Oval
		<b>146</b> Jay Lohia 33 Xavier Murphy 4-15 Ashwin Kumar Gopalan 2-22		<b>7/199cc</b> Jack Murphy 51 John Pearce 40 Honey Raut 32 Ruben Pateman 2-17 Sam Fitzpatrick 2-27 Adrian Rimmer 2-33	

## FIFTH ELEVEN - WON 9 LOST 8 DRAW 4 (Cont.)

Round	Dates	Home Team	V	Away Team	Venue
16	3-Feb-24	Power House	def	Youlden Parkville	Fawkner Park 5
		2/108 Ashish Chauhan 66*		<b>105</b> Vince Murphy 25 Manjot Singh 4-20 Gurpreet Singh 2-13 Prabhamrit Raryan 2-21 Sanchit Bhatia 2-21	
17	11-Feb-24	Youlden Parkville	def by	South Yarra	McAlister Oval
		<b>99</b> Matthew Perkins 27 Matthew Ainsworth 5-16 Jordan Hume 2-24		<b>7/202cc</b> Lachlan Scott 76 Alex Wilson 45 Hemanth Gangavarapu 26 Archie Jones 2-12 Henry Newing 2-39	
18	17-Feb-24	Youlden Parkville	def	Sacred Heart	McAlister Oval
		<b>177</b> Kyle Oppelaar 4-25 Daniel Quinn 3-23 James Lewis 2-48		<b>114</b> Vinay Kumar 43 Matthew Stevens 40 Jack Giacomo 4-19 Honey Raut 2-6	
19	24-Feb-24	Emerald Hill	def by	Youlden Parkville	Warwick Armstrong Oval
		<b>8/96cc</b> Josh Lynskey 38* Farhan Ulhaq 4-14 Ben Aldridge 3-25		<b>4/97</b> Archie Pearce 29 Matthew Perkins 27	
20	3-Mar-24	National	def	Youlden Parkville	Fawkner Park 4
		<b>7/196</b> Anil Pant 54 Sanjay Gadapa 37 Rajesh Choicheri 28 Hamish Pearce 2-30 Ben Aldridge 2-36		<b>6/195cc</b> John Pearce 40 Rufus Jones 38 Jack Murphy 32* Hamish Pearce 29 Matthew Perkins 26 Bala Subramanyam Pasupuleti 3-44	
SF	9-Mar-24	Parkville District	def	Youlden Parkville	HG Smith Oval
		<b>6/101</b> Rishab Shetty 41 Joseph White 3-8 Sanjeev Sinha 2-15		<b>100</b> Vince Murphy 28 Rishab Shetty 5-8 Kandeeban Bharathi babu 3-13	

# **SIXTH ELEVEN** - WON 3 LOST 13 DRAW 4

Round	Dates	Home Team	V	Away Team	Venue
1	8-Oct-23	Melbourne Strikers	drew	Youlden Parkville	Turf #2 - Central
2	15-Oct-23	Flemington Colts	drew	Youlden Parkville	JJ Holland Reserve
3	22-Oct-23	Youlden Parkville	def by	Maribyrnong Park St Marys	Ryder Oval
		116 Jack McLeod 38 Gaurav Arora 25 Varun Anerali 4-18 Sai Shubam Reddy Kotta 3-28 Satyanath Agulla 2-25		<b>192</b> Varun Anerali 84 Shashank Reddy Chitukula 27 Xavier Murphy 4-36 Joseph White 3-31	
4	29-Oct-23	Youlden Parkville	def by	Power House	Ryder Oval
		<b>9/145cc</b> Ammar Ulhaq 59* Prabu Chandrapuram Velusamy 4-23 Karthik Sukumar 2-20		<b>7/146</b> Shabarish Raykar 27* Kingston Alfred 26 Krishnakanth Vempaty 26 vinodh samuel 25 Arham Muhammad 3-21 Ammar Ulhaq 2-16	
5	5-Nov-23	Youlden Parkville	def by	Melbourne City	Ryder Oval
		<b>185</b> Tarun Talwar 42 Zeeshan Ahmer 27 Rahul Jhamb 2-30 Siddharth Srinivasan 2-40		<b>4/190</b> Mahesh Krishnamurthy 102 Arjun Nambi 26 Huzaifah Irfan 2-20	
6	12-Nov-23	Youlden Parkville	def by	Indigos	Ryder Oval
		116 Rod Aldridge 47* Krithik Dakshinamurthy 2-24 Veera Pipuri 2-24 Akhil Kumar Gangavarapu 2-26 Akhil Chaitanya Morsa 2-9		<b>4/117</b> Varma Ganapathiraju 61 Joseph White 2-34	
7	19-Nov-23	Moonee Valley	def by	Youlden Parkville	Ormond Park
		193 Prem Anand Janarthanan 56 Adeel Babur 41 Rahis Baig 28 Rufus Jones 2-19 Farhan Ulhaq 2-24 KAVIRATHNA D SILVA 2-40		<b>6/268cc</b> Rod Aldridge 94 Yash Balyan 55 Rufus Jones 49 Rupesh Kumar Chhatri 2-44 Pratik Gare 2-50	

# SIXTH ELEVEN - WON 3 LOST 13 DRAW 4 (Cont.)

Round	Dates	Home Team	v	Away Team	Venue
8	26-Nov-23	Maribyrnong Park St Marys	def	Youlden Parkville	Oval #1 South
		<b>220</b> Yathender Reddy Pannala 75* Karthik Mamidichetti 30 Sai Shubam Reddy Kotta 29 Farhan Ulhaq 4-55 Rod Aldridge 3-7 Muhammad Farzan Ansari 2-52		89 Yathender Reddy Pannala 3-20 Kodanda VEDURUPARTHI 2-11	
9	3-Dec-23	Youlden Parkville	drew	ттѕ	Ryder Oval
10	10-Dec-23	Youlden Parkville	def	Moonee Valley	Ryder Oval
		<b>135</b> Yash Balyan 41 Gaurav Arora 32 Prem Anand Janarthanan 5-34 Jasbir Rana 2-37		<b>131</b> Naga chaitanya Mandali 31 Mohammed Minhajuddin Soofi 28 Andrew Phillips 2-7 Divyank Tiwari 2-16 Muhammad Farzan Ansari 2-20	
11	17-Dec-23	Melbourne City	def	Youlden Parkville	Western Oval
		<b>7/215cc</b> Mahesh Krishnamurthy 114 Ashok Uppalapati 30 Farhan Ulhaq 3-30 Divyank Tiwari 2-29 Ashish Chandelia 2-37		<b>162</b> Divyank Tiwari 34 Mahendra Reddy 26 Abdul Haseeb Rahi 25 ABHAY KUMAR 2-28 Rajesh Lingutla 2-33	
12	7-Jan-24	Power House	drew	Youlden Parkville	HG Smith Oval
13	14-Jan-24	Youlden Parkville	def by	Flemington Colts	Ryder Oval
		64 Paul Posar 6-18 Sean Posar 2-14		1/68 Jack Williams 31*	
14	21-Jan-24	Youlden Parkville	def by	Maribyrnong Park St Marys	Ryder Oval
		<b>138</b> Farhan Ulhaq 45* Joseph White 31 Yathender Reddy Pannala 5-26 Varun Anerali 2-18		272 Shashank Reddy Chitukula 64 Yathender Reddy Pannala 50 Satyanath Agulla 33 Varun Anerali 33 Yuvi prasad Dhegavath 33 Rohit Koppula 25* Joseph White 4-52 Syed Shabber Abbas Rizvi 2-12 Farhan Ulhaq 2-28	
15	28-Jan-24	Indigos	def	Youlden Parkville	Flemington Road Oval
		9 / 172 Ahmad Abdullah 35 Lakshmi Suri 25 Farhan Ulhaq 3-27 Yash Balyan 2-19 Irfan Khan 2-26		<b>9/170cc</b> Archie Jones 28 Gaurav Arora 26 Chandra Nalla 3-34 Prashanth Chinnappan 2-21 Akhil Kumar Gangavarapu 2-30	
16	4-Feb-24	Flemington Colts	def by	Youlden Parkville	JJ Holland Reserve
		<b>124</b> Elias Fernandez 47 Joshua Plint 38 Tony Van Beek 2-11 Henry Newing 2-17 Jude Parsons 2-31		<b>9/125</b> Jude Parsons 28* Brad Alcock 4-7 Paul Posar 2-14	
17	11-Feb-24	Melbourne City	def	Youlden Parkville	Western Oval
		<b>193</b> Akhash Swaminathan 46 Sundara Manikandan Karuppiah 45 Rahul Jhamb 36 Vinod Bagi 4-44		<b>88</b> Arun Murali 3-16 Nipun Tomer 2-11 srinivas venkataramanan 2-7	
18	18-Feb-24	Yash Balyan 3-35 Power House	def	Youlden Parkville	HG Smith Oval
		<b>6/219cc</b> Pagalavan Senguttuvan 56 Karthik Sukumar 50 Shabarish Raykar 42 Farhan Ulhaq 3-39		<b>145</b> Doug Skate 54 Karthik Sukumar 3-13 Rajashekaran Shanmugham 3-33 Nirmal Soundarrajan 2-20	
19	25-Feb-24	Youlden Parkville	def by	Indigos	Ryder Oval
		<b>122</b> Farhan Ulhaq 34 Krithik Dakshinamurthy 3-23 teja Appasani 3-54 Prashanth Chinnappan 2-11 and <b>4/68</b>		<b>7/172dec</b> Varma Ganapathiraju 65 Akhil Kumar Gangavarapu 50 Lakshmi Suri 30 KAVIRATHNA D SILVA 3-21 Vinod Bagi 2-27 Farhan Ulhaq 2-40	
20	3-Mar-24	Youlden Parkville	def by	Moonee Valley	Ryder Oval
		9/213 Joseph White 55 Henry Newing 42 Farhan Ulhaq 41 Prem Anand Janarthanan 3-34 David Lubansky 2-17 Bharath Lalam 2-42		216 Rahis Baig 62 Prem Anand Janarthanan 54 Eden Del Citto 26 Gaurav Arora 3-25 Farhan Ulhaq 3-31 Jude Parsons 3-35	

## **SEVENTH ELEVEN** - WON 4 LOST 12 DRAW 4

Round	Dates	Home Team	V	Away Team	Venue
1	8-Oct-23	Youlden Parkville	drew	South Yarra	McAlister Oval
2	14-Oct-23	Youlden Parkville	drew	Williamstown Colts	McAlister Oval
3	21-Oct-23	Emerald Hill	def	Youlden Parkville	Warwick Armstrong Oval
		<b>131</b> Dustin Roberts 28 Mick Jumpertz 3-14 Tony Van Beek 2-35		<b>125</b> Rik Brown 52 Josh Lynskey 3-11 Miles Howie 3-25 Dustin Roberts 2-22 Matthew Boyle 2-31	
4	28-Oct-23	Sacred Heart	def	Youlden Parkville	Fawkner Park 1
		<b>8/204cc</b> Sumeet Kararia 60 Mark Langworthy 53 Frank Loiacono 27 Lachlan Hopcraft 3-20 Tony Van Beek 2-32		<b>6/150</b> Troy West 55* Nicholas Blackmore 34 Tim Meldrum 4-35	
5	4-Nov-23	Parkville District	def	Youlden Parkville	HG Smith Oval
		<b>7/191dec</b> Kashi Kishore 52 Antariksh Ambasht 51 Anil Malleshappa 33 Ewan Campbell 4-20		109 Greg Banova 25 Jacob Halls 5-33 Raunak Jambhulkar 2-10 Suhas Jayasimha 2-19 and 1/46	
6	11-Nov-23	Flemington	def	Youlden Parkville	Walter Street Reserve
		<b>8/271cc</b> phillip congues 100 Mitchell Welsh 32 Anthony Ausage 31* Jeremy Little 29 Paul Le Sueur 3-47 Mark Ryan 2-43		<b>143</b> Tony Van Beek 34 Mark Ryan 31 Rory Donnelly 3-22 Clarke Rossiter 2-15 Marcus Warhurst 2-18	
7	19-Nov-23	Youlden Parkville	def by	Brunswick	McAlister Oval
		<b>196</b> Amit Malik 59* Nicholas Blackmore 43 Mick Jumpertz 29 Christopher Pratt 3-28 Frank Foale 2-18 Manuda Koku Hennedige 2-33		<b>7//263cc</b> Lincoln Allan 101 Jack Nolte 34 Dean Anderson 28 Tony Van Beek 3-52 Daniel Jumpertz 2-29	
8	25-Nov-23	Youlden Parkville	def	Emerald Hill	McAlister Oval
		<b>7/168</b> Troy West 48 Rik Brown 45* Adrian Rimmer 5-14		<b>8/166</b> cc Charles Ellis 72* Brian Mckenna 33 Tony Van Beek 3-29 Daniel Jumpertz 2-12	
9	2-Dec-23	South Yarra	drew	Youlden Parkville	Como West
10	9-Dec-23	Brunswick	drew	Youlden Parkville	McDonald Reserve (Coburg)
11	17-Dec-23	Youlden Parkville	def by	Parkville District	McAlister Oval
		<b>87</b> Pratik Naidu 4-24 Ritesh Kumar 3-21 Vadiraj Kulkarni 2-4		<b>7/89</b> Paul Le Sueur 2-19 Christopher Chapman 2-25	
12	6-Jan-24	Youlden Parkville	def	Sacred Heart	McAlister Oval
		<b>7/242cc</b> Rik Brown 100 Shivraj Bhosle 34 Tony Van Beek 25 Tim Meldrum 4-25		<b>118</b> Steele Robertson 25* Paul Le Sueur 5-35 Daniel Jumpertz 3-15	
13	13-Jan-24	Williamstown Colts	def	Youlden Parkville	Oval #1
		1/234 Hassan Buttar 100* Steve Sharma 96*		<b>8/228cc</b> Matthew Perkins 101 Daniel Jumpertz 28	
14	20-Jan-24	Emerald Hill	def	Youlden Parkville	Warwick Armstrong Oval
		246 Jacob Dyer 77 Joshua Beets 68 Sam Campbell 37 Jude Parsons 3-24 Daniel Jumpertz 2-25 Ewan Campbell 2-30		<b>136</b> Jude Parsons 68 Adrian Rimmer 4-11 Miles Howie 2-19	
15	27-Jan-24	Youlden Parkville	def by	Flemington	McAlister Oval
		<b>106</b> Troy West 26 Wayne Attard 3-15 Raspreet Singh 2-13 Ashwal Malik 2-28		9/174cc Nathan Holden 50 MUHAMMAD TAYYAB SAFWAN 26 Steven Dessmann 25 Ben Aldridge 3-27 Daniel Jumpertz 2-17 Paul Le Sueur 2-28	
16	3-Feb-24	Youlden Parkville	def	Williamstown Colts	McAlister Oval
		1/163 Nicholas Blackmore 51 Lachlan Hopcraft 51*		<b>9/161</b> cc Dillen Costa 47 Ben Aldridge 3-20 Bede Mullan 2-28 Ayush Tyagi 2-38	

## **SEVENTH ELEVEN** - WON 4 LOST 12 DRAW 4 (Cont.)

Round	Dates	Home Team	V	Away Team	Venue
17	10-Feb-24	Youlden Parkville	def by	Parkville District	McAlister Oval
		<b>9/173cc</b> Honey Raut 47* Nicholas Blackmore 25 Troy West 25 Suhas Jayasimha 3-26 Anil Kumar Malleshappa 3-36		<b>5/174</b> Kashi Kishore 62 Pratik Naidu 55 Tony Van Beek 2-27 Honey Raut 2-37	
18	18-Feb-24	Youlden Parkville	def by	Sacred Heart	McAlister Oval
		<b>8/177cc</b> Troy West 42 Vince Murphy 31 Steele Robertson 4-29 Mark Langworthy 2-21		<b>4/179</b> Patrick O'Brien 54 Joel White 52	
19	24-Feb-24	Flemington	def	Youlden Parkville	Walter Street Reserve
		<b>2/132</b> Jackson Ferguson 63* Kunal Parekh 43* Nicholas Blackmore 2-26		<b>130</b> Rik Brown 29 Jonathan Graham 25 Raspreet Singh 5-23 Ashwal Malik 2-22 Rory Donnelly 2-9	
20	2-Mar-24	Brunswick	def by	Youlden Parkville	McDonald Reserve (Coburg)
		<b>9/228cc</b> Kiran Long 63 Adam Brennan 55 Thomas Martin 30 Bryce Sarah 26* Paul Le Sueur 3-25 Greg Banova 3-5		<b>4/234</b> KAVIRATHNA D SILVA 64* Greg Banova 59* Nicholas Blackmore 46	

## **EIGHTH ELEVEN** - WON 5 LOST 11 DRAW 4

Round	Dates	Home Team	V	Away Team	Venue
1	8-Oct-23	Edinburgh	drew	Youlden Parkville	E.O. McCutcheon Oval
2	15-Oct-23	Brunswick	def	Youlden Parkville	McDonald Reserve (Coburg
		<b>2/129cc</b> Adam Brennan 67 Zachary Chamberlain 29*		<b>7/110</b> Mahendra Reddy 47* Gaurav Arora 30 SHAIK HEMAD FAISAL 2-20 Archie Liddell 2-36	
3	22-Oct-23	Youlden Parkville	def by	Melbourne City	McAlister Oval
		10/163 Mohammad Ilyas Nadeem 46 Mark Ryan 29* Rajarajan Selvaraj 2-13 Rajesh Pudupadi Balachander 2-18 Mohan Kangutkar 2-26 Atharva Deshpande 2-28		5/167 Sunny Teotia 61 Nakul Kumar 36	
4	29-Oct-23	Youlden Parkville	def by	TTS	McAlister Oval
		<b>167</b> Ashish Thakur 51 Oliver Fortescue 33 Mark Ryan 25 Nick Quon 4-38 Devesh Khanna 2-0 Evan Kane 2-25 Elliot van Duuren 2-47		<b>8/201cc</b> Luka Muller 85 Stuart Cummins 47 Matthew Dunkley 28 Lachlan Hopcraft 2-23 Mark Ryan 2-28	
5	5-Nov-23	Youlden Parkville	def	Parkville District	McAlister Oval
		<b>5/163</b> Jude Parsons 67* Oliver Fortescue 29 Brendan O'Sullivan 3-25		<b>159</b> Ray Turner 39 Luke adams 26 Lachlan Hopcraft 3-30 Mohammad Ilyas Nadeem 2-11	
6	12-Nov-23	Youlden Parkville	def by	Reds	McAlister Oval
		<b>114</b> Alexander Cooper 34* Robert Johnson 2-13 Tyler Rogerson 2- 13 Gauresh Bagayatkar 2-17		<b>8/151cc</b> rob read 76* Mark Ryan 3-22 Ewan Campbell 2-34	
7	19-Nov-23	Flemington Colts	def	Youlden Parkville	Turf
		<b>8/99</b> Buddy Isbister 45 Mark Ryan 4-22 Ashish Thakur 2-26		<b>98</b> William Stanley 3-15 Thinley Pelvar Namgyel 2-14 Blake Mason 2-34	
8	26-Nov-23	Melbourne City	drew	Youlden Parkville	Western Oval
9	3-Dec-23	Youlden Parkville	drew	Flemington	McAlister Oval
10	10-Dec-23	Youlden Parkville	def	Flemington Colts	McAlister Oval
		3/136cc Oliver Fortescue 46*		<b>5/115</b> Peter Higgs 33 Aaron Carver 32 Campbell Byars 28 Armaan Sen 2-16	

## EIGHTH ELEVEN - WON 5 LOST 11 DRAW 4 (Cont.)

Round	Dates	Home Team	V	Away Team	Venue
11	17-Dec-23	Parkville District	def by	Youlden Parkville	Brens Oval
		<b>223</b> Brendan O'Sullivan 46 Anil Kumar Malleshappa 40* Kashi Kishore 35 Prithviraj Srinivasa 25 John Lovelock 25 Mark Ryan 3-25 Mohammad Ilyas Nadeem 2-44		<b>8/224</b> Steve Valenti 90* Brendan O'Sullivan 2-38	
12	7-Jan-24	Youlden Parkville	drew	TTS	McAlister Oval
13	14-Jan-24	Youlden Parkville	def by	Brunswick	McAlister Oval
		<b>130</b> Armaan Sen 39 Mark Ryan 27 Ben Pickering 3-15 Romi Rahman 3-17 Yogesh Sarang 2-21		<b>149</b> SHAIK HEMAD FAISAL 39* Ashish Thakur 2-16 Mark Ryan 2-19 Alexander Cooper 2-28 Jay Ryan 2-29	
14	21-Jan-24	Youlden Parkville	def by	Melbourne City	McAlister Oval
		<b>93</b> Ravindra Keshavamurthy 5-6 Rahul Gour 3-29		4/94 Sunny Teotia 43 Mark Ryan 2-40	
15	28-Jan-24	Reds	def by	Youlden Parkville	Walker East
		<b>103</b> Samuel Wilson 4-19 Syed Shabber Abbas Rizvi 2-11 Mohammad Ilyas Nadeem 2-19		<b>7/111</b> Oliver Fortescue 51* Anuj Sharma 27 Rajesh Naik 3-36 Dave Rogerson 2-13	
16	4-Feb-24	Brunswick	def	Youlden Parkville	McDonald Reserve (Coburg)
		<b>5/240cc</b> Aakash Chaudhary 97 Romi Rahman 50* Michael McCarthy 34 Mohammad Ilyas Nadeem 2-18		<b>9/168</b> Mark Ryan 38* Anuj Sharma 32 Saamin Iqbal 4-29 Max Varley 2-16	
17	11-Feb-24	Parkville District	def	Youlden Parkville	Brens Oval
		<b>214</b> Vignesh Kumar Kandasamy 95 Brendan O'Sullivan 25 Mark Ryan 2-20 Samuel Wilson 2-31 Anuj Sharma 2-45		<b>95</b> Brendan O'Sullivan 3-16 Sachin Asokan 3-8 Ritesh Kumar 2-18	
18	18-Feb-24	TTS	def by	Youlden Parkville	E.O. McCutcheon Oval
		88 Mohammad Ilyas Nadeem 3-12 Ayush Tyagi 3-21 Mark Ryan 2-22		<b>150</b> Jonathan Graham 50 Nick Quon 3-21 KUNAL CHAPHE 2-19 Alexander Marsili 2-20	
19	25-Feb-24	Youlden Parkville	def by	Reds	McAlister Oval
		<b>91</b> Mohammad Ilyas Nadeem 29 Umar Khteeb 3-12 James Campbell 3-23 Robert Johnson 2-20		<b>8/209cc</b> Anthony Sequeira 65 Dave Rogerson 56 Syed Shabber Abbas Rizvi 4-20	
20	3-Mar-24	Youlden Parkville	def by	Flemington Colts	McAlister Oval
		<b>100</b> Jack Plumb 2-0 Logan Harrison 2-13 Karthikeya Mothukuri 2-26 William Stanley 2-30		<b>6/290cc</b> Peter Higgs 86 Yash Raj . 67* Jack Plumb 29 Buddy Isbister 25*	

### WOMENS FIRST TEAM - WON 8 LOST 4 DRAW 2 BYES 2

Round	Dates	Home Team	V	Away Team	Venue
1	15-Oct-23	MPSM	def	Youlden Parkville	Oval #2 North
		<b>3/124</b> Zoe Manning 27		3/119 Nat Egan 2-24	
2	22-Oct-23	Youlden Parkville	def by	Pascoe Vale Hadfield Panthers	Ransford Oval
		<b>6/135</b> Amira Mekawy 2-22 Natasha Campbell 2-28		3/178 Amira Mekawy 69* Regina Helly 30* Natasha Campbell 29*	
3	29-Oct-23	Sydenham Hillside	def by	Youlden Parkville	Hillside Recreation Reserve
		5/109 Caitlin Maher-Gale 2-23		<b>6/183</b> Ciara Boyle 45* Georgia Freer 40 Zoe Sharman 32* Aphra Hughes-Fortescue 30 Arabella Wilson 2-26 Ryni Fernando 2-34	
4	5-Nov-23	Youlden Parkville	def	Brunswick	Ransford Oval
		<b>8/139</b> Marion Stonehouse 92 Isabella Edwards 2-11 Emily White 2-22		<b>7/69</b> Rosie Rogers 33* Marion Stonehouse 2-6 Aphra Hughes-Fortescue 2-7	

## WOMENS FIRST TEAM - WON 8 LOST 4 DRAW 2 BYES 2 (Cont.)

Round	Dates	Home Team	V	Away Team	Venue
5	12-Nov-23	Melbourne Deaf	def	Youlden Parkville	North Oval
		<b>5/140</b> Ashleigh Bransden 43* Ricci Taylor 27* Twinkle Raut 2-13		<b>5/134</b> Louisa Read 34* Rachel Grinham 27 Prudence Connell 2-10	
6	19-Nov-23	Youlden Parkville	def	MPSM	Ransford Oval
		4/101 Zoe Manning 2-22 Nat Egan 2-3		<b>7/100</b> Twinkle Raut 2-20	
7	26-Nov-23	Pascoe Vale Hadfield Panthers	drew	Youlden Parkville	James Martin Reserve
8	3-Dec-23	Gellibrand	drew	Youlden Parkville	Oval #4
9	10-Dec-23	Melbourne Deaf	def by	Youlden Parkville	North Oval
		5/107		2/143 Marion Stonehouse 52*	
10	17-Dec-23	Youlden Parkville		Вуе	
11	4-Feb-24	MPSM	def by	Youlden Parkville	Oval #2 North
		<b>4/122</b> Nat Egan 37*		<b>6/139</b> Marion Stonehouse 28 Louisa Read 27* Bridgit Albers 3-21 Sophie Hamilton 3-27	
12	11-Feb-24	Youlden Parkville	def	Pascoe Vale Hadfield Panthers	Ransford Oval
		6 / 132 Yvette Taylor 3-20 Rhiana McElligott 2-26		7 / 30 Louisa Read 3-6 Sanjana SV 2-12	
13	18-Feb-24	Gellibrand	def by	Youlden Parkville	Oval #1
		<b>6/120</b> Katherine Belcher 27* Daniella Viney 25 Marion Stonehouse 2-20 Twinkle Raut 2-22		<b>8/135</b> Marion Stonehouse 85 Daniella Viney 3-26	
14	25-Feb-24	Youlden Parkville	def	Melbourne Deaf	Ransford Oval
		2/101 Marion Stonehouse 25		<b>6/100</b> Ricci Taylor 26	
15	3-Mar-24	Youlden Parkville		Вуе	
SF	10-Mar-24	Youlden Parkville	def by	MPSM	Ransford Oval
		<b>4/128</b> Marion Stonehouse 26 Nat Egan 2-24		4/132	

## WOMENS SECOND TEAM - WON 4 LOST 8 DRAW 2 BYE 1

Round	Dates	Home Team	V	Away Team	Venue
1	15-Oct-23	Youlden Parkville	def by	Preston Druids	Ransford Oval
		3/116 Georgina Connelly 39		4/145	
2	22-Oct-23	MPSM	def by	Youlden Parkville	Oval #2 North
		<b>5/158</b> Johanna Guiney 2-17		1/160 Georgina Connelly 51*	
3	29-Oct-23	Barkly St / Druids	def by	Youlden Parkville	Robert Barrett Reserve
		<b>4/129</b> Heidi Duncan 32* Alana Watson 2-23		3/152 Georgina Connelly 41* Amelia Metherall 25*	
4	5-Nov-23	Moonee Valley	def	Youlden Parkville	Ormond Park - Oval #2 East
		2/154		5/145 Georgina Connelly 47* Fill-in 2-11	
5	12-Nov-23	Keilor Park	def	Youlden Parkville	Oval 3
		<b>3/184</b> Stacie Simon 41* Shannon Gittings 25		<b>2/173</b> Georgina Connelly 72* Ciara Boyle 32* Cathy Manning 2-32	
6	19-Nov-23	Barkly St / Druids	def by	Youlden Parkville	Robert Barrett Reserve
		6/129 Sophie Cowall 42* Lowenna Curnow 31* Georgina Connelly 2-9		3/147 Georgina Connelly 39	

## WOMENS SECOND TEAM - WON 4 LOST 8 DRAW 2 BYE 1 (Cont.)

Round	Dates	Home Team	V	Away Team	Venue
7	26-Nov-23	Youlden Parkville	drew	Preston Druid	Ransford Oval
8	3-Dec-23	Moonee Valley	drew	Youlden Parkville	Ormond Park - Oval #2 East
9	10-Dec-23	Youlden Parkville	def by	Brunswick	Ransford Oval
		<b>5/96</b> Zoe Sharman 28* Allegra Kline 3-11		<b>2/113</b> Allegra Kline 25*	
10	17-Dec-23	Sydenham Hillside	def	Youlden Parkville	Hillside Recreation Reserve
		<b>4/131</b> Arabella Wilson 32* Emma Cornwill 25		<b>8/122</b> Arabella Wilson 2-24 Ryni Fernando 2-31	
11	4-Feb-24	Youlden Parkville	def by	Keilor Park	Ransford Oval
		<b>8/98</b> Georgina Connelly 33 Caitlyn Simon 3-12 Stacie Simon 2-13		4/107 Caitlyn Simon 26* Sanjana SV 2-5	
12	11-Feb-24	Youlden Parkville		Вуе	
13	18-Feb-24	Youlden Parkville	def by	Preston Druids	Ransford Oval
		<b>6/131</b> Georgina Connelly 37 Siena Dowsing 3-24		<b>6/135</b> Kate Norgate 50 Nikola Sharp 40* Ada Collins 2-33	
14	25-Feb-24	Barkly St / Druids	def by	Youlden Parkville	Robert Barrett Reserve
		Lost By Forfeit			
15	3-Mar-24	Youlden Parkville	def by	Moonee Valley	Ransford Oval
		<b>6/135</b> Georgina Connelly 36* Jane Greenshields 3-20		<b>5/141</b> Sandra Verschoor 77* Grayceson Bishop 2-10	

## **WOMENS THIRD TEAM** - WON 5 LOST 7 DRAW 2

Round	Dates	Home Team	V	Away Team	Venue
2	22-Oct-23	Youlden Parkville	def	Darebin Falcons	Ransford Oval
				Lost By Forfeit	
3	29-Oct-23	Parkville District/West Coburg St Andrews	def	Youlden Parkville	Brens Oval
		2/129 Genevieve Chapman 35* Rachel McDonald 41*		<b>4/127</b> Emma Kingdon 40* Dayle Jones 25	
4	5-Nov-23	Youlden Parkville	def	Parkville District/West Coburg St Andrews	Ransford Oval
				Lost By Forfeit	
5	12-Nov-23	Burnside Springs United	def	Youlden Parkville	Oval 1
		<b>6/175</b> Harmony Smith 47* Kelly Baillie 43 Michele Lewis 2-34		2/143 Nicole Porter 26*	
6	19-Nov-23	Youlden Parkville	def	Aberfeldie St Johns	Ransford Oval
		<b>6/112</b> Jessica Boyd 51* Jo Eaves 2-10 Lauren Gourlay 2-11		<b>5/73</b> Sanjana SV 3-7	
7	26-Nov-23	Thomastown	drew	Youlden Parkville	Oval 1-East
8	3-Dec-23	Youlden Parkville	drew	Strathmore	Ransford Oval
9	10-Dec-23	Pascoe Vale Hadfield Panthers	def	Youlden Parkville	James Martin Reserve
		<b>6/148</b> Michelle Latchman 38* Tara Ryan 30 Lily Saunders 27* Michele Lewis 3-15 Mandy Coulson 2-31		4/83	
10	17-Dec-23	Flemington Colts	def	Youlden Parkville	JJ Holland Reserve
		<b>6/144</b> Grace Hornsby 49* Nicole Porter 2-12		Lost By Forfeit Ciara Boyle 30 Nicole Porter 28*	Ransford Oval

# WOMENS THIRD TEAM - WON 5 LOST 7 DRAW 2 (Cont.)

Round	Dates	Home Team	V	Away Team	Venue
11	4-Feb-24	Parkville District/West Coburg St Andrews	def by	Youlden Parkville	Brens Oval
		Lost By Forfeit			
12	11-Feb-24	Youlden Parkville	def by	Burnside Springs United	Ransford Oval
		2/119 Harmony Smith 2-13		4/131 Harmony Smith 35* Christy Akers 30*	
13	18-Feb-24	Aberfeldie St Johns	def	Youlden Parkville	Oval #4
		<b>6/121</b> Laura Newton 58* Emma Kingdon 2-30		<b>4/110</b> Emma Kingdon 38	
14	25-Feb-24	Youlden Parkville	def	Thomastown	Ransford Oval
		<b>5/147</b> Emma Kingdon 55* Brooke Dimech 2-11		<b>4/146</b> Emily Dimech 29 Sophie Heden 26 Ada Collins 2-24	
15	3-Mar-24	Strathmore	def	Youlden Parkville	Debneys Park
		1/105		2/88	

## **Milestones**

### Michael Stringer – 350 Games

Michael 'Freddy' Stringer joined YPCC for the 1995-96 season. In the 29 seasons since joining the Club, Freddy has not once played less than 9 games in a season, which shows both a great commitment and durability when you consider by far the majority of those games are two day games. Freddy was part of the YPCC Committee for 7 seasons and was the organiser of the 6-a-side day for the majority of that period.

Freddy has been a Premiership player on four occasions, being part of the back to back 2<sup>nd</sup> X1 Premierships in 2001-02 and 2002-03, and the back to back 3<sup>rd</sup> X1 Premierships of 2021-22 and 2022-23. He won 5 consecutive Bowling Trophies in the 2nd XI from the 2005-06 season after previously winning bowling awards in the 3rds and 4ths. In the 2013-14 season he "completed the set" when he won the 1<sup>st</sup> X1 bowling



award (also won in 2018-19), becoming the only player to have won the bowling award in each of YPCC's X1's that existed at the time. The 2015-16 season saw Freddy collect the MCA A Grade bowling award to add to his bowling achievements. When the club introduced a 5<sup>th</sup> X1 the bowling award was named in Freddy's honour.

Freddy has captained both the Seconds and Thirds. He has scored 2950 runs including 4 x 50s. His highest score of 62 was scored in the Seconds during a 10th wicket partnership of 107 (with Shaun Vance). This partnership is the highest 10th wicket partnership in the Club's history for any Eleven. He has taken the MOST wickets for YPCC with 597 wickets include 14 x 5 wicket hauls, with a best bowling effort of 7/57 vs Parkville Districts in the 2<sup>nd</sup> X1 in 2016-17. He has also taken the most wickets in the 2<sup>nd</sup> X1 since records were recorded with 256. Freddy's fielding can be an under-rated part of his game. He has taken 114 catches and completed 35 run outs. His three runouts (two direct hits) in the 01-02 Semi Final kept us in the game long enough to outlast Hoppers Crossing for a crucial win on the way to a premiership and are part of YPCC folklore. Season 2006-07 was his finest individual season. He took 49 wickets winning the 2nd XI Bowling Award, the Ryder Award (Seconds), the Club Champion as well as the coveted Rackstraw Medal. He won a second 2<sup>nd</sup> X1 Ryder award in 2008-09, a 3<sup>rd</sup> X1 Ryder award in 2021-22 (premiership season), a coaches award, and has been the seasons leading wicket taker on three separate occasions. To top it all off he took out the prestigious duck award in 2001-02 and has been a threat in that award in a number of other seasons!

Freddy's long and successful involvement in the Club saw him being awarded Life Membership in 2012.

This season he played his 350th match. He becomes just the second player in the history of YPCC to do this and currently sits 2<sup>nd</sup> on the all time games played list. This is a fantastic achievement by one of the most well liked and respected players at YP. Lets hope Freddy can continue to build on this record for years to come.

Matches	Runs	Average	High Score	Wickets	Average	Best Bowling	Catches	Runouts
352	2950	12.72	74*	597	18.05	7-57	114	35

### John Pearce – 300 Games

Johnny Pearce joined YPCC at the beginning of the 1994-95 season, after being coerced to come down by David Baker and Steve Moloney. In the years since, YPCC links have formed well into his family life. His father, Graeme, was a Committee member at YPCC; and he has coached teams his sons Hamish and Archie have played in the Powerful Owls Junior program. The 29-year association only broken by a two year stint when he relocated to Perth, in the mid-2000s.

Johnny himself has also had a stint on the Club Committee and has also captained the Second XI for a couple of seasons in the early 2000s. He has won the Third X1 Ryder and batting awards twice (2014-15 and 2015-16) and has picked up the Third X1 bowling award once in 2016-17). In the 4ths he won the Ryder award in 2019-20 and the batting award in 2020-21 and 2021-22, and this season picked up both the



batting and Ryder awards for the 5<sup>th</sup> X1. In 2014-15 JP was voted by the MCA umpires as the player of the season in C Grade. JP's finest season was in 2001-02 where he won the Ryder and bowling awards for the Second X1, was a member of the Second X1 Premiership team and also won the Club Champion. The next season he became a dual Premiership player being part of YPCCs sole 1st XI flag. For his service and achievements at YP John has been awarded Life Membership.

He came to the Club as a fast-medium bowler who could bat a bit, but re-invented himself as a top order bat after being used as a night-watchman late in his first season and scoring a classy 65 to nearly get us home against Doutta Stars.

He has been involved in 11 century partnerships, including one of 103 unbeaten this season with his son Archie. He holds five partnership records for the club which are the 2nd wicket in the First Eleven (151 with Stu Womersley vs Highett in 1997-98), the 6th wicket partnership in the Seconds (92 with Keiran Rodgers vs Sth Caulfield in 2003-04), the 4th wicket partnership in the Fourths (178 with Rob Clancy vs Red in 2008-09), the 10<sup>th</sup> wicket partnership in the Fourths (56 with Mohan Ragavan vs Parkville District in 2020-21), and the 3<sup>rd</sup> wicket partnership in the Eighths (153 with Gus Newing vs Youlden Parkville Navy in 2022-23) in an innings where he made his second highest score for YP with 99!

He has scored the most runs for the club since the start of the 1984-45 season with 5526 runs for YPCC at 19.60 with a highest score of 117 against Murrumbeena in 1999-00 and has 27 more fifties to go with that hundred. Although not gracing the bowling crease much in the last couple of years he has also taken 216 wickets at 15.67 with two five wicket hauls with a best bowling of 6/32, destroying a hapless Glenroy back in 2001-02.

One of his finest knocks may not stand out in many stats sheets. In a one dayer in January of 1997, Murrumbeena posted a very challenging 1/233 against the First Eleven from their allocated 45 overs. The top order (including current President Paul Sinclair) did a great job getting us there-abouts, but a late spout of run outs saw JP on strike to face his first ball with four needed from the last two balls. Johnny nonchalantly stroked the next ball for four to give us the win. Then he hit the next to the boundary to rub salt into a broken opposition.

Congratulation to JP on achieving 300 matches for YPCC. We hope his contribution (and the Pearce family connection) continues well into the future.

Matches	Runs	Average	High Score	Wickets	Average	Best Bowling	Catches	Runouts
311	5526	19.60	117	216	15.67	6-32	90	29

#### Nick Demelis – 200 Games

After playing his junior cricket at Edinburgh CC, "Junior" joined YPCC at the start of the 2007-08 season on the recommendation of his Brunswick Secondary College teacher Freddy Stringer. In his seventeenth season after joining the Club he joins the list of players to have played 200 games for YPCC.

Nick has made 3676 runs at 19.45 with 2 centuries, 10 fifties and a top score of 126, which came against Bentleigh in the seconds in 2015-16. In that same game his 5<sup>th</sup> wicket partnership of 168 with Andy Skate is a record for the second X1 for YPCC! He has won the 2<sup>nd</sup> X1 batting award in 2012-13 and in 2015-16.



A more than useful slow to slow medium bowler. Nick has claimed 224 wickets at 23.59 with three 5 wicket hauls with a best performance of 6-16 against Sacred Heart in the  $1^{st}$  X1 in the 2020-21 season. He won the  $2^{nd}$  X1 bowling in both the 2017-18 and 2018-19 seasons.

Nick was voted the best player in the 2<sup>nd</sup> X1 by his teammates in 2009-10, 2017-18 and 2018-19. In the 2018-19 season Nick claimed his first Club Champion Award. In the 2015-16 season the MCA umpires voted him joint player of the season for A Reserve, an honour he shared with Andy Skate.

Officially Nick captained of the 2<sup>nd</sup> X1 for six seasons. Unofficially he has led the 2<sup>nd</sup> X1 for at least a couple more seasons when the originally appointed captain was unavailable for large parts of those seasons due to injury or selection in the 1<sup>st</sup> X1. In those six seasons he captained the 2<sup>nd</sup> X1 to the Grand Final on four occasions, finishing runners up in the first three before becoming a premiership captain in 2018-19 season. His second best figures of 6-42 were achieved in a man of the match performance in that 2<sup>nd</sup> X1 grand final victory against the Indigos. His consistent performances and excellent leadership saw him take over as captain of the 1<sup>st</sup> X1 in for the 2021-22 season, a roll he has continued to this day. He lead the 1<sup>st</sup> X1 to their first finals win since the 2015-16 season this season

Congratulations Nick on racking up 200 games. May there be many more games to come.

Matches	Runs	Average	High Score	Wickets	Average	Best Bowling	Catches	Runouts
210	3676	19.45	126	224	23.59	6-16	87	19

### **Matthew Perkins – 200 Games**

After watching his son Jack have a ball in the In2Cricket and Super 8 Junior programs Matt Perkins (he of the YPCC blazer) decided he would take up the game for the first time, at the age of 41, part way through the 2009-10 season. Fourteen seasons later Matt joins the list of players who have represented the Club in 200 or more games!

For someone who had not played the game before at a competitive level, Matt's achievements at the Club are remarkable. He has 2881 runs at 17.78 with nine fifties and a single century (101\*) that he made in his first game this season against Williamstown Colts in the 7<sup>th</sup> X1. He also has 87 wickets at 17.61 with a best bowling effort of 5-33. In 2013-14 he won both the 4th X1 batting trophy and the Ryder award for the best player in that team. He also



won the 4<sup>th</sup> X1 batting in 2016-17 and the 6<sup>th</sup> X1 batting in 2021-22. He holds four partnership records being; the highest 5<sup>th</sup> wicket partnership for the 4<sup>th</sup> X1 with Paul Sinclair of 149 in 2012-13; the highest 1<sup>st</sup> wicket partnership for the 6<sup>th</sup> X1 with Rod and Will Aldridge of 117\* against Flemington in 2021-22; the highest 2<sup>nd</sup> wicket partnership for the 6<sup>th</sup> X1 with Vince Murphy of 103 against Parkville District in 2021-22; and the highest 7<sup>th</sup> wicket partnership in the 7<sup>th</sup> Eleven (56 with Daniel Jumpertz vs Williamstown Colts this season).

Matt is a two time premiership player. In his first premiership he was part of the two largest partnerships for the game. His partnership of 55 for the seventh wicket with Adam Tucker in the second innings dragged the

3rd X1 from effectively 6-12 overnight to a score that could later be defended. In 2015-16 Matt took over as captain of the 4th X1 and led them to their first flag.

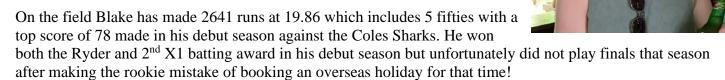
Off the field Matt has put in a power of work as part of the committee, holding down the rolls of Junior Cricket Development Co-ordinator, Social Secretary and Vice President during his time at the Club. His work (along with his fantastic partner Tracey) on the social events has been key to keeping the social side of the club ticking along. His off field work saw Matt awarded the Tom Harrington Memorial Trophy as Best Clubperson both 2011-12 and 2012-13 and he was awarded a Life Membership in 2021-22.

Congratulations Matt of achieving the 200 game milestone. May there be many more to come.

Bowling	<b>Overs</b> 412.3	<b>Maidens</b> 57	<b>Runs</b> 1532	Wickets 87	<b>5WI</b> 1	<b>BBI</b> 5/33	<b>AVE</b> 17.61	<b>SR</b> 28.45
Fielding	Catches 56	Catches (WK) 35	Stumpings 13	Runnots UnAss 5	Runout			
Batting	Matches 204	<b>NOs*</b> 27	<b>100s</b> 1	<b>50s</b> 9	Ducks 26	<b>HS</b> 101*	<b>Runs</b> 2881	<b>AVE</b> 17.78

#### Blake Proud – 150 Games

Blake arrived at YP in the preseason of the 2014-15 season after moving to Melbourne from Brisbane for the weather. He made his debut in the second X1's first game in the MCA batting in the middle to lower order, before becoming an opening batsmen after a few games. One of the best keepers the club, and likely the MCA, has seen, it wasn't until his second season where he took up the gloves whilst filling in the for the 3rds and then the for a late Jai Kiran in the 2nds. From there has contributed greatly to the success of a number of bowlers through keeping batsmen anchored in their crease for fear of being stumped by Blake's quick hands.



Both with and without the gloves Blake has been involved in 240 fielding dismissals which ranks him 3<sup>rd</sup> for YP since those stats have been recorded. Much to 250 game club legend Jack Rackstraw's (who as a keeper did not bowl a single over for YP) disgust, Blake has taken 8 wickets for the club at 10.50, remarkably taking a wicket in each of the first four times he "graced" the crease to bowl a one or two over spell.

Blake was a committee member in the 2015-16 season, been an assistant coach for the men's teams for a couple of seasons and been a vice captain in the 1<sup>st</sup> X1 where he has captained games in the regular captains absence. The 2017-18 season was an outstanding one for Blake where he established himself in the 1<sup>st</sup> X1, made 378 runs across a number of grades, completed in 29 fielding dismissals and took a wicket, to earn the Club Champion Award for that season.

Congratulations Blake on playing 150 games. A cracking guy to play with and be associated with YP, may Blake's involvement at YP last for many more years!

Bowling	<b>Overs</b> 21.1	Maidens 3	<b>Runs</b> 84	Wickets 8	<b>5WI</b> 0	<b>BBI</b> 2-8	<b>AVE</b> 10.50	<b>SR</b> 15.88
Fielding	Catches 18	Catches (WK) 135	Stumpings 44	Runnots UnAss	Runouts Ass 40			
Batting	Matches 168	<b>NOs*</b> 33	<b>100s</b> 0	<b>50s</b> 5	Ducks 10	<b>HS</b> 78	<b>Runs</b> 2641	<b>AVE</b> 19.86

### Eamon Pizzey – 150 Games

"The Pizz" arrived at YP in 2012-13 to play in the under 12's in the third season the YP entered teams in the NWMCA junior competition. He played his first game in the seniors in 2015-16 in round 4 in the newly formed 5<sup>th</sup> X1 captained by his father David on Ryder oval against Parkville District, bowling a tidy 3 overs for 6 runs in a game where the team lost by 10 wickets! This season Eamon played his 150<sup>th</sup> game for the club, the first player who started in the junior program to do so!

Primarily a bowler who is not afraid to suggest he should bat higher, Eamon has compiled 509 runs with a top score of 24, which was achieved in the 2020-21 season against Flemington Colts when he combined with the rest of the tail to push the score from 6-66 when he strode to the crease to the total of



155. That score ended up being 8 runs to the good in a game umpire Erik "The Viking" Tolhurst said the side had no right to win! He and his father own the 5<sup>th</sup> X1 partnership record for the 5<sup>th</sup> wicket of 147 unbeaten against Powerhouse from the 2016-17 season. As can probably be surmised by his batting average things don't always go to plan with the bat with Eamon having been stumped with a few overs of a days play left when being sent in as a night watchman, and on another occasion gifting an outright win to Moonee Valley in a one day game in the last over when he was caught at mid-off trying to hit a boundary with no chance of a win!

With the ball Eamon has taken 141 wickets at 20.33 with a four of 5 wicket hauls. His best bowling effort of 5-17 was achieved in the 4<sup>th</sup> X1 against Melbourne City in the 2017-18 season when, after being dismissed for 73, Eamon helped the team secure a remarkable tie, with Eamon taking early wickets before being bought back at the end of the game to take the final two wickets! That same year Eamon took out the 4<sup>th</sup> X1 bowling award as well as the Ryder award for same team, which was his first season out of the juniors. In the 2022-23 season he won the 5<sup>th</sup> X1 bowling award and this season picked up the 3<sup>rd</sup> X1 bowling award making hime one of a select group of players to have won bowling awards in three different grades. Eamon also has the unique achievement of having dismissed his own father in an official match when playing for the YP McAlister team against the YP Ryder team in the MCA D Sunday grade when the two sides played against each other for the first time!

Congratulations Eamon on playing your 150<sup>th</sup> senior game. I am sure there will be many more to come.

Matches	Runs	Average	High Score	Wickets	Average	<b>Best Bowling</b>	Catches	Runouts
152	509	7.6	24	141	20.33	5-17	20	12

### **Tarun Talwar – 100 Games**

After encouragement from then workmate Elliott Miller, Tarun arrived at YP midway through the 2017-18 season and debuted in the Silva lead 6<sup>th</sup> X1 in D Sunday against Carnegie on Ryder in round 7. It wasn't a great start with a duck in his first hit and not getting a bowl but his output steadily improved to average 14.60 with the bat and 6 with the ball for the season! In round 5, after hoping straight off a plane from a work trip to India, Tarun played his 100<sup>th</sup> game for YP!

A hard-hitting middle order allrounder, Tarun has made 1734 runs at an average of 16.06. He has made 7 half centuries with a top score of 57 made in the 2019-20 season in a YP Derby in D Sunday when playing for the Silva captained 6<sup>th</sup> X1 YP McAlister team against the Peter Holt captained YP



Ryder team. He won the 2020-21  $5^{th}$  X1 batting award and has two hundred run partnerships, being made in successive weeks, in the  $6^{th}$  X1.

With the ball Tarun has taken 90 wickets at the more than handy average of 15.26. He has two five wicket hauls with a best bowling effort of 5-17 against Malvern in the 5<sup>th</sup> X1 in the 2021-22 season. He also top scored in that game to guide the team to a 2 wicket win in a low scoring contest. He has won two bowling

awards. The first was in the 2018-19 season where he won it in the  $6^{th}$  X1 and the second was in the  $4^{th}$  X1 this season.

At the start of the 2020-21 season Tarun was appointed captain of the 5<sup>th</sup> X1 in C Sunday. The team had a lot of current or former junior players in it that had school sport commitments on Saturdays. The team were very competitive in their first season just missing the finals and in his second season in charge he skippered the team to the Premiership whilst also taking out the Ryder award for the team's best player for the season. He has continued to captain the team, that was promoted to B Sunday and "upgraded" to the 4<sup>th</sup> X1, taking them to the finals again this season

Congratulations Tarun on racking up 100 games. Hopefully there are many more games to come.

Matches	Runs	Average	High Score	Wickets	Average	<b>Best Bowling</b>	Catches	Runouts
123	1734	16.06	57	90	15.26	5-17	27	10

### Sanjeev Sinha – 100 Games

After watching his son Harsh getting involved in the juniors at YP a couple of seasons earlier, Sanjeev decided to see how he would go on the field. He first played in the 2016-17 Vets game against South Yarra and obviously went OK and as such made his official debut the next season in the Silva lead 6<sup>th</sup> X1 in D Sunday against Carnegie on Ryder in round 2. As with Tarun it wasn't a great start with a duck in his first hit and not getting a bowl. However, that debut game was the only game for the season that he didn't get a bowl, an indeed is the only game that he has played for YP that he did not bowl in that wasn't abandoned before YP could bowl! In round 4 this season Sanjeev played his  $100^{th}$  game for YP!



In the 117 games that Sanjeev has played since his debut he has taken 146 wickets at the very respectable average of 16.25. He has one 5 wicket haul (5-36) which was taken this season against eventual premiers South Yarra in the 5<sup>th</sup> X1. Despite consistently taking wickets at a good average in every season he has played, it was only this season that he finally picked up a bowling award when he won the 5<sup>th</sup> X1 award. He was a single wicket away from becoming the first bowler to win the award in two grades in the same year, finishing one short of the number required to qualify in the 3<sup>rd</sup> X1, possibly missing the chance due to only bowling two overs in his las game in the team due to the side getting bowled out for very little in the first innings and the captain giving eight bowlers 2 overs each!

Whilst often batting in the lower order, or being given the task as the non-batter in e team of 12, Sanjeev is no mug with the bat. He has made 531 runs at an average of 8.70 with one fifty. That fifty was an extraordinary 83 featuring 7 fours and 2 sixes batting at number 8 against Flemington in the 6<sup>th</sup> X1 last season. He took the team from 6-31 to a more than competitive 187 when he was last out. Flemington were then bowled out for 103 with Sanjeev bowling 6 overs for just the 4 runs! He and Matthew Harris hold the 10<sup>th</sup> wicket partnership record for the 6<sup>th</sup> X1 or 45 set against Melbourne City in the 2022-23 season.

Off the field Sanjeev has always been more than willing to contribute. He and his family have been regular contributors to the annual Curry Night, and he has taken an active role in the junior program where he has often, if not always, been the team manager for the team that his son Harsh plays in, a position that is often very hard to fill.

Congratulations Sanjeev on reaching 100 games. Hopefully this is just the start of your association with YP.

Matches	Runs	Average	<b>High Score</b>	Wickets	Average	<b>Best Bowling</b>	Catches	Runouts
118	531	8.70	83	146	16.25	5-36	12	5

#### Ashwin Kumar – 100 Games

After moving to Carlton in 2016, Ashwin searched online for local cricket clubs and reached out to club president Paul Sinclair to find out more about YP. After having a coffee with Paul, Ashwin was surprisingly not deterred and officially joined YP for the 2016-17 season. Despite a couple of couple of stints away from the club when he was interstate or overseas Ashwin has been a constant at YP ever since. He loves the place so much that even though he has lived more than 60km away from Ryder for the last 2.5 seasons he has hardly missed a game and is a regular at training! This season Ashwin played his 100th game for YP.

Predominately medium pace bowler, Ashwin has taken 133 wickets at 20.66. He has one five wicket haul (5-57) which was taken in the last round this

season in the 4<sup>th</sup> X1, a game the team needed to, and did, win to get them into the finals. He won the 2<sup>nd</sup> X1 bowling award in the 2019-10 season. He is a two-time premiership player being a member of the 2012-22 and 2022-23 3<sup>rd</sup> X1 premiership teams where he arguably put in his best performances with the ball for the club. In the 2021-22 grand final took 3-12 off 9 overs to be stiff not to be the Man of the Match, and 1-11 off 8 overs (including what would have been a maiden in his last over, if not for a dubious no ball call for the keeper taking the ball in front of the stumps, when bowling to the set batsmen with Melbourne City needing just 3 to win) in the 2022-23 game when defending just 110.

Ashwin has been an active member of the club socially, attending most social events and helping out with the annual Curry Night. He has captained the 3<sup>rd</sup> X1 to a win in the absence of the regular captain and for a number of years was umpiring in the MCA on the days that he was not playing, enabling the MCA to be one of the only competitions in Melbourne that provides umpires in every game.

Congratulations Ashwin on reaching the 100 milestone. May there be many more games to come.

Matches	Runs	Average	High Score	Wickets	Average	Best Bowling	Catches	Runouts
115	206	7.63	18	133	20.66	5-57	39	8

#### **Tabark Kabier – 100 Games**

After some initial confusion as to whether he (and Irfan Azam) wanted to play with Parkville District or YP, having trained and registered with both clubs, Tabark joined Youlden Parkville at the start of the 2014-15 season, our first season being fully in the MCA. After a season or two away from the club to first have a crack a sub district cricket and then at Premier cricket, Tabark returned to YP this season and during it played his 100<sup>th</sup> game for the club.

One of the hardest hitting batsmen the club has had it is a genuine nightmare bowling to him in the nets with "tracer bullets" regularly coming back in the direction of the bowler. Having only played tape ball cricket in Pakistan before arriving at YP it was a shot a ball in his first season or two, with the concept of leaving the ball and keeping the good ones out that are on the



stumps a foreign concept. Despite this Tabark still started in the 2nds and made a 20 in his first game and 67 in his second. 257 runs at almost 20 in his first season gave a fair indication as to the talent with the bat the Tabark has.

Over the seasons Tabark has improved his discipline when batting with the odd leave and defensive stroke appearing in his game. He has made 2327 runs at 22.38 eleven 50s and a top score of 87 made in the 1<sup>st</sup> X1 in the 2021-22 season against National. He won the 2<sup>nd</sup> X1 batting award in 2017-18 and the 1<sup>st</sup> X1 batting award in 2021-22. He topped the club for runs scored in each of the 2020-21 and 2021-22 seasons and in the 2020-21 season took home the Jack Rackstraw medal for the most valuable played across all MCA teams as voted by his team mates. Finally in the 2021-22 season he was awarded the best representative player by the MCA following a typically brutal know of 60 odd in a representative game against Williamstown Churches CA!

Whilst more than willing to roll the arm over in the nets, Tabark has been a very infrequent bowler in matches bowling a grand total of 15 overs in his time at YP. He does however have a wicket, that of Imroz Pal (a player that has a highest score of 164 against YP in A Grade), bowling him for one in the last round of the 2021-22 season!

Congratulations Tabark on reaching 100 games. Hopefully this is just the start of a long and successful association with YP.

Matches	Runs	Average	High Score	Wickets	Average	<b>Best Bowling</b>	Catches	Runouts
108	2327	22.38	87	1	24	1-17	29	6

### **Vincent Murphy – 100 Games**

After a significant layoff from cricket, Vince joined YP from Parkville District towards the start of the 2016-17. He was enticed to play again by the prospect of playing some cricket with his son Jack who was playing under 16s at the time and was getting close to playing some senior cricket. He played his first game in round 5 in D Grade and didn't get a bat or a bowl as David Pizzey had a day out against Powerhouse on the now decommissioned Fawkner 2 making 165\* out of 4-240. From there though more opportunities presented themselves with Vince making 133 runs for the season at 14.78 with his top score of 47 coming in Jack's debut senior match against Carnegie. This season, under the captaincy of Jack, Vince played his 100<sup>th</sup> game for Youlden!



With the bat Vince has made 1987 runs at 19.11 with 11 fifties. His top score of 76 was made in his second season with the club (2017-18) against Parkville District. He has won both the  $5^{th}$  X1 and  $6^{th}$  X1 batting awards twice , 2017-18 and 2019-20 for the 5ths and 2020-21 and 2022-23 for the 6ths. He won the Ryder award for the  $5^{th}$  X1 in the 2017-18 season and the Ryder Award in the 2020-21 and 2022-23 season.

Vince has been involved in 4 century partnerships and currently holds 3 partnership records. Holds the  $3^{rd}$  wicket partnership record in the  $5^{th}$  of 112 with David Pizzey against Carnegie in 2017-17, the 2ns wicket partnership record for the  $6^{th}$  X1 of 103 with Matthew Perkins against Parkville District in 2021-22 and the  $8^{th}$  wicket partnership record for the  $6^{th}$  X1 of 93 with Mark Ryan against the Reds in 2020-21.

Whilst predominately a top order batsman, Vince does grace the bowling crease on occasions and has taken 18 wickets at useful 19.83. His best bowling figures of 3-7 taken in the 2022-23 season against Parkville District in the 6<sup>th</sup> X1 in D Grade.

Vince captained the 6<sup>th</sup> X1 in D Grade for two seasons taking the team to the finals on both occasions. He is a regular at club functions and is one of the few to be a regular helper with the covers when they need to be applied out on a Friday night. Despite having getting a bit of white line fever and having questionable tastes in football clubs, Vince is cracking bloke to play with and have a beer with after a game.

Congratulations Vince on racking up 100 games. Hopefully there are many more games to come.

Matches	Runs	Average	High Score	Wickets	Average	Best Bowling	Catches	Runouts
107	1987	19.11	76	18	19.83	3-7	37	5



### **SEASON SUMMARY 2023-24**

Season batting statistics

Team	Runs	Wkts	Runs/Wkt	Overs	Runrate	100s	<b>50</b> s	Ducks
A Grade	3478	125	27.82	716	4.86	2	11	16
A Reserve	2492	132	18.88	602.2	4.14	1	10	19
B North	2515	140	17.96	564.3	4.46	2	6	21
B Sunday	3045	138	22.07	609.1	5.00	3	9	20
C Grade	2712	138	19.65	658.2	4.18	0	9	24
C Sunday	2349	154	15.25	607.5	3.86	0	5	29
D Grade	2613	130	20.10	652.5	4.01	2	8	27
D Sunday	2113	139	15.20	549.1	3.85	0	5	20
Women's T20(Shield)	1589	60	26.48	224.4	7.07	0	3	9
Women's T20(1)	1475	50	29.50	213	6.92	0	2	12
Women's T20(3)	1051	30	35.03	179.5	4.78	0	2	2
Under 16 (1) Fri	2072	76	27.26	306.2	6.76	0	7	7
Under 16 (3) Fri	1441	61	23.62	242.4	5.94	0	4	13
Under 14 (1) Fri	1487	68	21.87	278.2	5.34	0	5	17
Under 14 (4) Fri	1204	82	14.68	269.5	4.46	0	0	24
EBKCA Shield 14 A	1728	88	19.64	338.3	5.10	0	2	15
Under 14 Girls	965	37	26.08	200	4.83	0	0	0
Under 12 Fri North 2	1008	93	10.84	292.5	3.44	0	0	38
Under 12 Fri North 4	1262	79	15.97	316	3.99	0	0	20
Under 12 Girls	1220	37	32.97	256	4.77	0	0	0
Total	37819	1857	20.37	8078.1	4.68	10	88	333

Season bowling statistics

Wkts	Runs	Runs/Wkt	Overs	Runrate	FiveW
159	3391	21.33	739.2	4.59	0
129	2927	22.69	627.3	4.66	4
125	3023	24.18	606.5	4.98	1
125	3390	27.12	650.3	5.21	3
134	2492	18.60	632.1	3.94	3
125	2840	22.72	527.4	5.38	0
114	2961	25.97	613.5	4.83	1
119	2631	22.11	542.3	4.85	0
62	1331	21.47	218.2	6.10	0
47	1526	32.47	212.5	7.17	0
40	1172	29.30	180	5.33	0
78	2018	25.87	334.1	6.04	1
50	1431	28.62	231	6.19	0
57	1589	27.88	288.1	5.51	0
50	1844	36.88	287.5	6.41	0
80	1637	20.46	332	4.93	0
24	1422	59.25	200	7.11	0
65	1739	26.75	315.2	5.51	0
46	1374	29.87	320	4.29	0
75	1255	16.73	256	4.90	0
1704	41993	24.64	8116	5.17	13

#### Season win/loss record

Team	Mat	W1	W2	Draw	T	L1	L2	%Win
A Grade	22	12	0	4	1	5	0	55%
A Reserve	20	4	0	4	0	12	0	20%
B North	20	6	0	4	0	10	0	30%
B Sunday	21	9	0	4	0	8	0	43%
C Grade	21	9	0	4	0	8	0	43%
C Sunday	20	3	0	4	0	13	0	15%
D Grade	20	4	0	4	0	12	0	20%
D Sunday	20	5	0	4	0	11	0	25%
Women's T20(Shield)	14	8	0	2	0	4	0	57%
Women's T20(1)	14	4	0	2	0	8	0	29%

#### Season win/loss record

Team	Mat	W1	W2	Draw	T	L1	L2	%Win
Women's T20(3)	14	5	0	2	0	7	0	36%
Under 16 (1) Fri	12	8	0	0	0	4	0	67%
Under 16 (3) Fri	11	5	0	0	0	6	0	45%
Under 14 (1) Fri	12	6	0	1	1	4	0	50%
Under 14 (4) Fri	11	2	0	0	0	2	0	18%
EBKCA Shield 14 A	12	8	0	1	0	3	0	67%
Under 14 Girls	13	2	0	3	0	8	0	15%
Under 12 Fri North 2	15	3	0	0	0	12	0	20%
Under 12 Fri North 4	15	7	0	0	0	8	0	47%
Under 12 Girls	15	9	0	2	0	4	0	60%
Total	322	119	0	45	2	149	0	37%



#### Proudly sponsored by:









